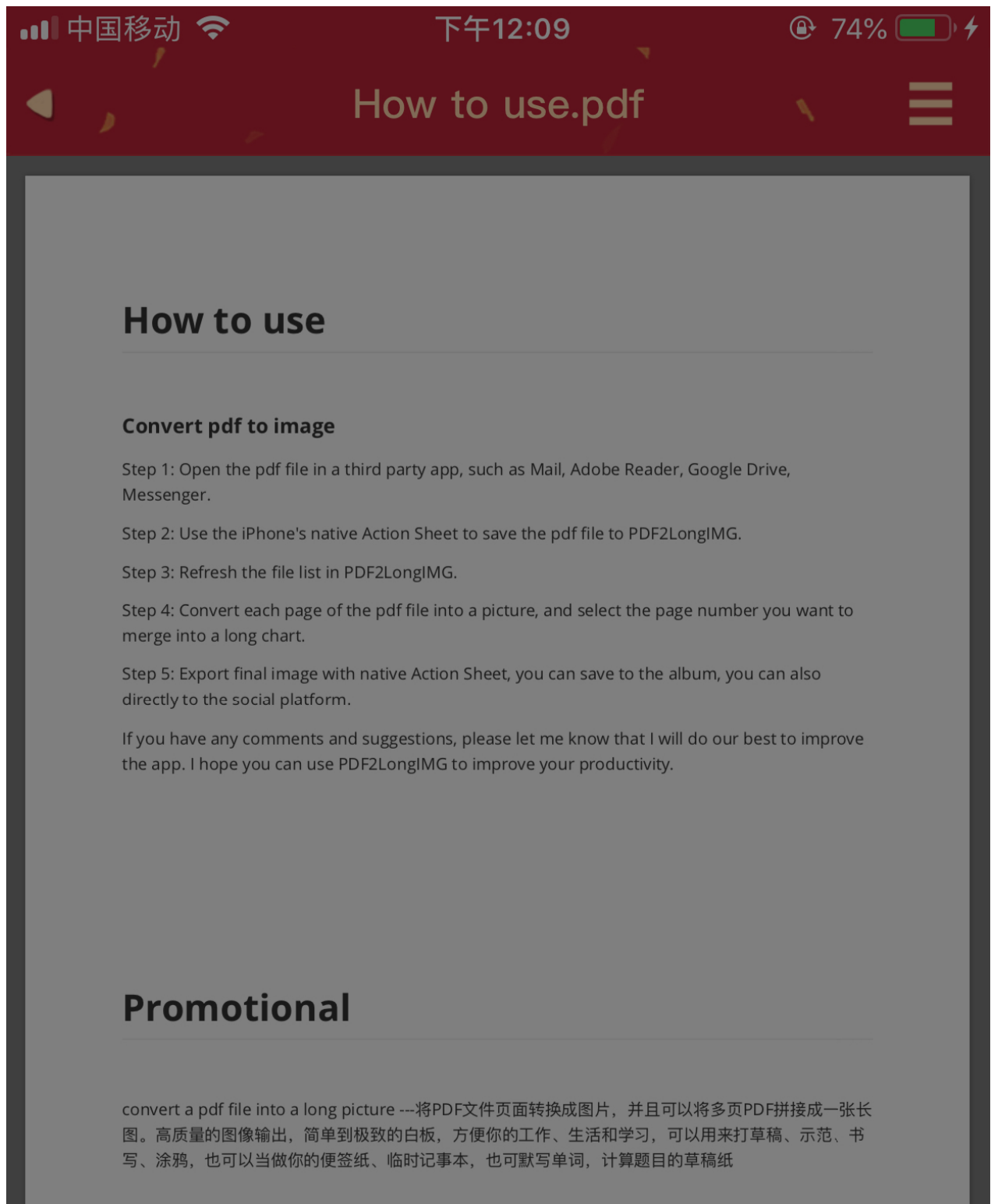


How to use

Convert pdf to image

Step 1: Open the pdf file in a third party app, such as Mail, Adobe Reader, Google Drive, Messenger.





取消

Step 2: Use the iPhone's native Action Sheet to save the pdf file to PDF2LongIMG.



Prom

convert a pdf file into a long picture ---将PDF文件页面转换成图片，并且可以将多页PDF拼接成一张长图。高质量的图像输出，简单到极致的白板，方便你的工作、生活和学习，可以用来打草稿、示范、书写、涂鸦，也可以当做你的便签纸、临时记事本，也可默写单词，计算题目的草稿纸

Description

【PDF拼长图】是一款将多页PDF按照自定义的顺序拼接成一张长图的app，同时还提供一个对99%的人有效的涂鸦功能，你和理想中的画面只差此app!

◆ 主要功能 ◆

Step 3: Refresh the file list in PDF2LongIMG.

中国移动

下午12:10

74%

设置

文件列表

刷新



How to use.pdf



个人中心1.pdf



个人中心1.pdf



个人中心1.pdf





个人中心1.pdf



个人中心1.pdf



个人中心1.pdf



文件列表



线线

Step 4: Convert each page of the pdf file into a picture, and select the page number you want to merge into a long chart.

中国移动

下午12:10

74%



How to use.pdf

取消

How to use

Convert pdf file to image
Step 1: Open the pdf file with a pdf reader such as Adobe Reader, Google Docs, etc.
Step 2: Select the page number you want to convert to a picture.
Step 3: Click on the 'Image' button in the top right corner of the pdf reader.
Step 4: The pdf page will be converted to a picture and saved to your device.
Step 5: The converted image will be saved to your device.



1. 请打开您要转换的pdf文件，并选择您要转换的页面。


2. 点击顶部右侧的“图像”按钮。

3. pdf页面将被转换为图片并保存到您的设备。



1. 打开pdf文件，选择要转换的页面。
2. 点击顶部右侧的“图像”按钮。
3. pdf页面将被转换为图片并保存到您的设备。





Step 5: Export final image with native Action Sheet, you can save to the album, you can also directly to the social platform.



预览



一、【拼长图的使用】

- \1. 在第三方app中打开pdf, 比如qq、邮箱、微信、网盘等;
- \2. 使用iPhone原生分享功能, 打开更多, 将PDF拼长图加入分享列表, 将PDF文件发送到PDF拼长图; 点击保存。
- \3. 返回PDF长图app, 刷新文件列表;
- \4. 选择文件, 将每个页面转成图片, 或者选择需要拼接的页面拼接成长图。支持一键全选进行合并长图。
5. 拼接完成的最终图片可以选择保存到相册或者分享到社交平台。

二、【画板的使用方法】


- 1、打开app之后, 切换到线线的Tabbar
- 2、点击加号按钮, 设置线条颜色, 开始绘画



信息




邮件



添加到“备忘录”



微信



企业微信



存储图像



指定给联系人



拷贝



打印



存储到“文件”

取消

If you have any comments and suggestions, please let me know that I will do our best to improve the app. I hope you can use PDF2LongIMG to improve your productivity.

Promotional

convert a pdf file into a long picture ---将PDF文件页面转换成图片，并且可以将多页PDF拼接成一张长图。高质量的图像输出，简单到极致的白板，方便你的工作、生活和学习，可以用来打草稿、示范、书写、涂鸦，也可以当做你的便签纸、临时记事本，也可默写单词，计算题目的草稿纸

Description

【PDF拼长图】是一款将多页PDF按照自定义的顺序拼接成一张长图的app，同时还提供一个对99%的人有效的涂鸦功能，你和理想中的画面只差此app！

◆ 主要功能 ◆

1、将PDF文件页面转换成图片，支持自定义PDF页面的顺序拼接成长图。可以直接将图片分享到短信、邮件以及社交网络。

2、画笔可以选择无限种颜色、画完结果可以直接保存成高清图片到你的相册里的涂鸦功能，具有操作简单、界面简洁的特色。

一、【拼长图的使用】

\1. 在第三方app中打开pdf，比如qq、邮箱、微信、网盘等；

\2. 使用iPhone原生分享功能，打开更多，将PDF拼长图加入分享列表，将PDF文件发送到PDF拼长图；点击保存。

\3. 返回PDF长图app，刷新文件列表；

\4. 选择文件，将每个页面转成图片，或者选择需要拼接的页面拼接成长图。支持一键全选进行合并长图。

5、拼接完成的最终图片可以选择保存到相册或者分享到社交平台。

二、【画板的使用方法】

1、打开app之后，切换到线线的Tabbar

2、点击加号按钮，设置线条颜色，开始绘画

3、点击橡皮擦按钮开启橡皮擦模式，再次点击颜色选择按钮，关闭选择器。

4、点击清空按钮，一键清除内容，还原白板

5、点击保存按钮，将当前的作品保存到相册

◆ 给我们写信 ◆

如果你有任何意见和建议，都可以发送给我们，我们将尽力完善app，以便为你提供更好的效率工具。

有任何疑问或者建议，都可以通过以下方式找到我们

客服微信号：kevin1636600616

给我们写信：81241011@qq.com

Notes

一、【拼长图的使用】

使用：

1. 在第三方app中打开pdf，比如qq、邮箱、微信、网盘等；
2. 使用iPhone原生分享功能，打开更多，将PDF拼长图加入分享列表，将PDF文件发送到PDF拼长图；点击保存。
3. 返回PDF长图app，刷新文件列表；
4. 选择文件，将每个页面转成图片，或者选择需要拼接的页面拼接成长图。

二、【画板的使用方法】

1、打开app之后，切换到线线的Tabbar 2、点击 $+$ 号按钮，设置线条颜色，开始绘画 3、点击橡皮擦按钮开启橡皮擦模式，再次点击颜色选择按钮，关闭选择器。 4、点击清空按钮，一键清除内容，还原白板 5、点击保存按钮，将当前的作品保存到相册

Privacy Policy

Debby Blake built the [PDF拼长图] app as a Free app. This SERVICE is provided by Debby Blake at no cost and is intended for use as is.

This page is used to inform visitors regarding my policies with the collection, use, and disclosure of Personal Information if anyone decided to use my Service.

If you choose to use my Service, then you agree to the collection and use of information in relation to this policy. The Personal Information that I collect is used for providing and improving the Service. I will not use or share your information with anyone except as described in this Privacy Policy.

The terms used in this Privacy Policy have the same meanings as in our Terms and Conditions, which is accessible at [PDF拼长图] unless otherwise defined in this Privacy Policy.

Information Collection and Use

For a better experience, while using our Service, I may require you to provide us with certain personally identifiable information. The information that I request will be retained on your device and is not collected by me in any way.

The app does use third party services that may collect information used to identify you.

Link to privacy policy of third party service providers used by the app

- [Google Play Services](#)

Log Data

I want to inform you that whenever you use my Service, in a case of an error in the app I collect data and information (through third party products) on your phone called Log Data. This Log Data may include information such as your device Internet Protocol ("IP") address, device name, operating system version, the configuration of the app when utilizing my Service, the time and date of your use of the Service, and other statistics.

Cookies

Cookies are files with a small amount of data that are commonly used as anonymous unique identifiers. These are sent to your browser from the websites that you visit and are stored on your device's internal memory.

This Service does not use these "cookies" explicitly. However, the app may use third party code and libraries that use "cookies" to collect information and improve their services. You have the option to either accept or refuse these cookies and know when a cookie is being sent to your device. If you choose to refuse our cookies, you may not be able to use some portions of this Service.

Service Providers

I may employ third-party companies and individuals due to the following reasons:

- To facilitate our Service;
- To provide the Service on our behalf;
- To perform Service-related services; or
- To assist us in analyzing how our Service is used.

I want to inform users of this Service that these third parties have access to your Personal Information. The reason is to perform the tasks assigned to them on our behalf. However, they are obligated not to disclose or use the information for any other purpose.

Security

I value your trust in providing us your Personal Information, thus we are striving to use commercially acceptable means of protecting it. But remember that no method of transmission over the internet, or method of electronic storage is 100% secure and reliable, and I cannot guarantee its absolute security.

Links to Other Sites

This Service may contain links to other sites. If you click on a third-party link, you will be directed to that site. Note that these external sites are not operated by me. Therefore, I strongly advise you to review the Privacy Policy of these websites. I have no control over and assume no responsibility for the content, privacy policies, or practices of any third-party sites or services.

Children's Privacy

These Services do not address anyone under the age of 13. I do not knowingly collect personally identifiable information from children under 13. In the case I discover that a child under 13 has provided me with personal information, I immediately delete this from our servers. If you are a parent or guardian and you are aware that your child has provided us with personal information, please contact me so that I will be able to do necessary actions.

Changes to This Privacy Policy

I may update our Privacy Policy from time to time. Thus, you are advised to review this page periodically for any changes. I will notify you of any changes by posting the new Privacy Policy on this page. These changes are effective immediately after they are posted on this page.

Contact Us

If you have any questions or suggestions about my Privacy Policy, do not hesitate to contact me at [【https://ihtcboy.com】](https://ihtcboy.com) .

This privacy policy page was created at privacypolicytemplate.net and modified/generated by [App Privacy Policy Generator](#)

