

HR Analytics Dashboard – Workforce Overview

Average Engagement

4.110

Average Satisfaction

3.891

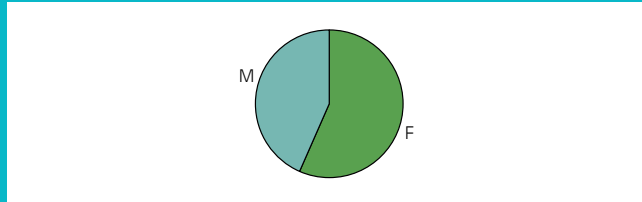
Turnover Rate

0.3344

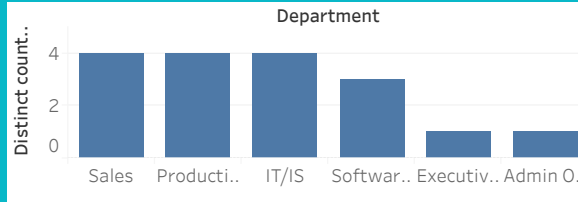
Total Employees

311

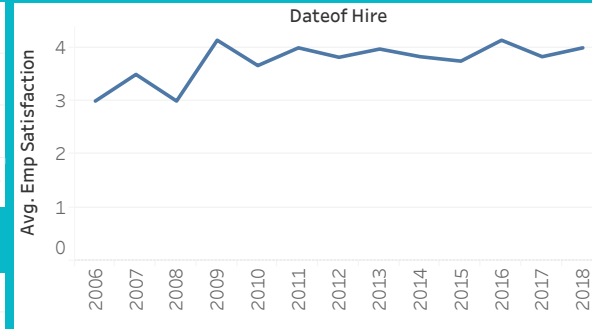
Gender Distribution



Average Performance by Department



Satisfaction Over Time



Sex
F
M

Distinct count of Em..

311

Distinct count of Em..

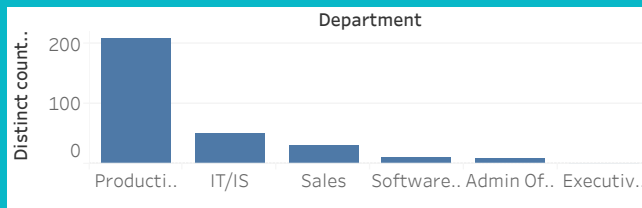
8

Department

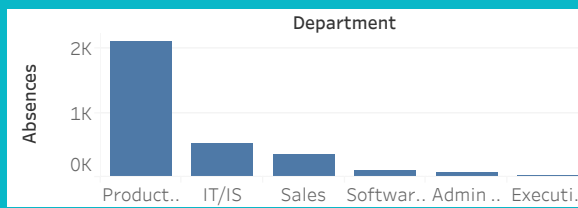
Admin Offices
Executive Office
IT/IS
Production
Sales
Software Engine..

HR Analytics D..

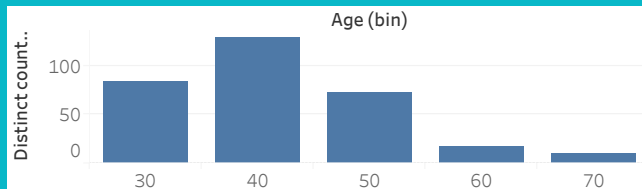
Department Count



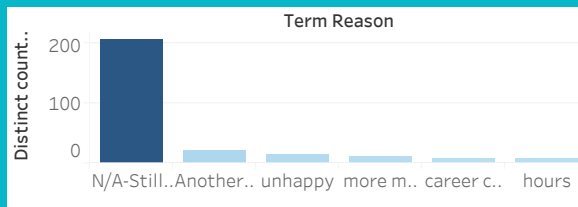
Absences by Department



Age Distribution



Termination Reasons



Engagement vs. Satisfaction Scatter Plot

