

# MLB WAR Leaderboard

Team

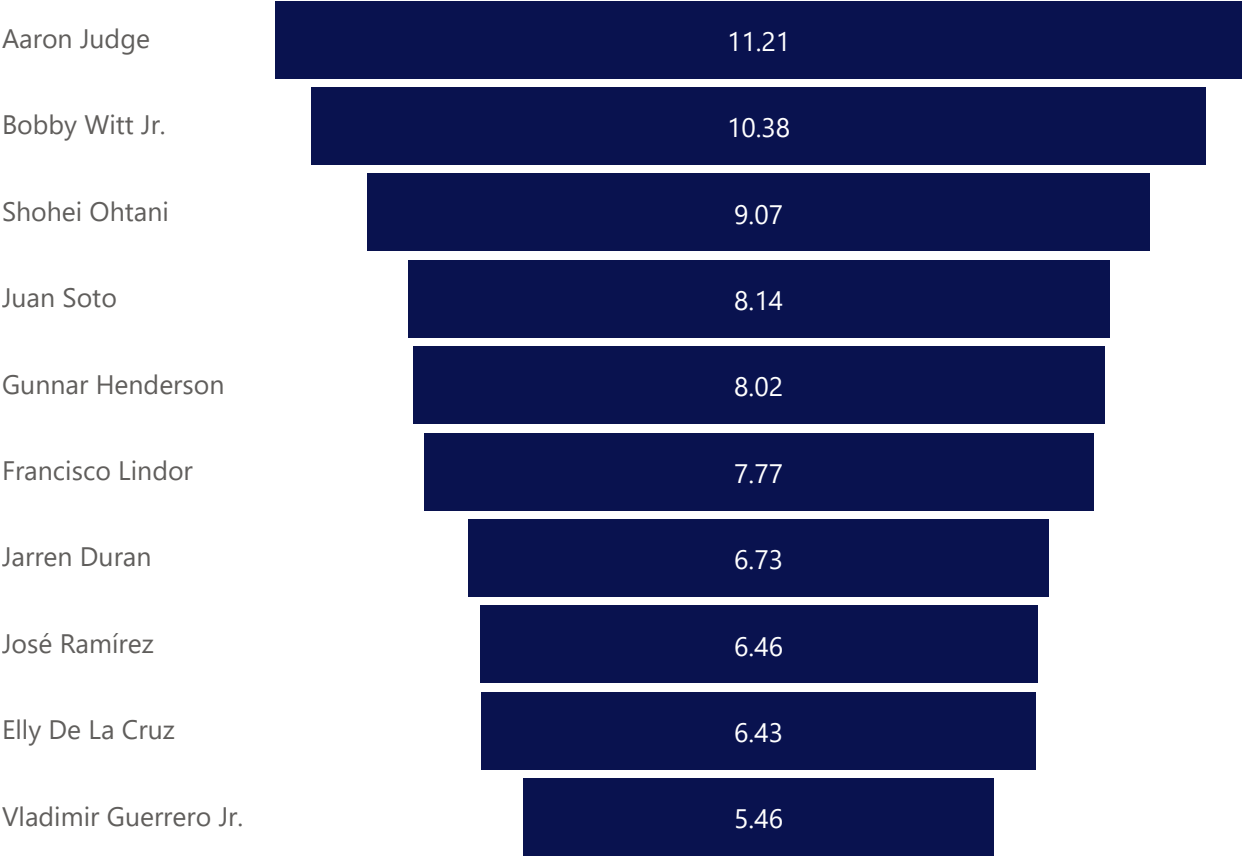
All

# of Games

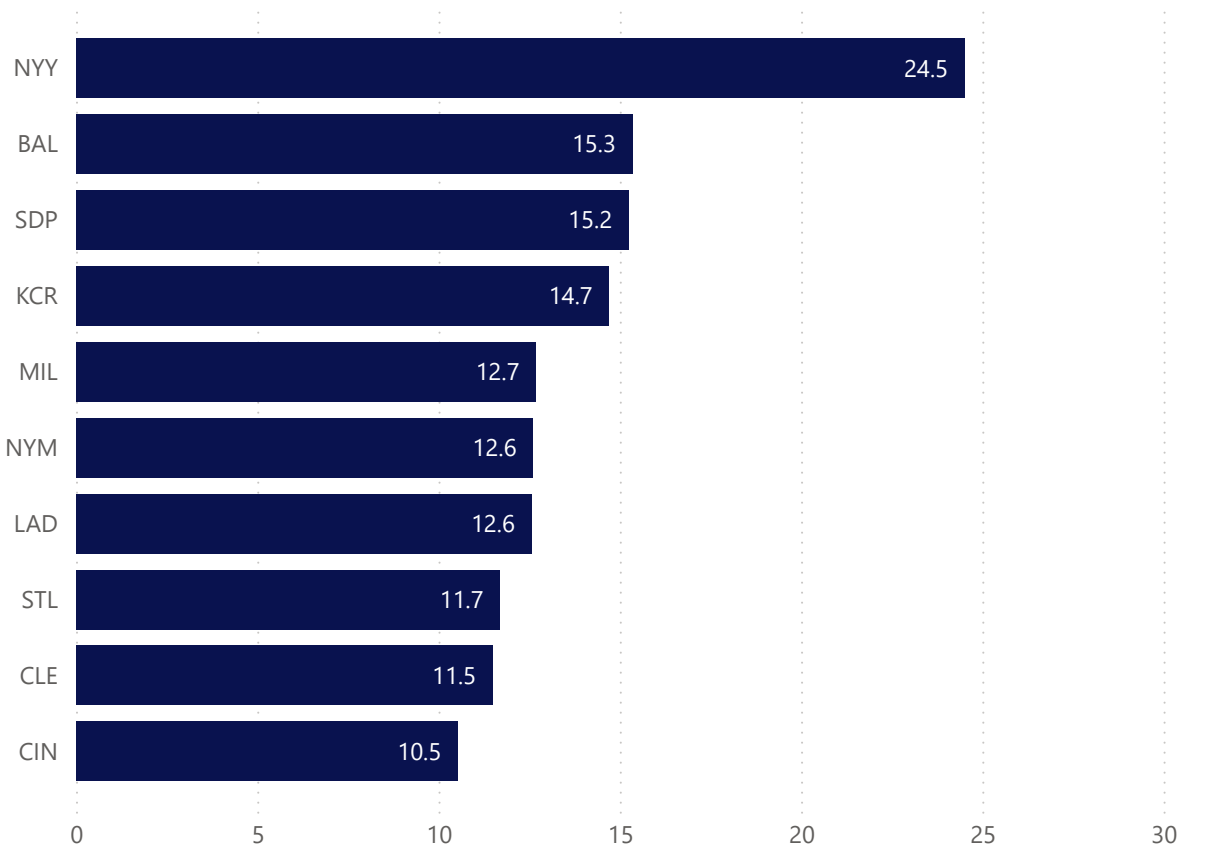
150

162

## Top 10 Player WAR



## Top 10 Team WAR



# MLB WAR Best vs Worst

Team

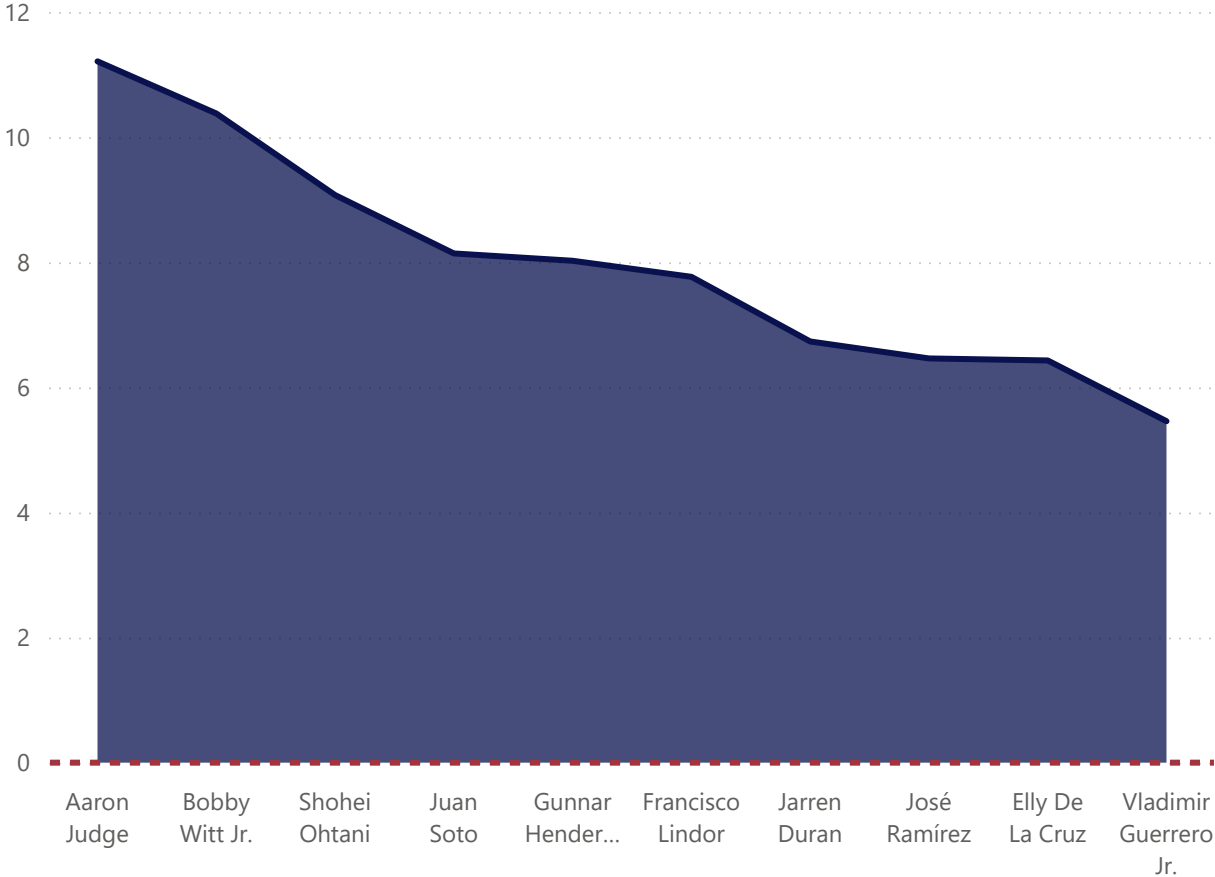
All

# of Games

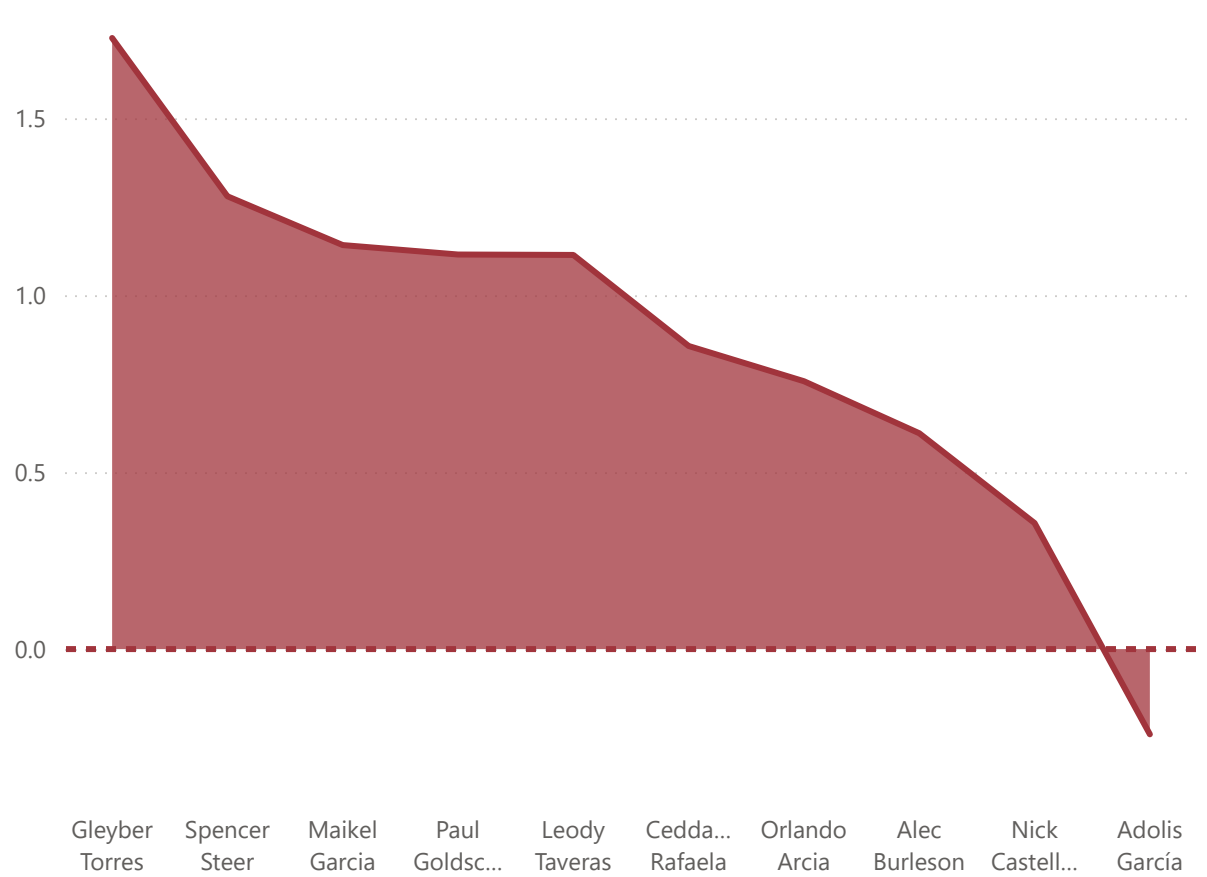
150

162

## Top 10 Player WAR



## Bottom 10 Player WAR



# MLB Player Stats 2024

Team

All

# of Games

150

162

| Name                  | Team             | G   | PA  | AVG   | BABIP | OBP   | SLG   | ISO   | wOBA  | xwOBA | BB%  | K%   | R   | RBI | HR | SB | BsR   | Def    | wRC+   | WAR   |
|-----------------------|------------------|-----|-----|-------|-------|-------|-------|-------|-------|-------|------|------|-----|-----|----|----|-------|--------|--------|-------|
| Aaron Judge           | NY Yankees       | 158 | 704 | 0.322 | 0.367 | 0.458 | 0.701 | 0.379 | 0.476 | 0.479 | 0.19 | 0.24 | 122 | 144 | 58 | 10 | -0.44 | -9.88  | 218.43 | 11.21 |
| Bobby Witt Jr.        | KC Royals        | 161 | 709 | 0.332 | 0.354 | 0.389 | 0.588 | 0.256 | 0.410 | 0.407 | 0.08 | 0.15 | 125 | 109 | 32 | 31 | 4.53  | 17.53  | 167.54 | 10.38 |
| Shohei Ohtani         | LAD Dodgers      | 159 | 731 | 0.310 | 0.336 | 0.390 | 0.646 | 0.336 | 0.431 | 0.442 | 0.11 | 0.22 | 134 | 130 | 54 | 59 | 9.75  | -17.18 | 181.15 | 9.07  |
| Juan Soto             | NY Yankees       | 157 | 713 | 0.288 | 0.298 | 0.419 | 0.569 | 0.281 | 0.421 | 0.462 | 0.18 | 0.17 | 128 | 109 | 41 | 7  | -3.82 | -6.09  | 179.63 | 8.14  |
| Gunnar Henderson      | BAL Orioles      | 159 | 719 | 0.281 | 0.320 | 0.364 | 0.529 | 0.248 | 0.381 | 0.374 | 0.11 | 0.22 | 118 | 92  | 37 | 21 | 3.97  | 4.71   | 154.75 | 8.02  |
| Francisco Lindor      | NY Mets          | 152 | 689 | 0.273 | 0.295 | 0.344 | 0.500 | 0.227 | 0.363 | 0.379 | 0.08 | 0.18 | 107 | 91  | 33 | 29 | 4.00  | 17.42  | 137.43 | 7.77  |
| Jarren Duran          | BOS Red Sox      | 160 | 735 | 0.285 | 0.345 | 0.342 | 0.492 | 0.207 | 0.357 | 0.342 | 0.07 | 0.22 | 111 | 75  | 21 | 34 | 8.36  | 7.92   | 129.02 | 6.73  |
| José Ramírez          | CLE Guardians    | 158 | 682 | 0.279 | 0.265 | 0.335 | 0.537 | 0.258 | 0.364 | 0.329 | 0.08 | 0.12 | 114 | 118 | 39 | 41 | 6.31  | 1.32   | 141.27 | 6.46  |
| Elly De La Cruz       | CIN Reds         | 160 | 696 | 0.259 | 0.359 | 0.339 | 0.471 | 0.212 | 0.349 | 0.328 | 0.10 | 0.31 | 105 | 76  | 25 | 67 | 7.48  | 16.74  | 117.86 | 6.43  |
| Ketel Marte           | ARI Diamondbacks | 136 | 583 | 0.292 | 0.299 | 0.372 | 0.560 | 0.268 | 0.391 | 0.392 | 0.11 | 0.18 | 93  | 95  | 36 | 7  | 0.92  | 4.78   | 151.20 | 6.28  |
| Vladimir Guerrero Jr. | TOR Blue Jays    | 159 | 697 | 0.323 | 0.342 | 0.396 | 0.544 | 0.221 | 0.398 | 0.408 | 0.10 | 0.14 | 98  | 103 | 30 | 2  | -5.56 | -16.68 | 165.02 | 5.46  |
| Matt Chapman          | SFG Giants       | 154 | 647 | 0.247 | 0.293 | 0.328 | 0.463 | 0.216 | 0.340 | 0.341 | 0.10 | 0.24 | 98  | 78  | 27 | 15 | 3.72  | 11.61  | 120.57 | 5.45  |
| William Contreras     | MIL Brewers      | 155 | 679 | 0.281 | 0.330 | 0.365 | 0.466 | 0.185 | 0.359 | 0.358 | 0.11 | 0.20 | 99  | 92  | 23 | 9  | -2.60 | 7.64   | 130.74 | 5.43  |
| Cal Raleigh           | SEA Mariners     | 153 | 628 | 0.220 | 0.251 | 0.312 | 0.436 | 0.216 | 0.323 | 0.346 | 0.11 | 0.28 | 73  | 100 | 34 | 6  | -2.57 | 21.84  | 117.07 | 5.42  |
| Jackson Merrill       | SD Padres        | 156 | 593 | 0.292 | 0.318 | 0.326 | 0.500 | 0.208 | 0.352 | 0.372 | 0.05 | 0.17 | 77  | 90  | 24 | 16 | 3.73  | 6.50   | 129.93 | 5.29  |
| Yordan Alvarez        | HOU Astros       | 147 | 625 | 0.298 | 0.317 | 0.393 | 0.567 | 0.259 | 0.403 | 0.411 | 0.11 | 0.15 | 88  | 86  | 25 | 6  | 2.88  | 16.64  | 167.83 | 5.26  |