



APTECH LEARNING PAKISTAN

Aptech Metro Star Gate Center

DEVELOPER SUPER LEAUGE PROJECT REPORT

Kitchen Hub E-commerce Website for a Kitchen Appliance

Supervised by

Zayan , M.Sami , Abdullah , Fahad

PROJECT LINK HOSTED (<https://tasha1.netlify.app/>)

TABLE OF CONTENTS

Contents

TABLE OF CONTENTS.....	2
1. INTRODUCTION.....	3
2. PROJECT EXECUTIVE SUMMARY.....	3
3. BACKGROUND.....	3
4. PROJECT OVERVIEW.....	3
5. PROJECT OBJECTIVES.....	4
6. PROJECT SCOPE.....	4
7. ANALYSIS AND REQUIRMENTS.....	6
7.1. PROJECT REQUIREMENTS.....	6
7.2. SYSTEM DESIGN.....	7
7.2.1 DFD.....	7
7.2.2 FLOWCHART.....	7
7.2.3 USE CASE DIAGRAM.....	7
7.2.4 SYSTEM DIAGRAM.....	7
7.3. PROTOTYPE.....	9
8. CONCLUSION.....	10
9. REFERENCES.....	11

1. INTRODUCTION

Welcome to our Kitchen Appliances Hub, where innovation meets convenience! Discover a world of cutting edge culinary technology designed to elevate your cooking experience. From sleek cooktops to smart refrigerators, we bring you a curated selection of high-performance appliances that blend style with functionality. Upgrade your kitchen with the latest in culinary excellence – explore our range and transform your cooking space into a haven of efficiency and style.

1.1. PROJECT EXECUTIVE SUMMARY

The Kitchen Appliances project aims to revolutionize home cooking by offering a comprehensive range of state-of-the-art culinary solutions. Our product lineup includes a diverse array of appliances designed to enhance efficiency, convenience, and overall cooking experience. From advanced smart ovens and induction cooktops to energy efficient refrigerators and cutting-edge dishwashers, our collection is curated to meet the evolving needs of modern kitchens. Each appliance is crafted with precision, combining innovative technology with contemporary design to provide users with a seamless and enjoyable cooking environment. Embracing sustainability, energy efficiency, and user-friendly interfaces, our kitchen appliances project seeks to redefine the culinary landscape for households, making every meal preparation an effortless and enjoyable experience.

1.2. BACKGROUND

The requirements for the project outline the necessary design elements for a modern and user-friendly e-commerce website. The website's homepage must showcase the brand's products through a clean and modern design that includes a hero image or video, a navigation bar, and sections for featured products, new arrivals, and customer reviews. The product page should be designed to provide users with a comprehensive view of the product, including multiple images, descriptions, sizes, colors, and reviews. The cart and checkout pages should be designed to make the purchase process easy for the user, with clear and concise information, such as total cost, shipping details, and payment options. The website should also be designed to be responsive across all devices, including desktop, tablet, and mobile, and should incorporate the brand's color scheme and branding throughout the design to maintain consistency. Finally, the website should provide a seamless user experience, with easy navigation, clear product information, and a user-friendly checkout process.

1.3. PROJECT OVERVIEW

Our kitchen appliances project aims to revolutionize the culinary experience by introducing a diverse range of innovative and high-performance kitchen gadgets. From cutting-edge smart appliances that seamlessly integrate with modern lifestyles to timeless classics reimaged with advanced technology, our collection caters to the needs of home cooks and culinary enthusiasts alike. Each appliance is designed with a focus on functionality, efficiency, and aesthetic appeal, ensuring that it not only enhances the cooking process but also elevates the overall kitchen ambiance. Our project is driven by a commitment to quality, incorporating durable materials and precision engineering to guarantee longevity and reliability. With a keen eye on user convenience, our kitchen appliances boast intuitive interfaces and smart features, making them an indispensable companion in every kitchen. Join us on this journey to redefine kitchen experiences and inspire culinary creativity.

1.4. PROJECT OBJECTIVE(s)

1. Introduce a diverse range of innovative and high-performance kitchen appliances.
2. Seamlessly integrate cutting-edge smart appliances into modern lifestyles.
3. Reimagine timeless classics with advanced technology for enhanced functionality.
4. Cater to the needs of home cooks and culinary enthusiasts with a comprehensive collection.
5. Prioritize functionality, efficiency, and aesthetic appeal in each appliance design.
6. Elevate the overall kitchen ambiance through thoughtful and stylish product development.
7. Ensure the use of durable materials and precision engineering for longevity and reliability.
8. Focus on user convenience with intuitive interfaces and smart features in appliances.
9. Guarantee a seamless online shopping experience for customers.
10. Inspire culinary creativity by providing a curated selection of top-quality kitchen appliances.

1.5. PROJECT SCOPE

The objective of this project is to design and develop an innovative e-commerce platform for a kitchen appliances brand, emphasizing a responsive and user-centric approach. The website will showcase the brand's diverse product range through a visually engaging interface while ensuring a seamless and intuitive user experience. The homepage will feature a contemporary design with a hero image or video, a navigation bar, and dedicated sections for highlighting featured appliances, introducing new arrivals, and showcasing customer reviews. The product pages will be meticulously crafted to offer users a comprehensive perspective, including multiple images, detailed descriptions, available sizes, colors, and customer reviews.

The cart and checkout pages will be optimized for user convenience, providing clear and succinct information on the total cost, shipping details, and various payment options. Adopting a modern and responsive design methodology, the website will seamlessly integrate the brand's color scheme and distinctive branding, ensuring a cohesive visual identity throughout. Cross-device responsiveness is a key aspect of the project, ensuring accessibility and a tailored experience on desktops, tablets, and mobile devices.

User experience will be at the forefront, with a strong emphasis on easy navigation, transparent product information, and a streamlined, user-friendly checkout process. The project team, comprised of a designer, developer, and project manager, will collaborate closely with the client to align the project with their specific needs and requirements, ensuring a successful and tailored outcome.

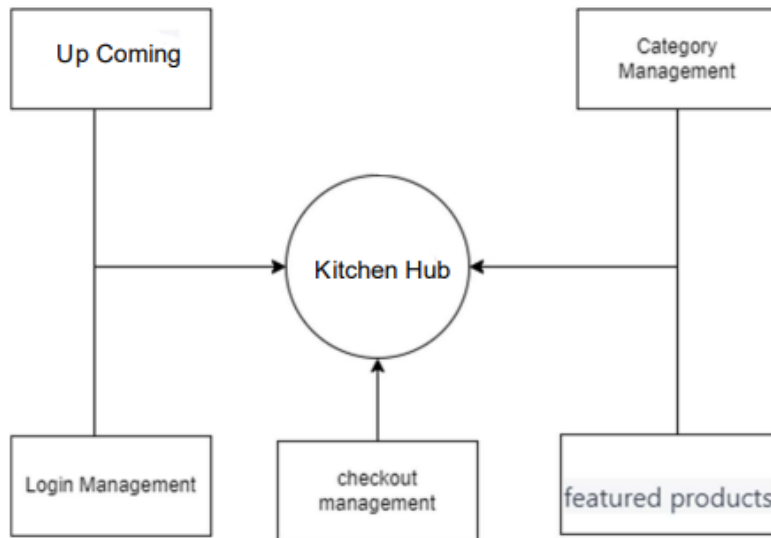
2. ANALYSIS AND REQUIREMENTS

4.3. PROJECT REQUIREMENTS

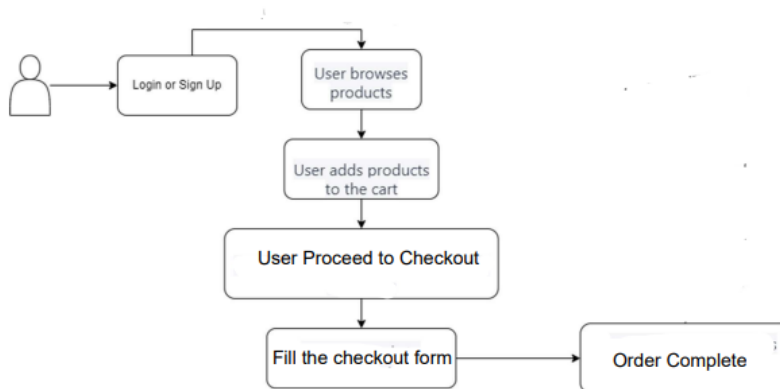
- 1) The Home page must include images with slide show and links for navigation.
- 2) Proper template must be designed for the website, few section of the webpage can be included to show or advertise the upcoming products.
- 3) Categories like Cookware, Refrigeration, Appliances, food storage, Knives and tools, Laundry and other accessories
List such as:
 - 1) Cookware: Cooking pots, Cooking Pans , Frying Pans , Cookware Sets , Handis Kadais Karahi Grill pans, Tawas, , Egg Poachers, Steamers .
 - 2) Refrigeration : Freezers, Refrigerators .
 - 3) Appliances: Blenders, Bread Makers , Coffee Makers , Ice-Cream and sorbet makers , Electric Kett Food Choppers ,Toasters .
 - 4)Food Storage Flask Spice Jars Storage Bags Lunch Boxes Vacuum bottles. And so on .
- 4) Support Link can be added for proving aid services such as Manuals Expert Tips , Register Complain , Feedback , Contact
- 5)Store Locators: must display the address location of all the branches available.
- 6)Navigation of the project must be made precise and uniformity must be maintained.

4.4. SYSTEM STURUCTURE (DIAGRAMS) 4.4.

1. DFD (DATA FLOW DIAGRAM)

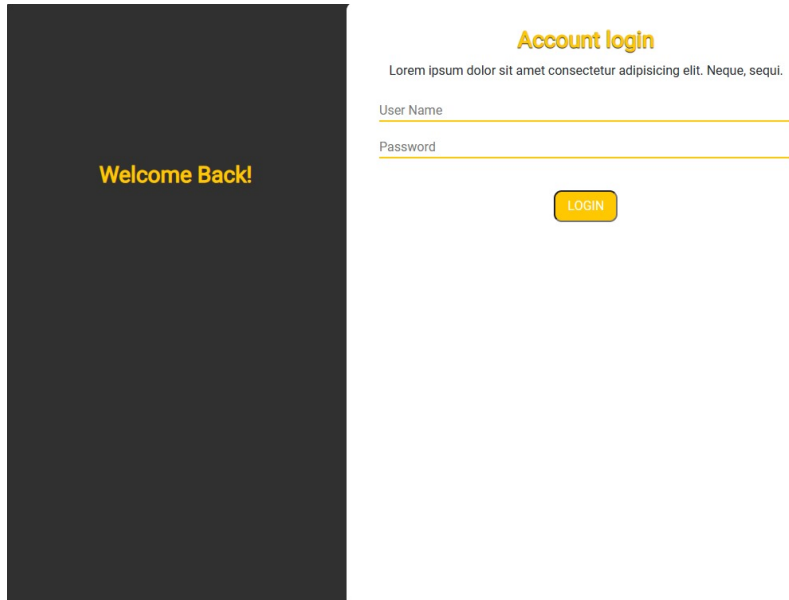


4.4.2. FLOWCHART (System Flow Diagram)



PROTOTYPE (SCREEN SHOT OF THE PROJECT INTERFACE)

1) LOGIN PAGE



A prototype of a login page. On the left is a dark grey vertical rectangle representing a mobile device screen, containing the text "Welcome Back!" in yellow. To the right of the screen is the login form. It features the title "Account login" in yellow, followed by a line of placeholder text "Lorem ipsum dolor sit amet consectetur adipiscing elit. Neque, sequi." Below this are two input fields: "User Name" and "Password", each with a yellow underline. A yellow "LOGIN" button is positioned below the password field.

Welcome Back!

Account login

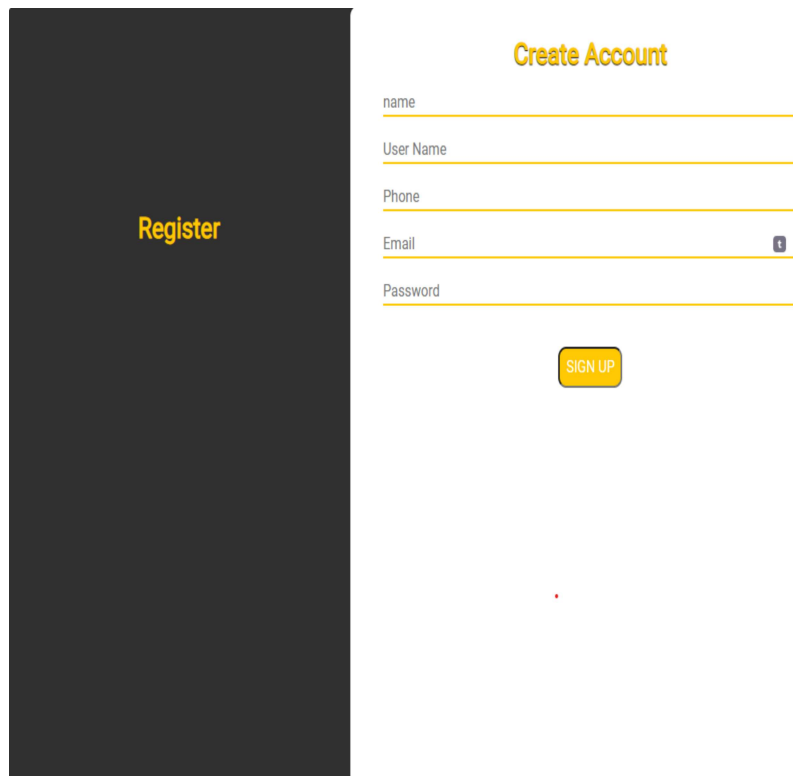
Lorem ipsum dolor sit amet consectetur adipiscing elit. Neque, sequi.

User Name

Password

LOGIN

2) REGISTRATION PAGE



A prototype of a registration page. On the left is a dark grey vertical rectangle representing a mobile device screen, containing the text "Register" in yellow. To the right of the screen is the registration form. It features the title "Create Account" in yellow. Below the title are five input fields: "name", "User Name", "Phone", "Email", and "Password", each with a yellow underline. The "Email" field includes a small blue icon of an envelope. A yellow "SIGN UP" button is positioned below the password field.

Register

Create Account

name

User Name

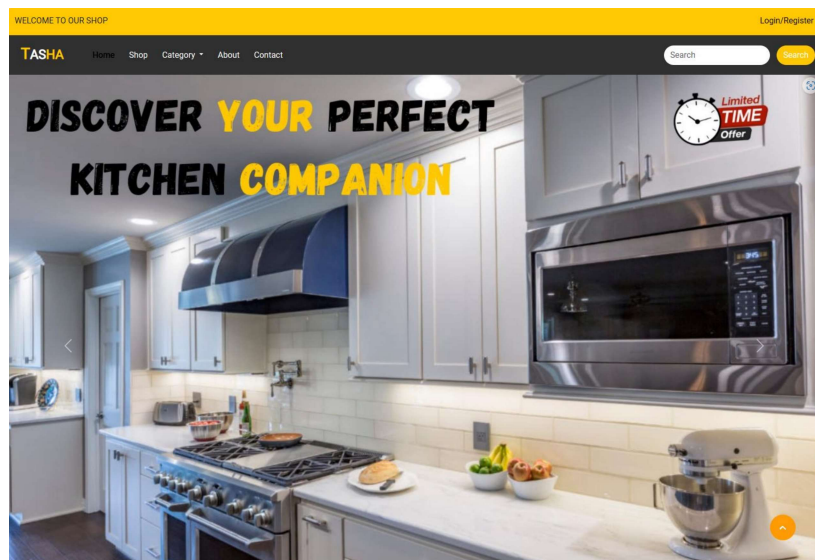
Phone

Email

Password

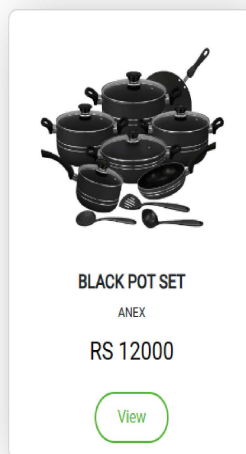
SIGN UP

1 HOME PAGE



2) FEATURED PRODUCTS


Featured Products



Products


TASHA [Home](#) [Shop](#) [Category](#) [About](#) [Contact](#) [Search](#)

Tefal




Tefal Ultracompact Sandwich
Tefal
RS 10,499

[View](#)




Tefal G6 Easy
Tefal
RS 9,999

[View](#)




Tefal G6 Delicia
Tefal
RS 19,000

[View](#)




Tefal Ingenio
Tefal
RS 39,999

[View](#)




Tefal Inicio Panini Grill
Tefal
RS 34,000

[View](#)




Tefal prima pan with lid
Tefal
RS 20,299

[View](#)



Tefal Muffin Tray
Tefal
RS 41,499

[View](#)



Baby small Wok
Tefal
RS 16,640


[View](#)



Single Product Page

WELCOME TO OUR SHOP

TASHA [Home](#) [Shop](#) [Category](#) [About](#) [Contact](#) [Search](#)

[Login](#) [Register](#)





Silicone Heat Resistant Gloves Clips Insulation

★★★★★ (47 Review)

Rs12000 ~~Rs13,999~~

Description

Material:
Silicone heat-resistant gloves are typically made of high-quality food-grade silicone, known for its heat-resistant properties.

Heat Resistance:
These gloves are designed to withstand high temperatures, providing protection for your hands when handling hot cookware, grilling, or baking.

Qunatity: [Proceed to Checkout](#)

5 CHECKOUT PAGE

Checkout

BILLING DETAIL

First Name

Company Name (Optional)

Country

Address

SHIPPING DETAIL

Last Name

City

Email

ORDER SUMMARY

Product Name	Silicone Heat Resistant Gloves Clips Insulation
Product Price	Rs 12000
Quantity	1
Total Amount:	Rs12000

☐ Cash On Delivery
☐ Easypaisa Account
☐ Bank Transferred

PLACE ORDER

3. CONCLUSION

In conclusion, our kitchen appliances website is your gateway to a world of innovation and convenience in the heart of your home. From smart gadgets that blend seamlessly with your modern lifestyle to classic favorites enhanced with advanced technology, our collection is designed to make your cooking experience more enjoyable. We prioritize quality, longevity, and user-friendly features in each appliance, ensuring they not only meet your culinary needs but also elevate the style of your kitchen. Explore our curated selection, redefine your kitchen experiences, and let the joy of cooking flourish with the best in kitchen innovation. Welcome to a world where functionality meets flair, making every meal a delightful experience.

4. REFERENCES

[1]. OPEN AI (CHAT GPT) VERSION 3.5