

Order Year

2014

2017

Total Sales reached **\$2.30M**, with the **highest sales in December** showing a strong year-end peak.

Total Profit was **\$286.40K**, resulting in a **Profit Margin of 12%**, indicating good profitability.

Total Quantity Sold: 38K units, reflecting consistent volume across months.

Top Performing Region: North America, followed closely by Europe.

Best-Selling Category: Technology (**36.4%** of total sales), showing strong demand.

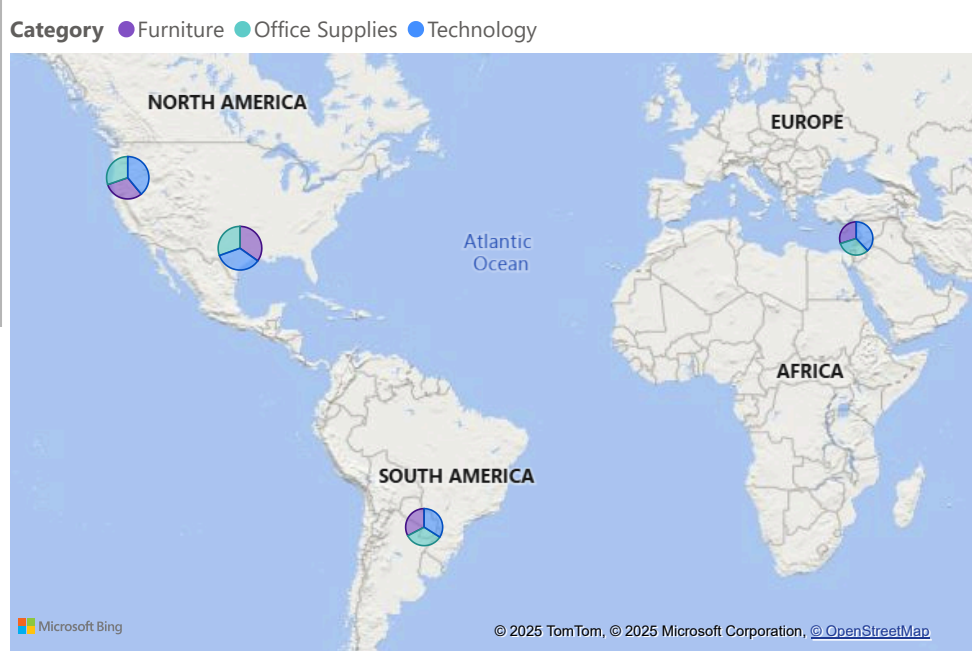
Sales Trend: Increasing month-by-month with visible spikes in October, November, and December.

Office Supplies and **Furniture** also performed well, each holding a significant share of sales.

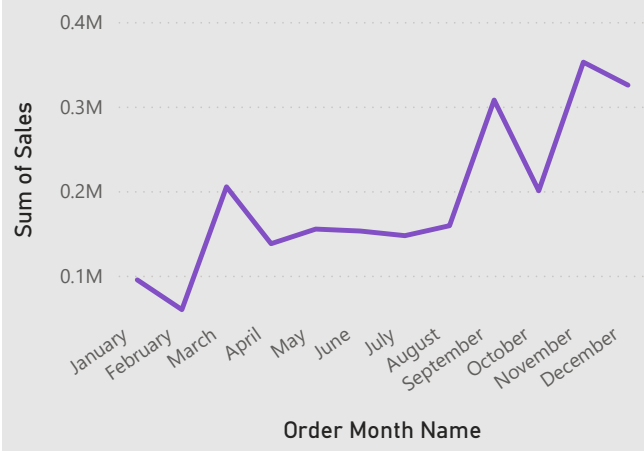
Ask a question about your data

Try one of these to get started

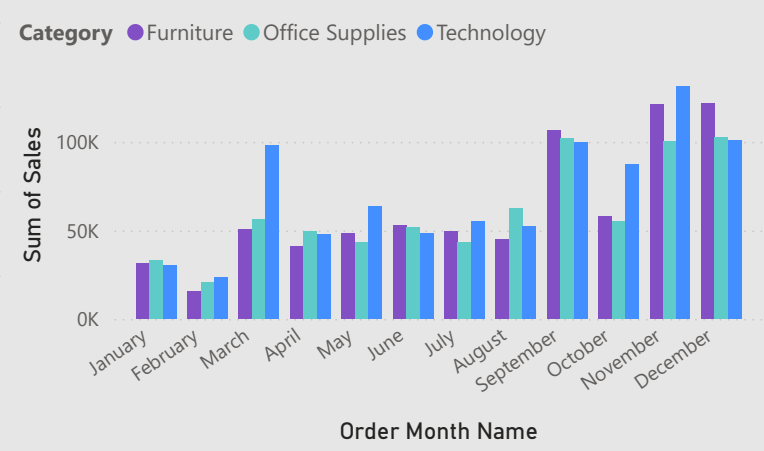
Sum of Sales by Region and Category



Sum of Sales by Order Month Name



Sum of Sales by Order Month Name and Category



Sum of Sales by Category

