

- URLS 1. [http://dev.cs.smu.ca/~h\\_joshi/Assignment2/signup.php](http://dev.cs.smu.ca/~h_joshi/Assignment2/signup.php)  
2. [http://dev.cs.smu.ca/~h\\_joshi/Assignment2/login.php](http://dev.cs.smu.ca/~h_joshi/Assignment2/login.php)  
3. [http://dev.cs.smu.ca/~h\\_joshi/Assignment2/view.php](http://dev.cs.smu.ca/~h_joshi/Assignment2/view.php)

## SCREENSHOTS

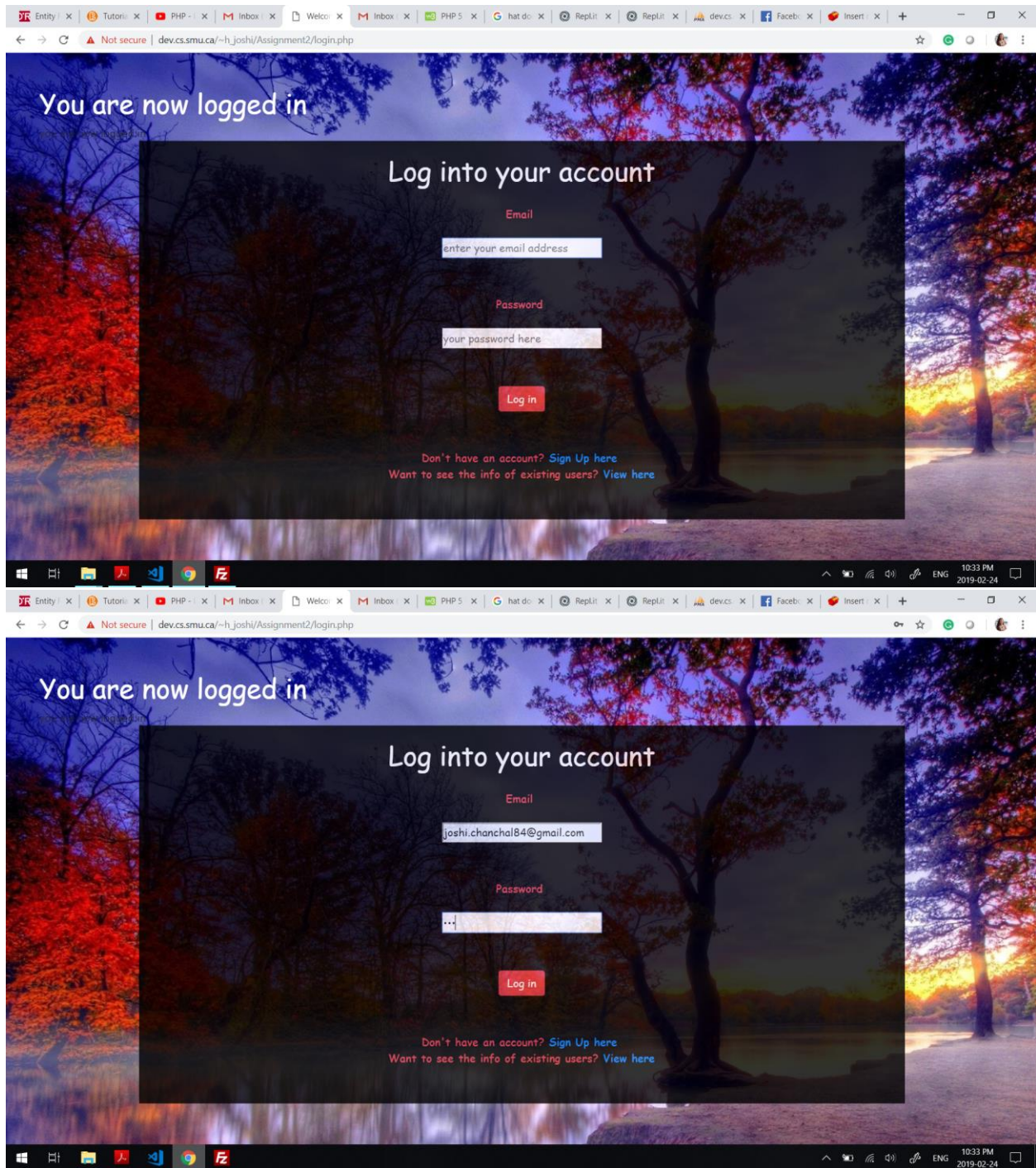


Fig: Logging on



URLS 1. [http://dev.cs.smu.ca/~h\\_joshi/Assignment2/signup.php](http://dev.cs.smu.ca/~h_joshi/Assignment2/signup.php)

2. [http://dev.cs.smu.ca/~h\\_joshi/Assignment2/login.php](http://dev.cs.smu.ca/~h_joshi/Assignment2/login.php)

3. [http://dev.cs.smu.ca/~h\\_joshi/Assignment2/view.php](http://dev.cs.smu.ca/~h_joshi/Assignment2/view.php)

The screenshot shows a web browser window with a dark background and a large, stylized tree. The browser's address bar shows the URL `dev.cs.smu.ca/~h_joshi/Assignment2/login.php`. The page displays an "Invalid Request" error message. Below the error, there is a login form with fields for "Email" and "Password", and a "Log in" button. At the bottom, there are links for "Sign Up here" and "View here".

Invalid Request

Log into your account

Email

enter your email address

Password

your password here

Log in

Don't have an account? [Sign Up here](#)

Want to see the info of existing users? [View here](#)

The browser window also shows a taskbar at the bottom with various application icons and a system tray on the right showing the time as 10:33 PM on 2019-02-24.

dev.cs.smu.ca/~h\_joshi/Assignment2/signup.php

Create your own account

User Name

Joanna

Email

jon@gmail.com

Mobile number

78945895

Password

.....

Sign Up

Already have an account? [Log in here](#)

Want to see the info of existing users? [View here](#)

The browser window also shows a taskbar at the bottom with various application icons and a system tray on the right showing the time as 10:34 PM on 2019-02-24.

- URLS 1. [http://dev.cs.smu.ca/~h\\_joshi/Assignment2/signup.php](http://dev.cs.smu.ca/~h_joshi/Assignment2/signup.php)  
2. [http://dev.cs.smu.ca/~h\\_joshi/Assignment2/login.php](http://dev.cs.smu.ca/~h_joshi/Assignment2/login.php)  
3. [http://dev.cs.smu.ca/~h\\_joshi/Assignment2/view.php](http://dev.cs.smu.ca/~h_joshi/Assignment2/view.php)

The screenshot displays a web browser window with the URL `dev.cs.smu.ca/~h_joshi/Assignment2/signup.php`. The page shows a confirmation message "Account created successfully" and a "Create your own account" form. The form includes fields for "User Name", "Email", "Mobile number", and "Password", each with a placeholder text. A "Sign Up" button is at the bottom. Below the form, a link says "Already have an account? Log in here".

Below the browser window, the phpMyAdmin interface is visible. The "Structure" tab for the "User" table is active. A message states: "Current selection does not contain a unique column. Grid edit, checkbox, Edit, Copy and Delete features are not available." Below this, a green bar indicates "Showing rows 0 - 8 (9 total, Query took 0.0007 seconds.) [email: CHA@GMAIL.COM... - ...]". The SQL query shown is `SELECT * FROM 'User' ORDER BY 'email' DESC`. The table data is as follows:

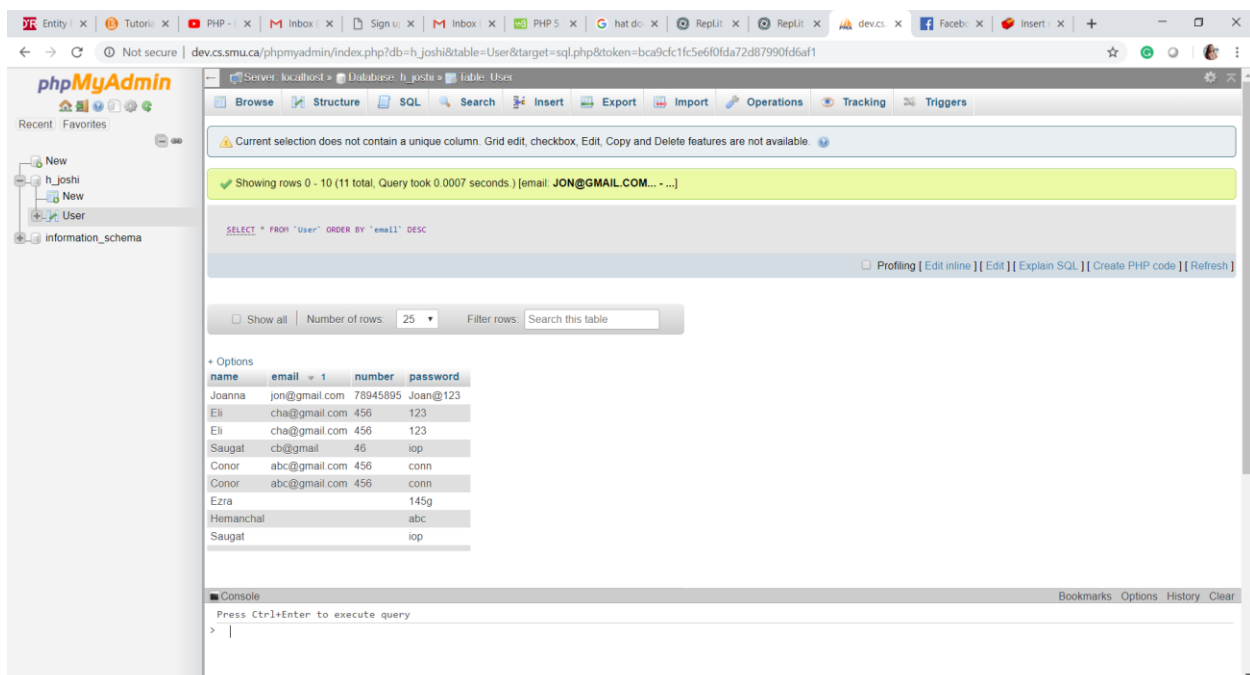
name	email	number	password
Eli	cha@gmail.com	456	123
Eli	cha@gmail.com	456	123
Saugat	cb@gmail.com	46	iop
Conor	abc@gmail.com	456	conn
Conor	abc@gmail.com	456	conn
Ezra	abc@gmail.com		145g
Hemanchal			abc
Saugat			iop

The console at the bottom shows the message "Press Ctrl+Enter to execute query".

Fig: Sending account information to the database



- URLS 1. [http://dev.cs.smu.ca/~h\\_joshi/Assignment2/signup.php](http://dev.cs.smu.ca/~h_joshi/Assignment2/signup.php)  
2. [http://dev.cs.smu.ca/~h\\_joshi/Assignment2/login.php](http://dev.cs.smu.ca/~h_joshi/Assignment2/login.php)  
3. [http://dev.cs.smu.ca/~h\\_joshi/Assignment2/view.php](http://dev.cs.smu.ca/~h_joshi/Assignment2/view.php)



Current selection does not contain a unique column. Grid edit, checkbox, Edit, Copy and Delete features are not available.

Showing rows 0 - 10 (11 total. Query took 0.0007 seconds.) [email: JON@GMAIL.COM... - ...]

SELECT \* FROM 'User' ORDER BY 'email' DESC

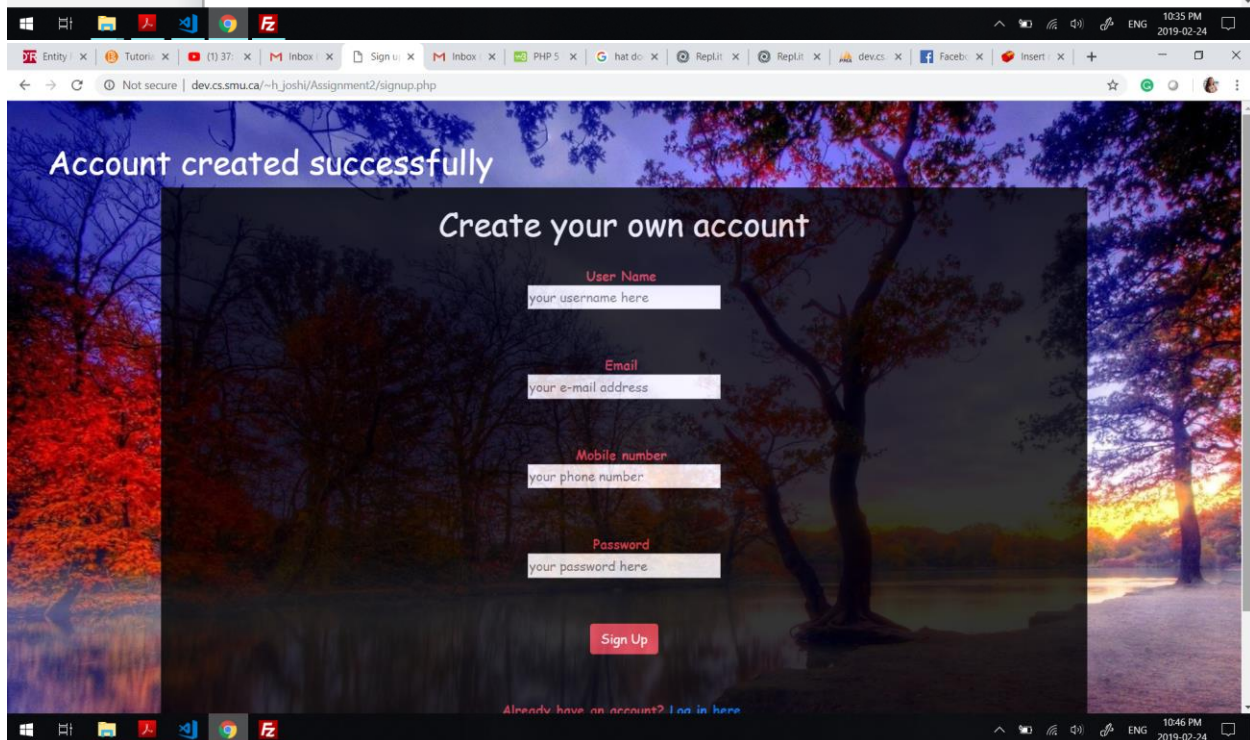
Options

name	email	number	password
Joanna	jon@gmail.com	78945895	Joan@123
Eli	cha@gmail.com	456	123
Eli	cha@gmail.com	456	123
Saugat	cb@gmail.com	46	iop
Conor	abc@gmail.com	456	conn
Conor	abc@gmail.com	456	conn
Ezra		145g	
Hemanchal	abc		
Saugat	iop		

Console

Press Ctrl+Enter to execute query

> |



Account created successfully

Create your own account

User Name  
your username here

Email  
your e-mail address

Mobile number  
your phone number:

Password  
your password here

Sign Up

Already have an account? Log in here

- URLS 1. [http://dev.cs.smu.ca/~h\\_joshi/Assignment2/signup.php](http://dev.cs.smu.ca/~h_joshi/Assignment2/signup.php)  
2. [http://dev.cs.smu.ca/~h\\_joshi/Assignment2/login.php](http://dev.cs.smu.ca/~h_joshi/Assignment2/login.php)  
3. [http://dev.cs.smu.ca/~h\\_joshi/Assignment2/view.php](http://dev.cs.smu.ca/~h_joshi/Assignment2/view.php)

The screenshot shows a web browser window with multiple tabs. The active tab displays a web page with the URL `dev.cs.smu.ca/~h_joshi/Assignment2/view.php`. The page content includes a message "There are 11 rows in the table" followed by a table of user data. The table has four columns: Name, Email, Password, and Username. The data rows are as follows:

Ezra			145g
Hemanchal			abc
Saugat			iop
Saugat	cb@gmail	46	iop
Conor	abc@gmail.com	456	conn
Conor	abc@gmail.com	456	conn
Eli	cha@gmail.com	456	123
Eli	cha@gmail.com	456	123
Joanna	jon@gmail.com	78945895	Joan@123

Below the table, there are two links: "Already have an account? [Log in here](#)" and "Don't have an account? [Sign Up here](#)". The browser's taskbar at the bottom shows the Windows logo, several application icons, and the system clock indicating 11:21 PM on 2019-02-24.

Fig: Viewing all data from database