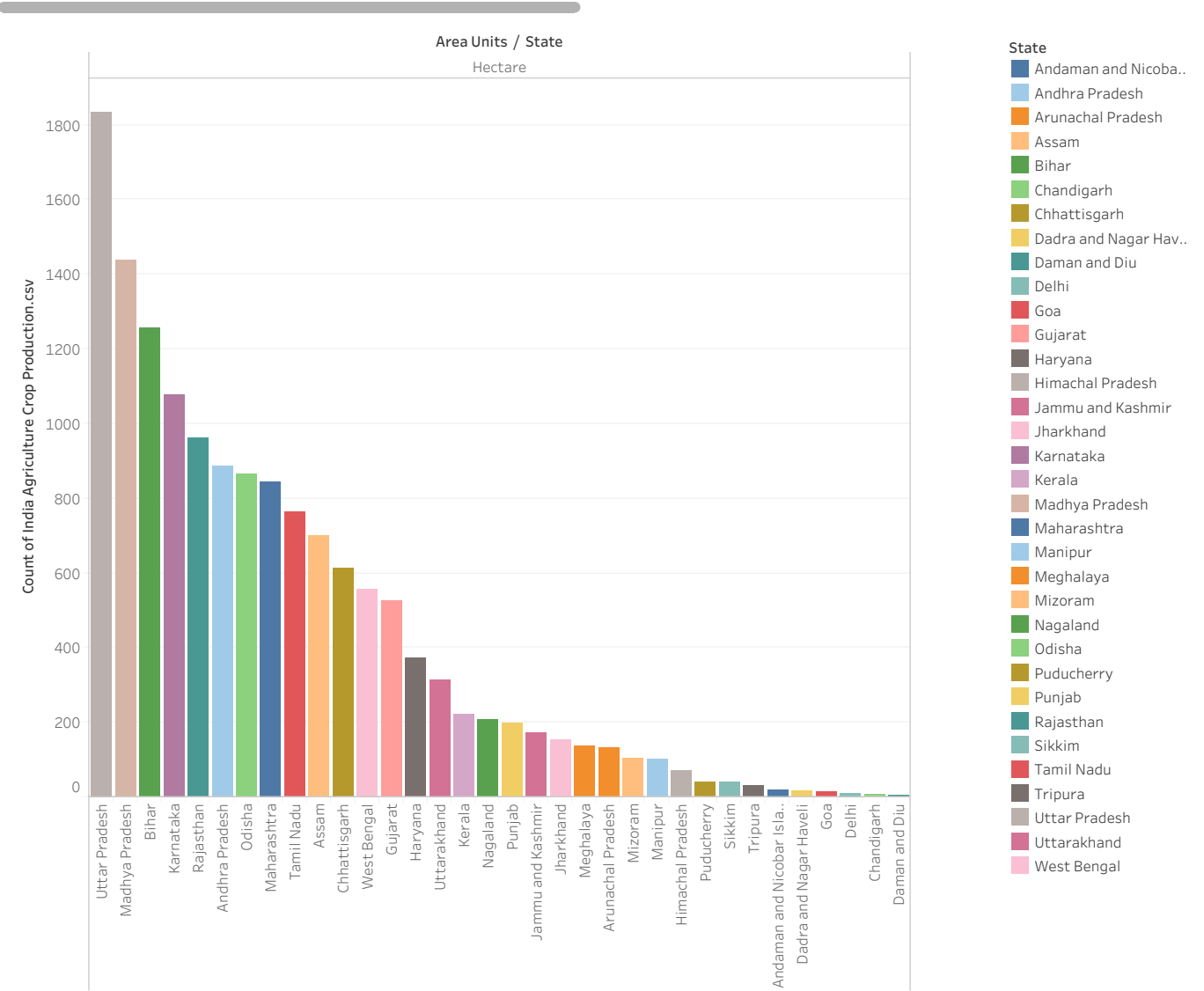


Story 1

Indian Agriculture Productions AND State Cesuses for 1997-2021

Total production of food grains increased from 51 million tonnes in 2015-16. According to the second adva..

State wise casuses in agriculture all seasons for in 1997-2021



Story 1

Indian Agriculture Productions AND State Cesuses
for 1997-2021

Total production of food grains increased from 51
million tonnes in 2015-16. According to the second adva..

State wise casuses in agriculture all seasons for in
1997-2021

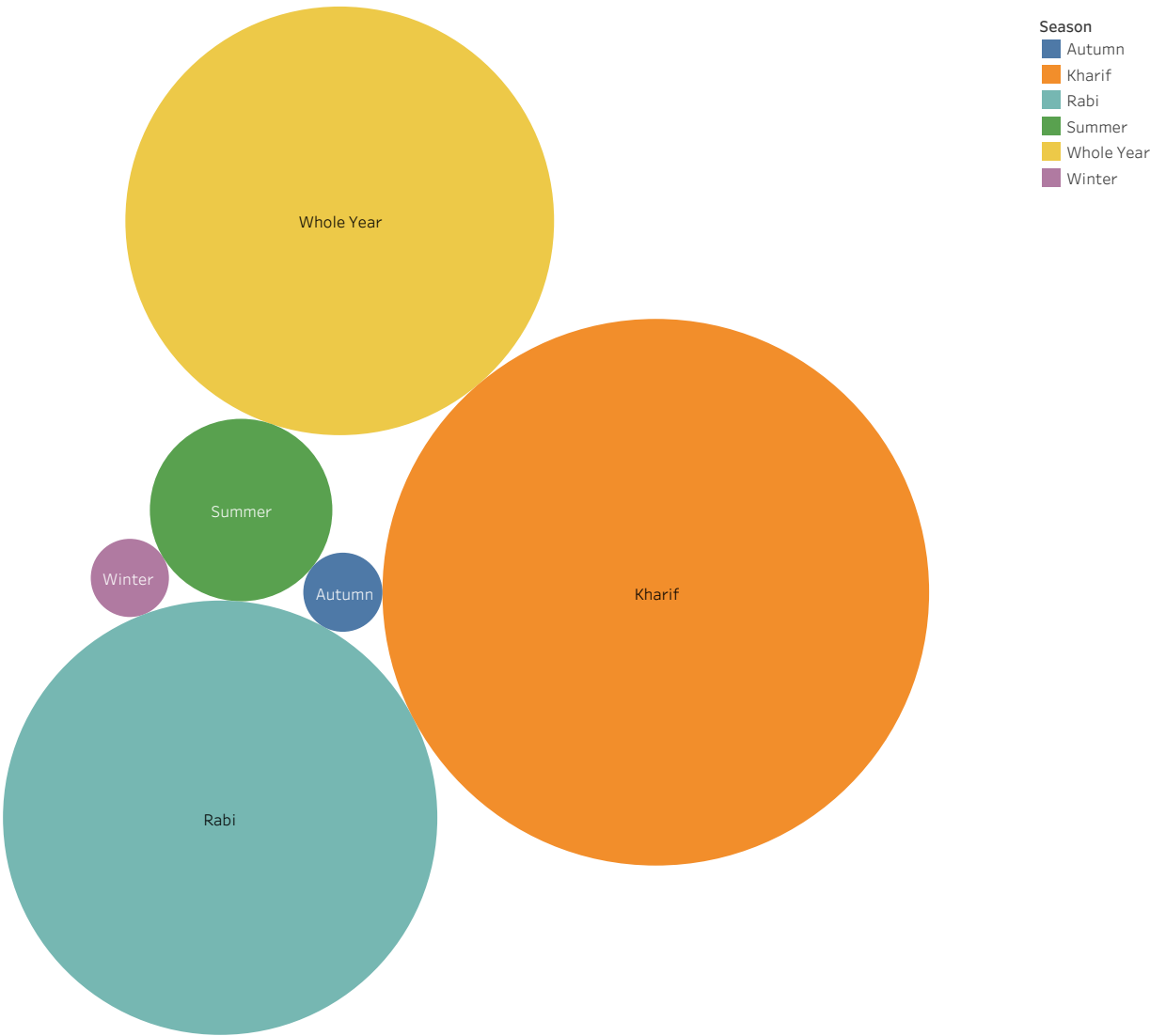
Production ..		Year	Production
Crop		2003-04	
Bales	Cotton(lint)	13,623,687	11,163
	Jute	10,244,196	
	Mesta	773,326	12B
Nuts	Coconut	11,880,727,860	
Tonnes	Arecanut	417,179	
	Arhar/Tur	2,325,571	
	Bajra	12,065,244	
	Banana	10,968,196	
	Barley	1,305,738	
	Black pepper	93,740	
	Cardamom	11,163	
	Cashewnut	174,799	
	Castor seed	791,304	
	Coriander	383,956	
	Dry chillies	1,168,856	
	Garlic	508,230	
	Ginger	331,065	
	Gram	5,738,859	
	Groundnut	8,114,619	
	Guar seed	230,900	
	Horse-gram	207,063	
	Jowar	6,656,948	
	Khesari	442,358	
	Linseed	169,275	
	Maize	14,639,832	
	Masoor	805,034	
	Moong(Green Gram)	1,661,229	
	Moth	819,097	
	Niger seed	107,890	
	Oilseeds total	31,224	
	Onion	5,673,148	
	Other Cereals	88,032	
	Other Kharif pulses	482,873	
	other oilseeds	314,997	
	Other Rabi pulses	482,797	
	Peas & beans (Pulses)	649,510	
	Potato	22,304,615	
	Ragi	1,890,155	

Story 1

Total production of food grains increased from 51 million tonnes in 2015-16. According to the second a..

State wise casuses in agriculture all seasons for in 1997-2021

Indian Agriculture all seasons and districts an in india

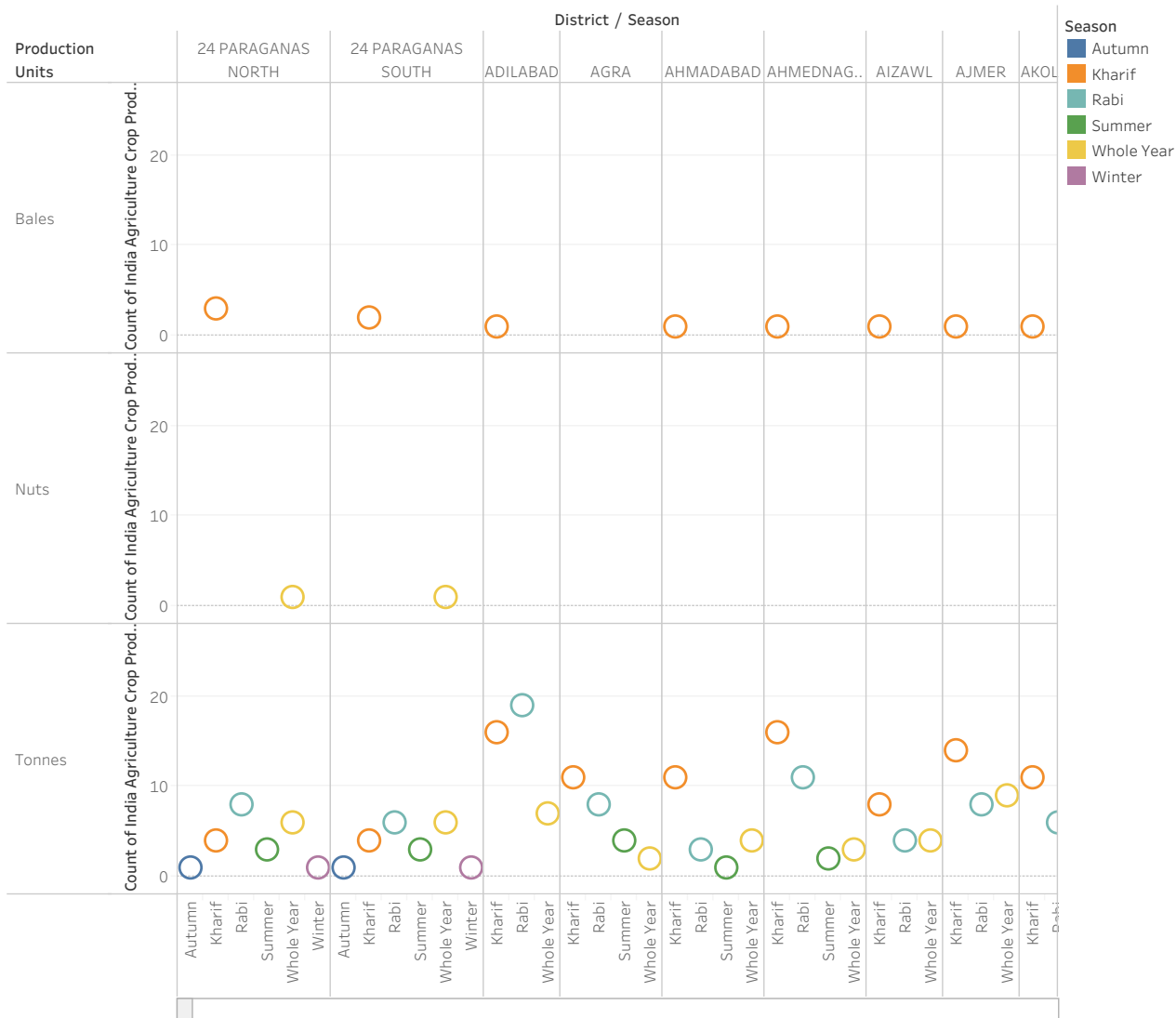


Story 1

State wise casuses in agriculture all seasons for in 1997-2021

Indian Agriculture all seasons and districts an in india

Indian agriculture is an to technical knowledge. The agriculture productions and Years.



Story 1

Indian Agriculture all seasons and districts an in india

Indian agriculture is an to technical knowledge. The agriculture productions and Years.

INDIAN AGRICULTURE CROP PRODUCTION ANALYSIS 1997-2021.



- Year
- 1997-98
 - 1998-99
 - 1999-00
 - 2000-01
 - 2001-02
 - 2002-03
 - 2003-04
 - 2004-05
 - 2005-06
 - 2006-07
 - 2007-08
 - 2008-09
 - 2009-10
 - 2010-11
 - 2011-12
 - 2012-13
 - 2013-14
 - 2014-15
 - 2015-16
 - 2016-17
 - 2017-18
 - 2018-19
 - 2019-20
 - 2020-21

Story 1

Indian Agriculture all seasons and districts an in india

Indian agriculture is an to technical knowledge. The agriculture productions and Years.

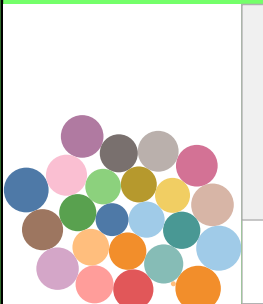
INDIAN AGRICULTURE CROP PRODUCTION ANALYSIS 1997-2021.

Demo Dashboard

INDIAN AGRICULTURE & SEASONS



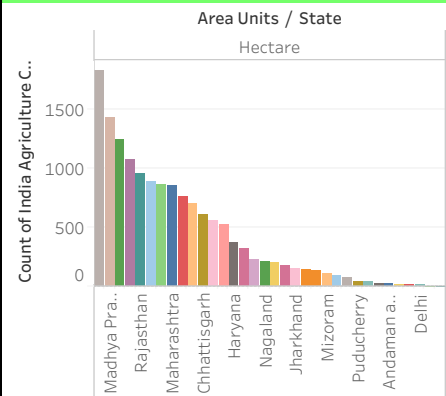
PRIMARY PRODUCTION AND YEARS



INDIAN AGRICULTURE PRODUCTION AND CROPS

		Year
Production ..	Crop	2003-04
Bales	Cotton(lint)	13,623,687
	Jute	10,244,196
	Mesta	773,326
Nuts	Coconut	11,880,727,860
Tonnes	Arecanut	417,179
	Arhar/Tur	2,325,571
	Bajra	12,065,244
	Banana	10,968,196
	Barley	1,305,738
	Black pepper	93,740

AREA UNITS / STATES



DISTRICTS / SEASONS

