

*Project*

# PPT-ASPIRe

**P**rogressive **P**erformance of **T**eachers to  
**A**ugment and **S**upport **P**rograms for **I**ntervention in **R**eading

**CONTEXTUALIZED AND LOCALIZED  
LEARNING MATERIALS FOR  
READING INTERVENTION**

**STEP 6:  
PHONICS  
PATTERNS**



DEVELOPMENT TEAM

Writers: Meriam P. Juguilon  
Verna N. Magsigay  
Virgelyn O. Paez  
Marites A. Salabsab  
Mary Jean Gladys S. Pereyra  
Annabelle M. Salabao  
Mary Rose E. Amper  
Elvira M. Guzman  
Arzylette B. Magsayo  
Julieta S. Maisog

Illustrator: Arzylette B. Magsayo

Layout Artist: Arzylette B. Magsayo

Learning Resource Manager: (School LR Manager) Ailyn T. Estorba  
(School Principal) Joel A. Mejorada

Alfonso B. Dagani Integrated School

# PHONICS PATTERNS



## Phonics Patterns

### Objectives:

*Mga Tumong:*

1. Can read letter blends, digraphs, and glued sounds.

*Makabasa na sa letter blends, digraphs, and glued sounds.*

### Guide

*Giya unsaon paggamit:*

1. The teacher/parent will explain to the child the purpose of this reading material.

*Ang magtutudlo/ginikanan mopasabot ngadto sa bata sa tumong niining manwal.*

2. Have the child reads letter blends, digraphs, and glued sounds.

*Ipabasa sa bata ang mga letter blends, digraphs, and glued sounds*

3. Let the child paste the picture inside the box after doing the letter blends, digraphs and glued sounds.

*Ipapares sa bata ang hulagway ngadto sa pulong niini pagkahuman og basa sa letter blends, digraphs and glued sounds*

4. The teacher/parent will assist and will guide the child in doing the activity.

*Tabangan ug giyahan sa magtutudlo/ ginikanan ang bata sa pagbuhat niining buluhaton.*

5. If the child can read letter blends, digraphs, and glued sounds, continue with the following task which is Reading Words and Phrases.

*Kung makalitok na ang bata sa maong letter blends, digraphs, and glued sounds ipadayon sa mosunod nga buluhaton mao ang Reading Words and Phrases.*

6. If the child still could not pronounce the name correctly, repeat the name until it is correct.


*Kung dili gihapon malitok sa bata og tarong, balikon paglitok ang maong ngalan hangtod masakto na kini.*



dya + ket = dyaket




gri + po = gripo



tra + po = trapo




blu + sa = blusa




kwen + tas = kwentas



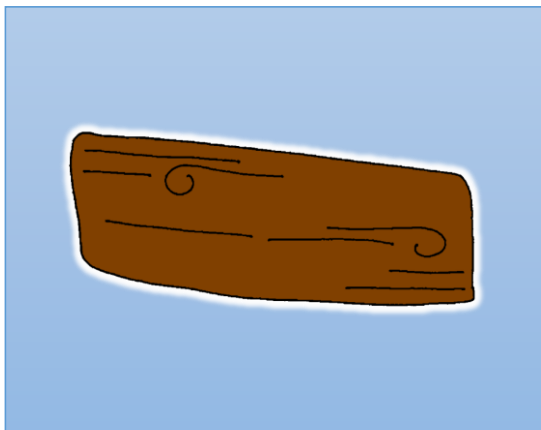
dung + gan = dunggan




mang + ga = mangga




ha + nger = hanger



tab + la = tabla



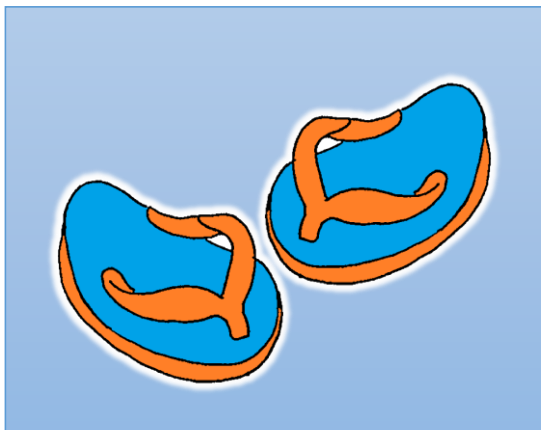
nang + ka = nangka




pla + to = plato




man + tsa = mansta



tsi + ne + las = tsinelas



prin + se + sa = prinsesa



sob + re = sobre

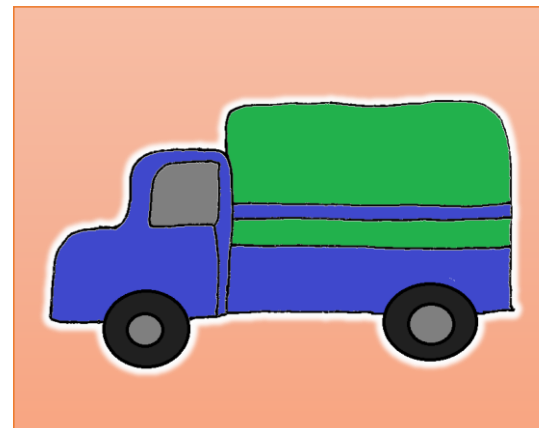


kra + yo + la = krayola






krus




trak



med + yas = medyas



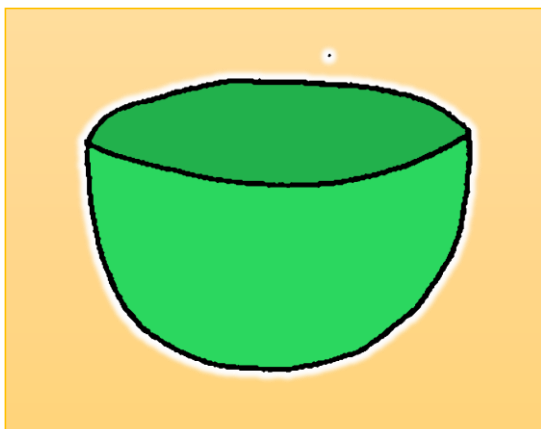
ta + long = talong



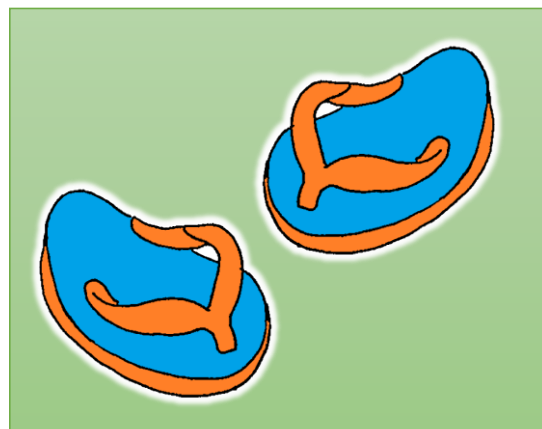
sa + ging = saging



i + ring = iring




ya + hong = yahong



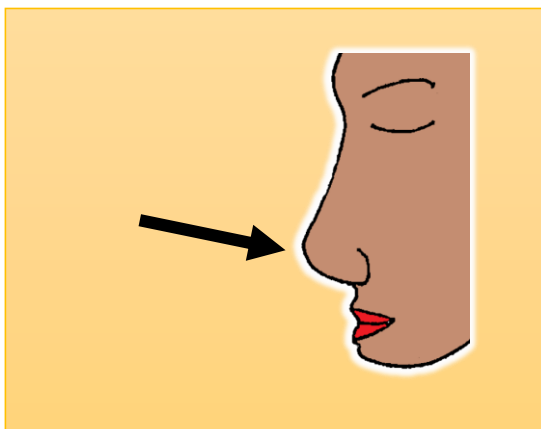
tsi + ne + las = tsinelas




pa + yong = payong




ob + long = oblong




i + long = ilong




pru + tas = prutas




ad + law = adlaw




sag + bot = sagbot



it + log = itlog



is + da = isda



al + kan + sya = alkansya



pres + yo = presyo




gun + ting = gunting



es + pa + da = espada



kal + de + ro = kaldero



os + pi + tal = ospital



sim + ba + han = simbahan


# ABDIS CI Team



**JOEL A. MEJORADA**  
School Head




**JULIETA S. MAISOG**  
CI Team Leader



**ANNABELLE M. SALABAO**  
Communication



**ELVIRA M. GUZMAN**  
Scribe



**MARY ROSE E. AMPER**  
Process Observer



**ARZYLETTE B. MAGSAYO**  
Documentation

**CI BATCH 2 – PROJECT PPT-ASPIRe  
ALFONSO B. DAGANI INTEGRATED SCHOOL  
SY 2023-2024**