

# Sample Superstore Dashboard



Total Sales



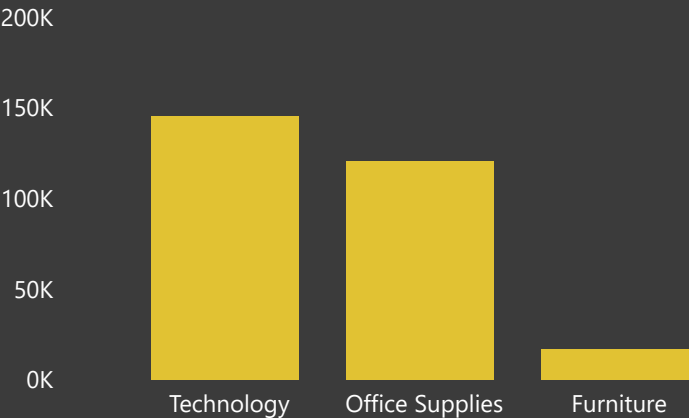
2.27M

Total Profit

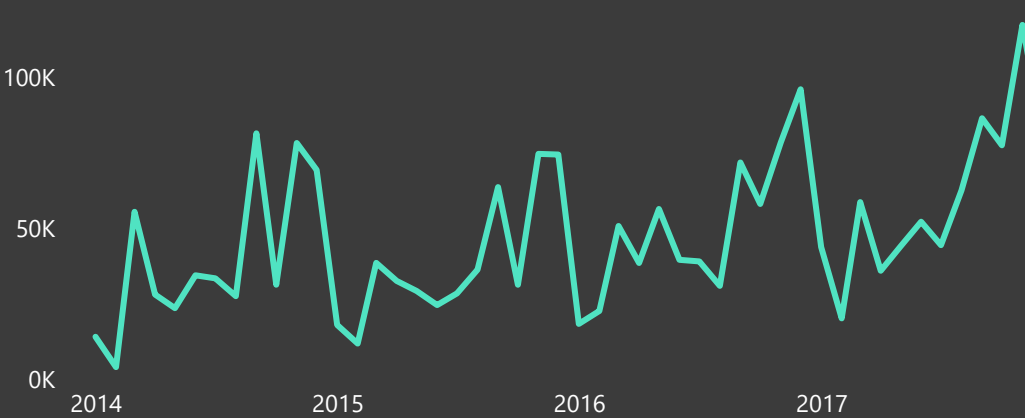


282.86K

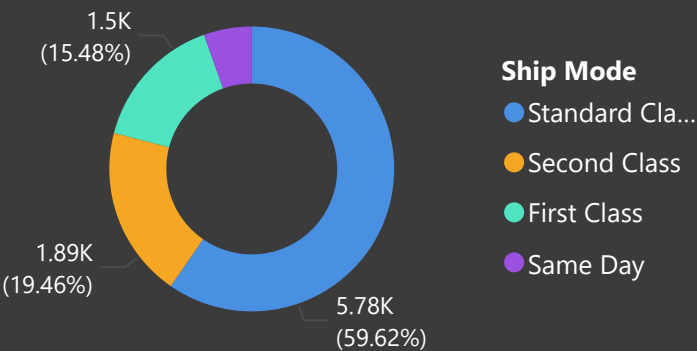
Sum of Profit by Category



Sum of Sales by Year and Month



Shipping Methods mode



City	Sum of Sales	Sum of Profit
New York City	255,248.97	61,624.06
Los Angeles	173,168.87	29,806.92
Seattle	117,772.58	28,869.00
San Francisco	110,917.04	17,176.67
Detroit	42,302.90	13,117.05
Lafayette	25,001.83	10,001.55
Jackson	24,903.45	7,552.68
Atlanta	17,197.84	6,993.66
Minneapolis	16,870.54	6,824.58
San Diego	47,115.06	6,309.30
Springfield	42,791.74	6,078.02
Newark	28,417.28	5,715.93
Richmond	18,106.67	5,553.01
Providence	15,963.61	5,497.99
Total	2,272,449.86	282,857.75

Average of Shipping duration by Ship Mode

