

Digi Comp Sales Board

July
2016

Order Date
01 July 2016

Current Months Orders

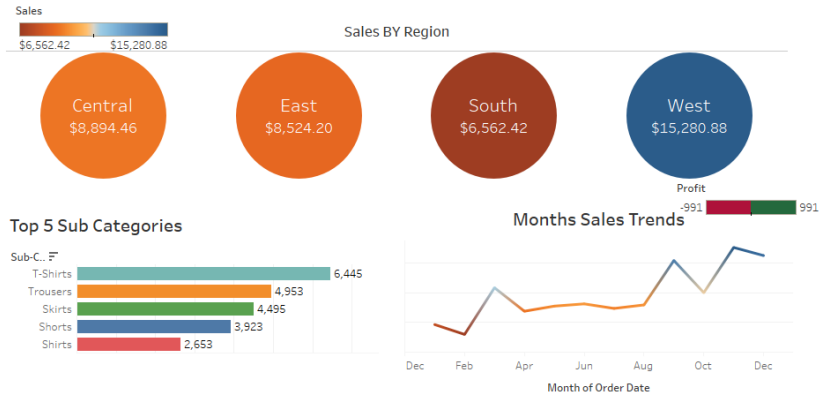
201
▲1.00%

Current Month Sales

39,262
▼-2.76%

Current Month Profits

4,433
▼-7.16%



Order Details

Order ID	Region	Customer Name	Order Date	Ship Date	Profit	Quantity	Sales
CA-2016-100965	West	Raymond Messe	07-07-2016	11-07-2016	73	5	216
CA-2016-101343	West	Ruben Ausman	17-07-2016	22-07-2016	4	2	78
CA-2016-101378	South	Rob Haberlin	14-07-2016	14-07-2016	7	2	29
CA-2016-101469	South	Katherine Hughes	02-07-2016	08-07-2016	3	2	8
CA-2016-101966	Central	Bryan Mills	14-07-2016	16-07-2016	52	7	420
CA-2016-102498	South	James Galang	24-07-2016	25-07-2016	21	5	73
CA-2016-102561	East	Neil Knudson	18-07-2016	22-07-2016	33	22	314

Current Month Name Sales BY Region Current Month Orders Current Month Sales Current Month Profits trends Top 5 subcategories ordr details Dashboard 1 Sheet 9 Dashboard 2

Digi Comp Sales Board

May
2015

Order Date
25 May 2015

Current Months Orders

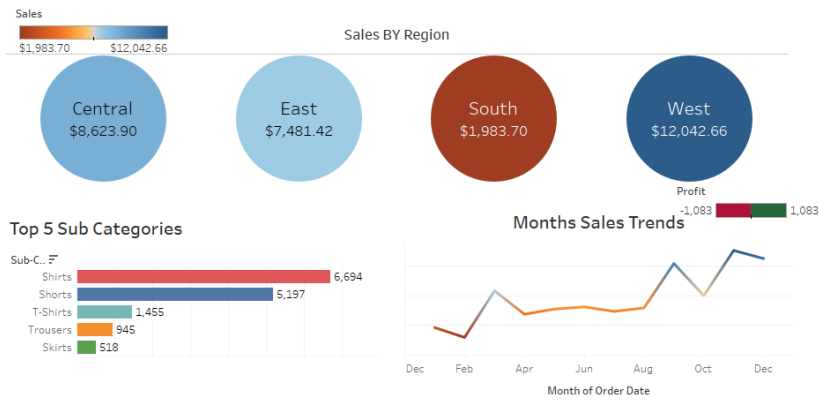
146
▼-9.59%

Current Month Sales

30,132
▼-13.49%

Current Month Profits

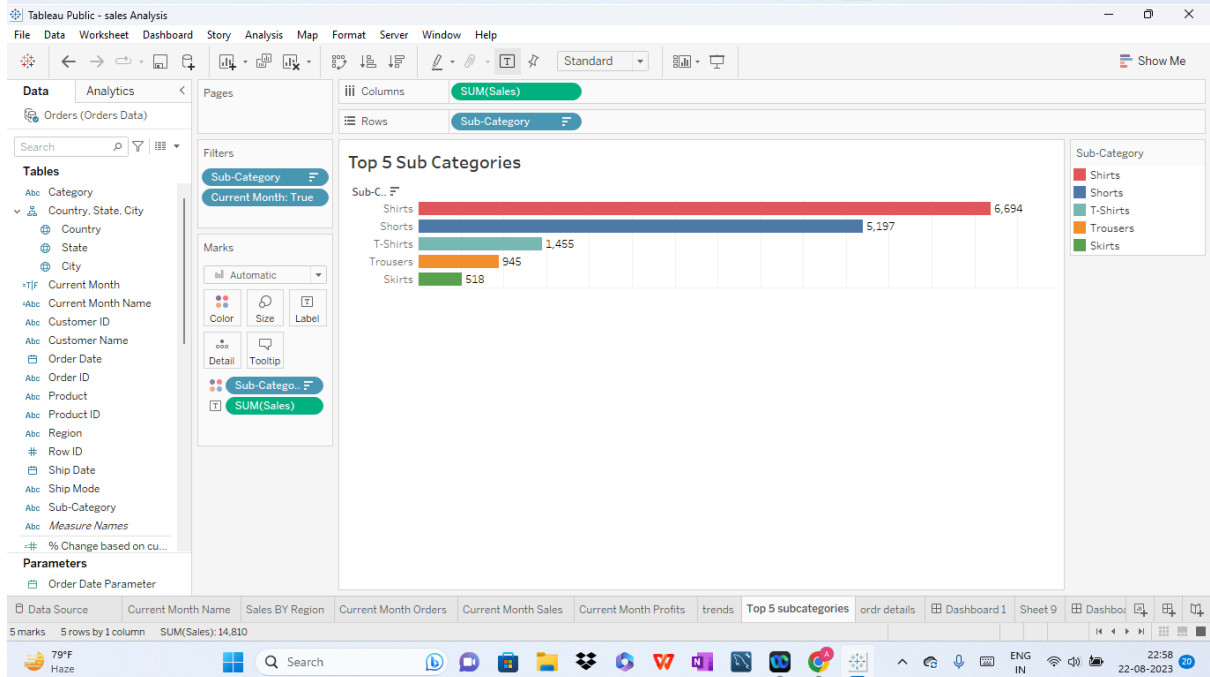
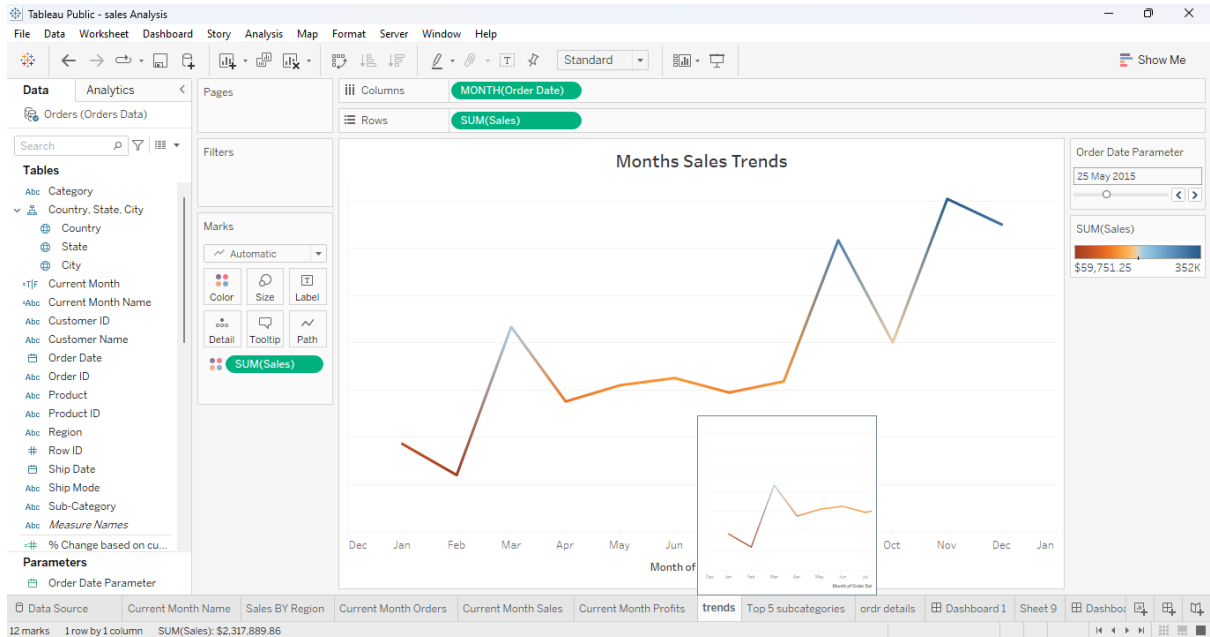
4,668
▲10.29%



Order Details

Order ID	Region	Customer Name	Order Date	Ship Date	Profit	Quantity	Sales
CA-2015-100146	West	Claudia Bergmann	14-05-2015	19-05-2015	152	13	1,453
CA-2015-100251	East	Dianna Vittorini	17-05-2015	23-05-2015	31	14	87
CA-2015-100769	South	Tracy Hopkins	16-05-2015	16-05-2015	32	4	256
CA-2015-100818	Central	Janet Molinari	31-05-2015	05-06-2015	-12	14	235
CA-2015-102806	East	Henry Goldwyn	21-05-2015	28-05-2015	-18	2	25
CA-2015-103177	East	Edward Nazzari	30-05-2015	01-06-2015	51	8	529
CA-2015-104297	East	Chad Cunningham	29-05-2015	31-05-2015	29	3	85

Current Month Name Sales BY Region Current Month Orders Current Month Sales Current Month Profits trends Top 5 subcategories ordr details Dashboard 1 Sheet 9 Dashboard 2



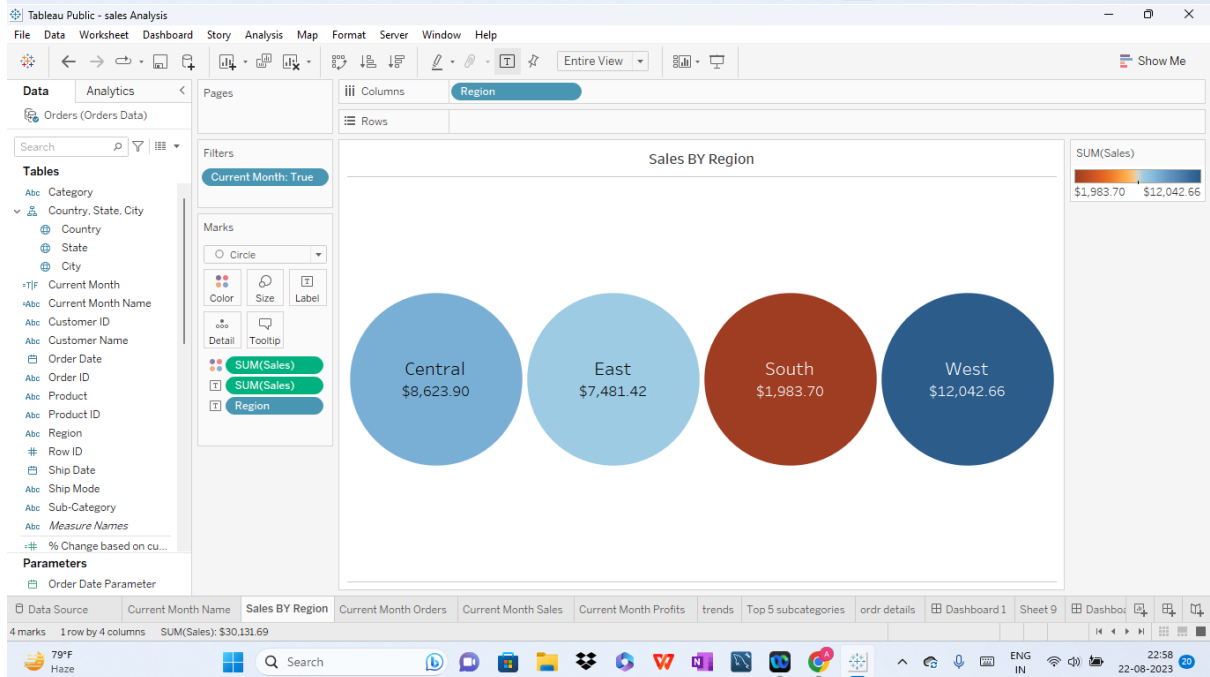
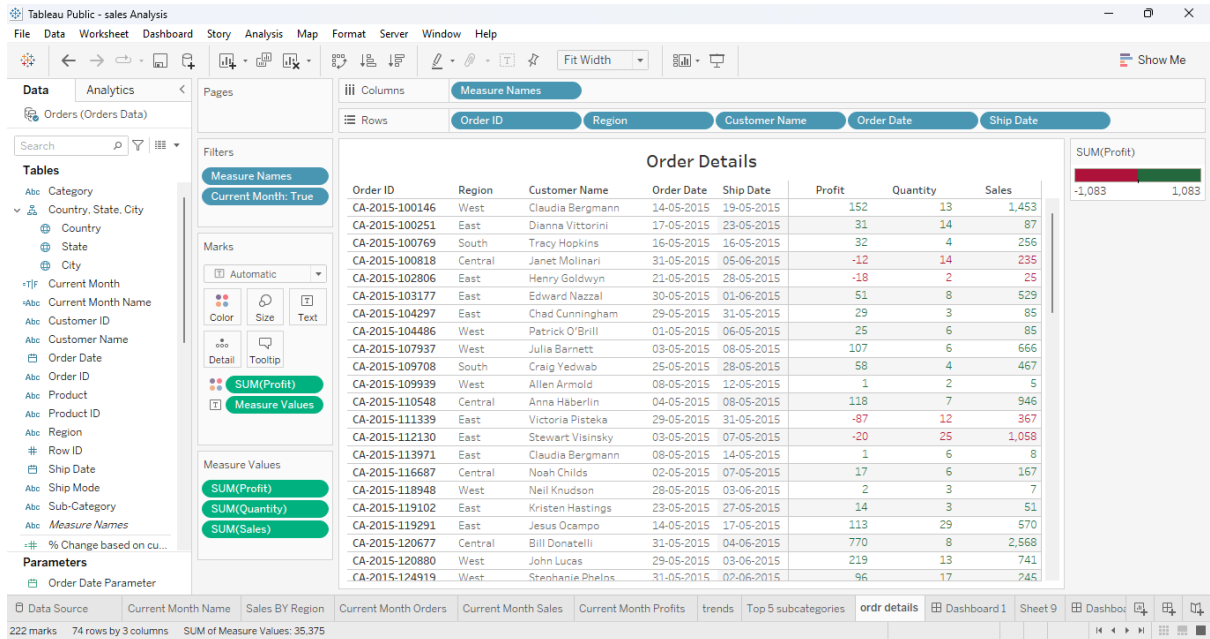


Tableau Public - sales Analysis

File Data Worksheet Dashboard Story Analysis Map Format Server Window Help

← → ↺ ↻ ↶ ↷

Entire View

Show Me

Data Analytics

Orders (Orders Data)

Search

Tables

- Category
- Country, State, City
 - Country
 - State
 - City
- Current Month
- Current Month Name
- Customer ID
- Customer Name
- Order Date
- Order ID
- Product
- Product ID
- Region
- Row ID
- Ship Date
- Ship Mode
- Sub-Category
- Measure Names
- % Change based on cu...

Parameters

- Order Date Parameter

Columns

Rows

Filters

Current Month: True

Marks

Automatic

Color Size Text

Detail Tooltip

Current Month...

YEAR(Ord...

Order Date Parameter

25 May 2015

May 2015

Data Source Current Month Name Sales BY Region Current Month Orders Current Month Sales Current Month Profits trends Top 5 subcategories ordr details Dashboard 1 Sheet 9 Dashboi

1 mark 1 row by 1 column

79°F Haze

Search

ENG IN

22:58 22-08-2023