

# Credit Card Customer Report

Q4

Q3

Q2

Q1

Week\_Start\_Date

All

Revenue

57M

Total  
Interest

8.0M

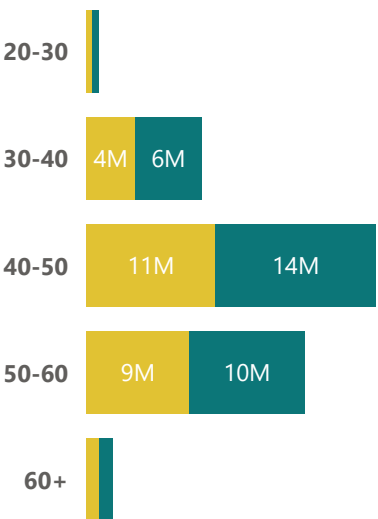
Income

588M

CSS

3.19

Revenue by Age-Group



M

31M

F

26M

Swipe

Online

Chip

Gold

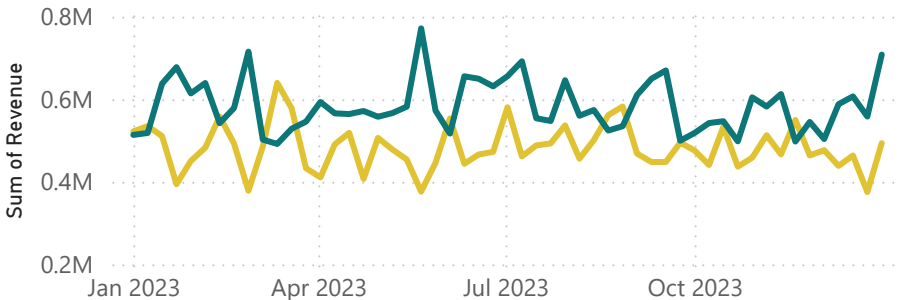
Silver

Blue

Platinum

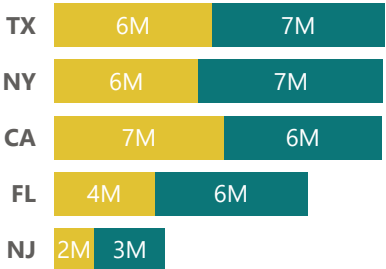
Revenue by Week

Gender F M

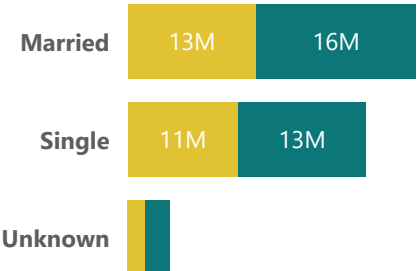


Customer_Job	Sum of Revenue	Sum of Total_Trans_Amt	Sum of Interest_Earned
Retirees	4617448	3689646	6,41,692.22
Blue-collar	7040606	5602930	9,67,751.42
Govt	8335534	6701573	11,82,230.84
Selfemployeed	8542826	6640301	11,41,510.40
Total	56517011	45533021	79,82,479.81

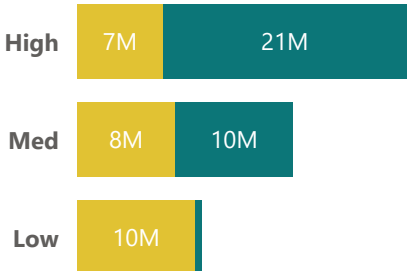
Top 5 Revenue providing  
States



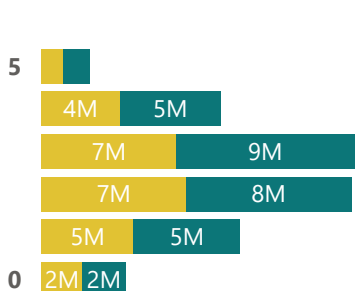
Revenue by Marital Status



Revenue by Income Group



Revenue by Dependent  
Count



Revenue by Education Level

