

# Credit Card Transaction Report

Q4 Q2 Q3 Q1

F M

Blue Gold Platinum Silver

week\_start\_date  
All

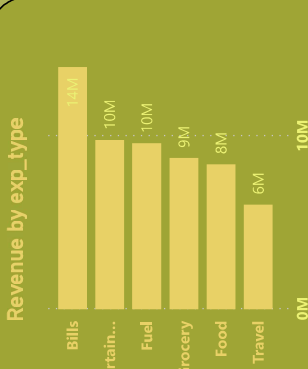
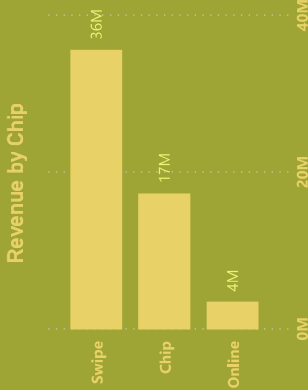
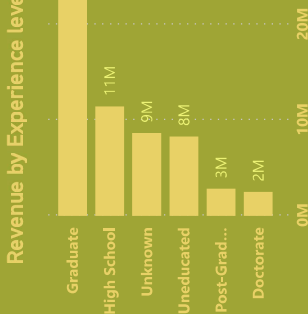
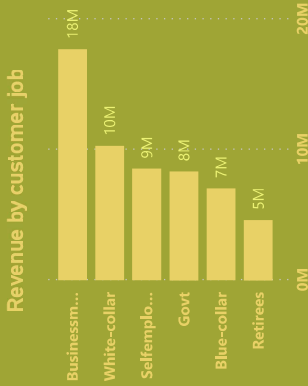
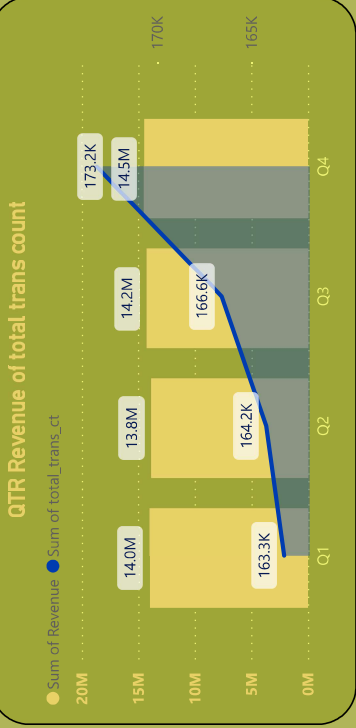
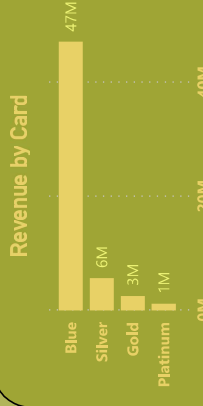
REVENUE  
56.52M

TOTAL INTEREST  
7.98M

AMOUNT  
46M

COUNT  
667K

card_category	Sum of Revenue	Sum of total_trans_amt	Sum of interest_ear
Blue	4,71,88,611.62	37840749	66,14,17
Silver	56,59,108.98	4647596	8,21,92
Gold	25,33,682.16	2091362	3,84,75
Platinum	11,35,608.05	953314	1,61,62
Total	5,65,17,010.81	45533021	79,82,47



Revenue by Chip

# Credit Card Customers Report

REVENUE  
56.52M

Income  
588M

CSS  
3.2

Q4 Q2 Q3 Q1

Blue

Gold

Platinum

Silver

Swipe Online Chip

M

F

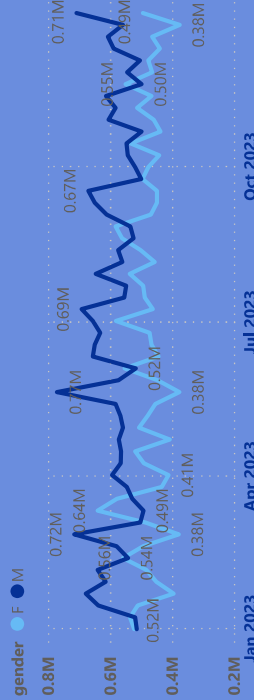
25.59M

week\_start\_date

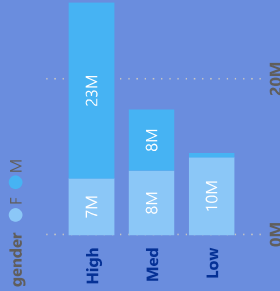
All

customer_job	Sum of Revenue	Sum of interest_earned	Sum of income	total trans
Businessman	1,76,97,472.01	25,84,604.01	190350431	14538883
White-collar	1,02,83,123.92	14,64,690.92	105618475	8359688
Govt	83,35,533.84	11,82,230.84	90834727	6701573
Selfemployed	85,42,826.40	11,41,510.40	77659931	6640301
Blue-collar	70,40,606.42	9,67,751.42	73516911	5602930
Retirees	46,17,448.22	6,41,692.22	49619308	3689646
Total	5,65,17,010.81	79,82,479.81	587599783	45532023

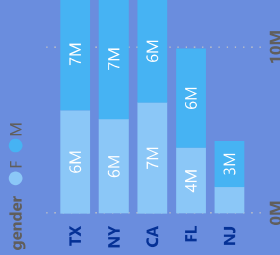
Revenue by Week



Revenue by Income Grp



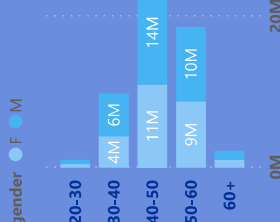
Top 5 States



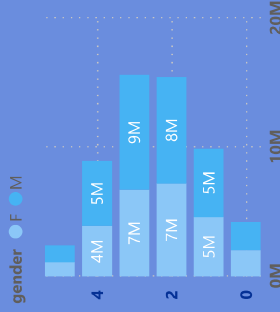
Revenue By Marital Status



Revenue by Age Grp



Revenue by Dependent



Revenue by Education level

