

Tourism Receipts Report

Prepared by : K.S.ABISHEK

***203 Countries were given in dataset**

***172 Countries were analyzed by this script without errors**

***31 Countries were not analyzed by this script.**

***The names of those countries are attested at**

the last page of this auto-generated PDF

***Prepared by a student from Sri Sairam Engineering College**

Please do not duplicate script entirely or claim it as yours

Dashboard for this project has also been hosted at novypro

Please check out the PowerBi dashboard for more details

Disclaimer :

***Numbers are not in desired format due to unsolvable errors**

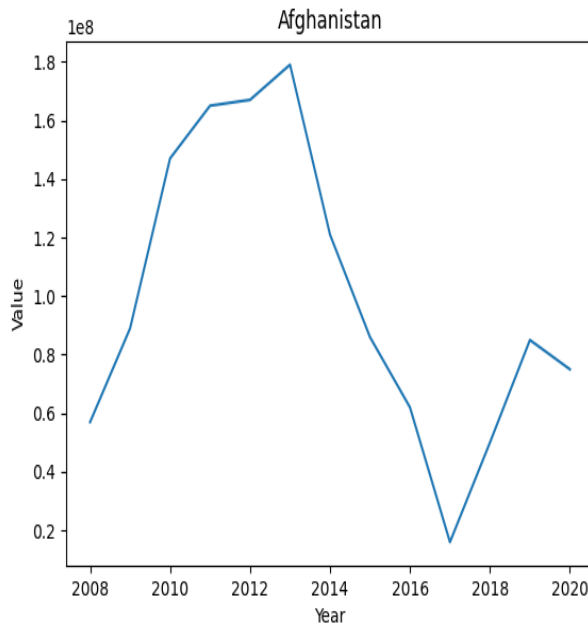
***Recursive function does not reach limit of recursion (<995 calls)**

***Script takes at least 60 seconds to run**

***If executed outside of a private directory, parent directory is cluttered**

***Kindly run in a separate folder and do not claim it as your own**

Tourism Report for Afahanistan



The stats for Afghanistan is as follows:

* The average income from Tourism from 2008 to 2020 is : 99923076.92307693

*The current population of this country is 26023100

*The highest income from Tourism stands at 179000000.0

*The lowest income from Tourism stands at 16000000.0

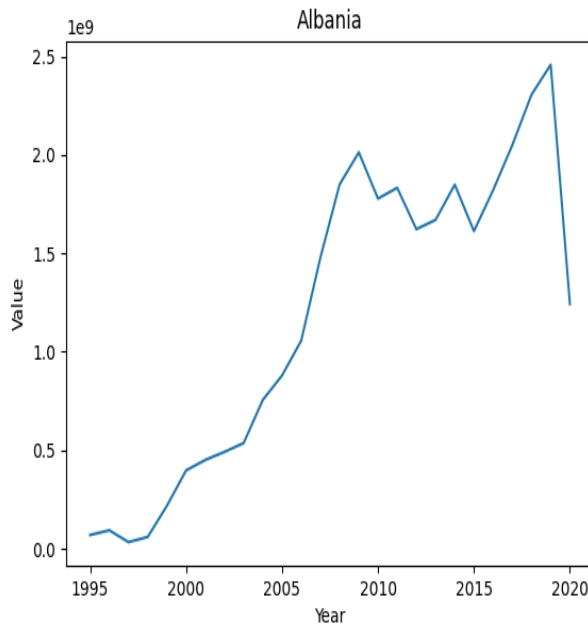
All the above mentioned values are in USD

The largest fall in income stands at -58000000.0

The deviation in income for every year is valued at 51333000.33192024

The variance stands at 2635076923076923.0

Tourism Report for Albania



The stats for Albania is as follows:

* The average income from Tourism from 1995 to 2020 is : 1178192307.6923077

*The current population of this country is 2895947

*The highest income from Tourism stands at 2458000000.0

*The lowest income from Tourism stands at 34000000.0

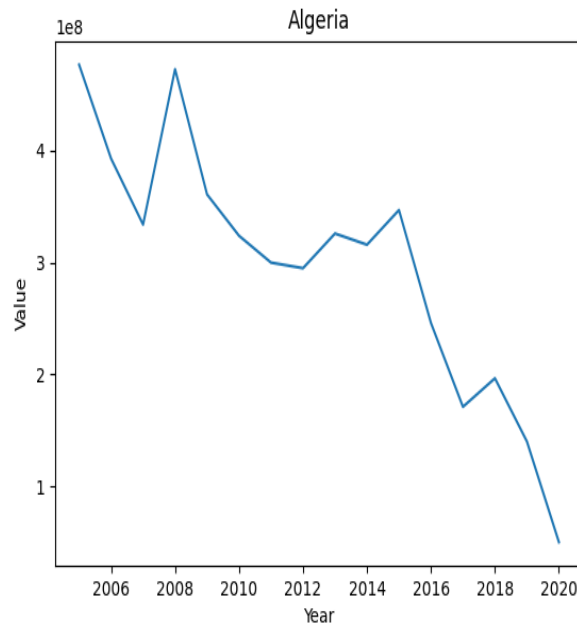
All the above mentioned values are in USD

The largest fall in income stands at -1215000000.0

The deviation in income for every year is valued at 784340386.272734

The variance stands at 6.151898415384616e+17

Tourism Report for Alaeria



The stats for Algeria is as follows:

* The average income from Tourism from 2005 to 2020 is : 296843750.0

*The current population of this country is 38700000

*The highest income from Tourism stands at 477000000.0

*The lowest income from Tourism stands at 50000000.0

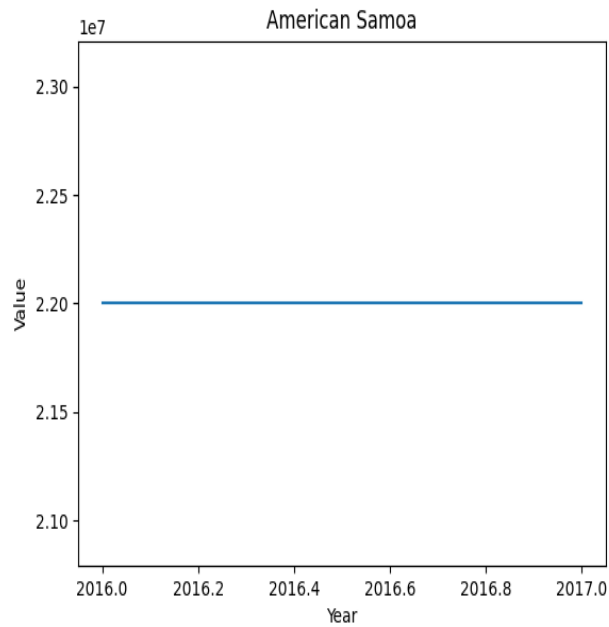
All the above mentioned values are in USD

The largest fall in income stands at -112000000.0

The deviation in income for every year is valued at 114523901.25355202

The variance stands at 1.3115723958333334e+16

Tourism Report for American Samoa



The stats for American Samoa is as follows:

- * The average income from Tourism from 2016 to 2017 is : 22000000.0
- *The current population of this country is 55519
- *The highest income from Tourism stands at 22000000.0
- *The lowest income from Tourism stands at 22000000.0

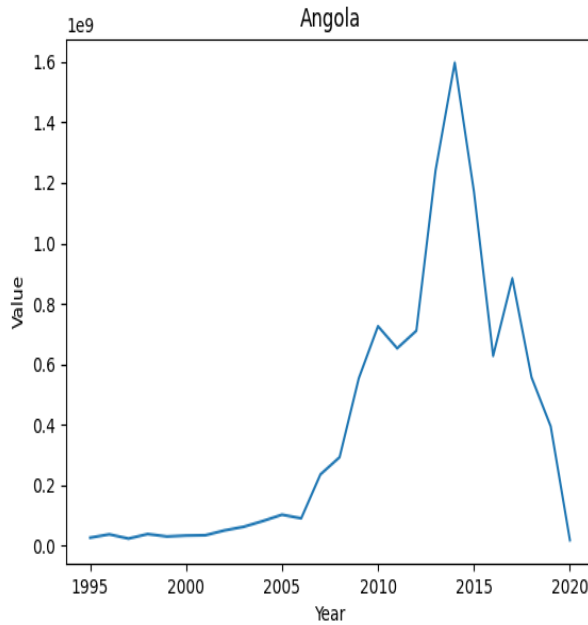
All the above mentioned values are in USD

The largest fall in income stands at 0.0

The deviation in income for every year is valued at 0.0

The variance stands at 0.0

Tourism Report for Angola



The stats for Angola is as follows:

* The average income from Tourism from 1995 to 2020 is : 395500000.0

*The current population of this country is 24383301

*The highest income from Tourism stands at 1597000000.0

*The lowest income from Tourism stands at 19000000.0

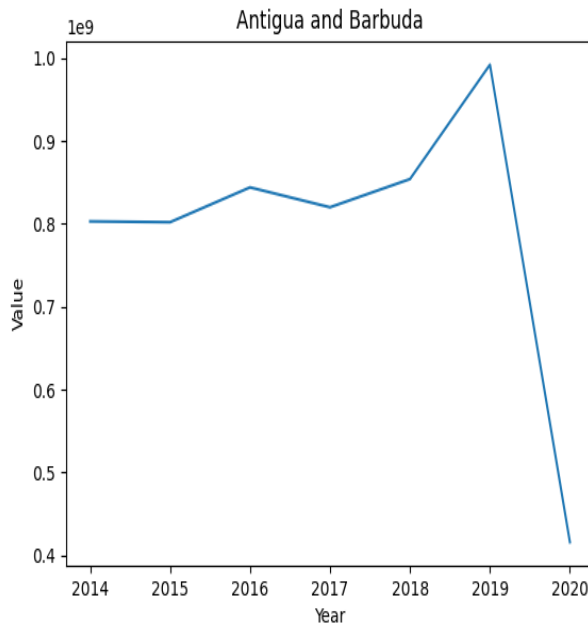
All the above mentioned values are in USD

The largest fall in income stands at -543000000.0

The deviation in income for every year is valued at 446521779.98391074

The variance stands at 1.993817e+17

Tourism Report for Antigua and Barbuda



The stats for Antigua and Barbuda is as follows:

* The average income from Tourism from 2014 to 2020 is : 790142857.1428572

*The current population of this country is 86295

*The highest income from Tourism stands at 992000000.0

*The lowest income from Tourism stands at 416000000.0

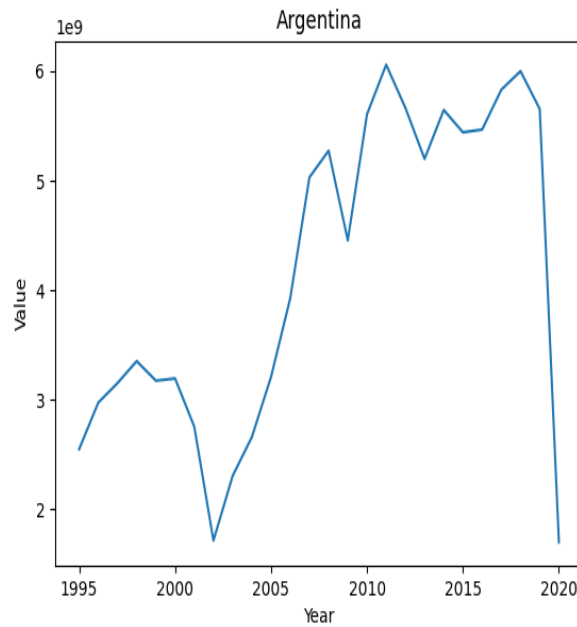
All the above mentioned values are in USD

The largest fall in income stands at -576000000.0

The deviation in income for every year is valued at 177437715.43035278

The variance stands at 3.1484142857142856e+16

Tourism Report for Argentina



The stats for Argentina is as follows:

* The average income from Tourism from 1995 to 2020 is : 4153692307.6923075

*The current population of this country is 42669500

*The highest income from Tourism stands at 6058000000.0

*The lowest income from Tourism stands at 1702000000.0

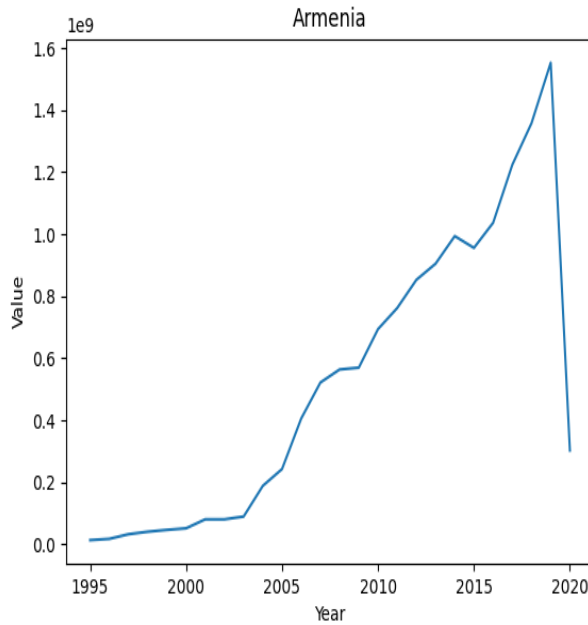
All the above mentioned values are in USD

The largest fall in income stands at -3952000000.0

The deviation in income for every year is valued at 1459684562.341625

The variance stands at 2.1306790215384614e+18

Tourism Report for Armenia



The stats for Armenia is as follows:

* The average income from Tourism from 1995 to 2020 is : 522692307.6923077

*The current population of this country is 3009800

*The highest income from Tourism stands at 1553000000.0

*The lowest income from Tourism stands at 14000000.0

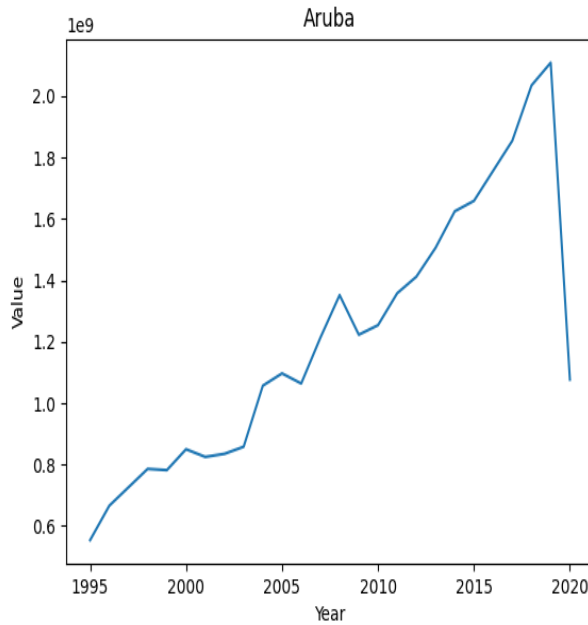
All the above mentioned values are in USD

The largest fall in income stands at -1250000000.0

The deviation in income for every year is valued at 470460860.7933943

The variance stands at 2.2133342153846154e+17

Tourism Report for Aruba



The stats for Aruba is as follows:

* The average income from Tourism from 1995 to 2020 is : 1212907691.36869

*The current population of this country is 101484

*The highest income from Tourism stands at 2109000000.0

*The lowest income from Tourism stands at 554000000.0

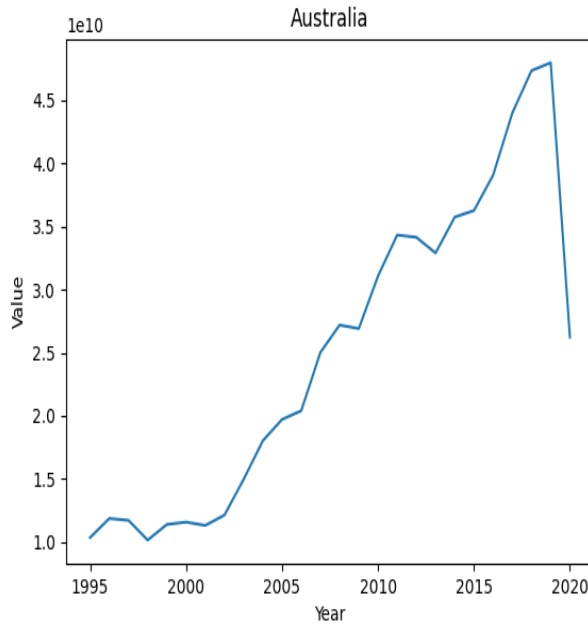
All the above mentioned values are in USD

The largest fall in income stands at -1032000000.0

The deviation in income for every year is valued at 433183387.6351296

The variance stands at 1.876478473230469e+17

Tourism Report for Australia



The stats for Australia is as follows:

* The average income from Tourism from 1995 to 2020 is : 25070730769.23077

*The current population of this country is 23696900

*The highest income from Tourism stands at 47953000000.0

*The lowest income from Tourism stands at 10169000000.0

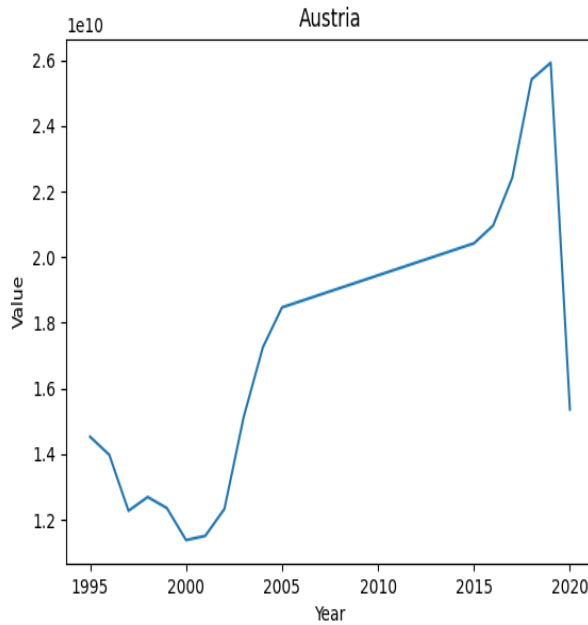
All the above mentioned values are in USD

The largest fall in income stands at -21719000000.0

The deviation in income for every year is valued at 12329322974.30055

The variance stands at 1.520122050046154e+20

Tourism Report for Austria



The stats for Austria is as follows:

* The average income from Tourism from 1995 to 2020 is : 16613117647.058823

*The current population of this country is 8527230

*The highest income from Tourism stands at 25924000000.0

*The lowest income from Tourism stands at 11382000000.0

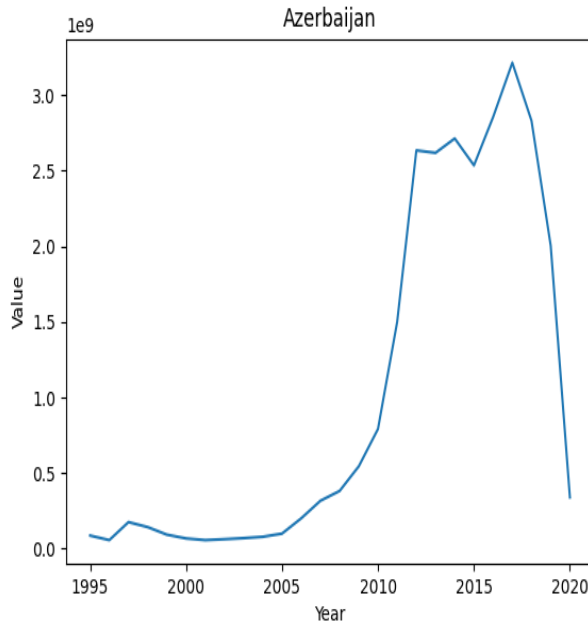
All the above mentioned values are in USD

The largest fall in income stands at -10562000000.0

The deviation in income for every year is valued at 4836330231.724682

The variance stands at 2.339009011029412e+19

Tourism Report for Azerbaijan



The stats for Azerbaijan is as follows:

* The average income from Tourism from 1995 to 2020 is : 1018196152.9071516

*The current population of this country is 9552500

*The highest income from Tourism stands at 3214000000.0

*The lowest income from Tourism stands at 57000000.0

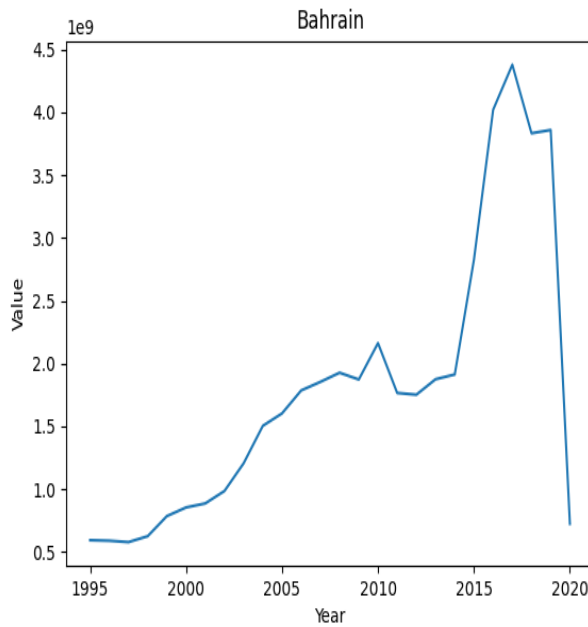
All the above mentioned values are in USD

The largest fall in income stands at -1664099975.58594

The deviation in income for every year is valued at 1180006460.3463075

The variance stands at 1.392415246459022e+18

Tourism Report for Bahrain



The stats for Bahrain is as follows:

* The average income from Tourism from 1995 to 2020 is : 1798576923.0769231

*The current population of this country is 1316500

*The highest income from Tourism stands at 4380000000.0

*The lowest income from Tourism stands at 578000000.0

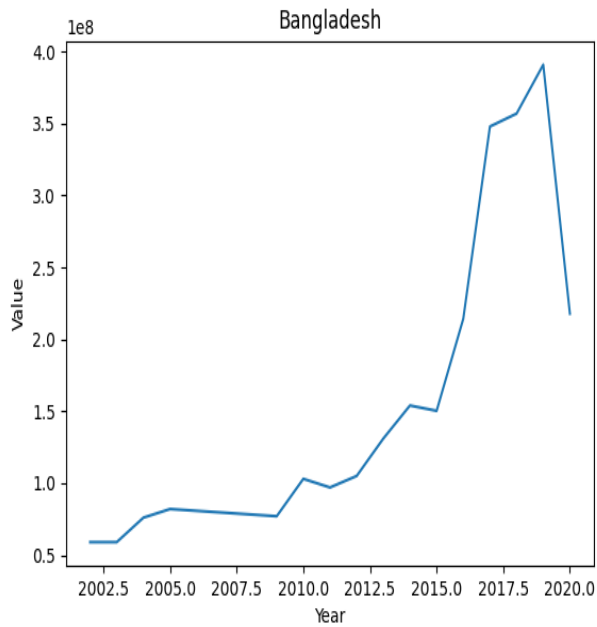
All the above mentioned values are in USD

The largest fall in income stands at -3136000000.0

The deviation in income for every year is valued at 1132465352.1614485

The variance stands at 1.2824777738461537e+18

Tourism Report for Bangladesh



The stats for Bangladesh is as follows:

* The average income from Tourism from 2002 to 2020 is : 163843750.0

*The current population of this country is 157486000

*The highest income from Tourism stands at 391000000.0

*The lowest income from Tourism stands at 59000000.0

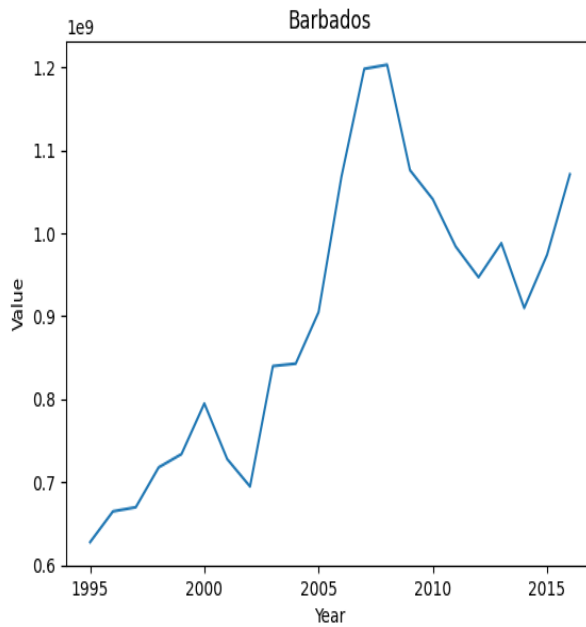
All the above mentioned values are in USD

The largest fall in income stands at -173100006.103516

The deviation in income for every year is valued at 111122634.64012173

The variance stands at 1.234823992936198e+16

Tourism Report for Barbados



The stats for Barbados is as follows:

* The average income from Tourism from 1995 to 2016 is : 894590909.0909091

*The current population of this country is 285000

*The highest income from Tourism stands at 1203000000.0

*The lowest income from Tourism stands at 628000000.0

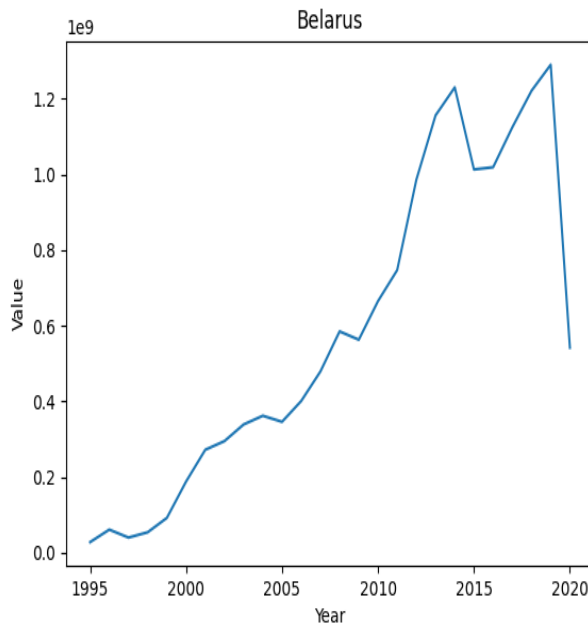
All the above mentioned values are in USD

The largest fall in income stands at -127000000.0

The deviation in income for every year is valued at 175006573.77881798

The variance stands at 3.0627300865800864e+16

Tourism Report for Belarus



The stats for Belarus is as follows:

* The average income from Tourism from 1995 to 2020 is : 580711538.4615384

*The current population of this country is 9475100

*The highest income from Tourism stands at 1290000000.0

*The lowest income from Tourism stands at 28000000.0

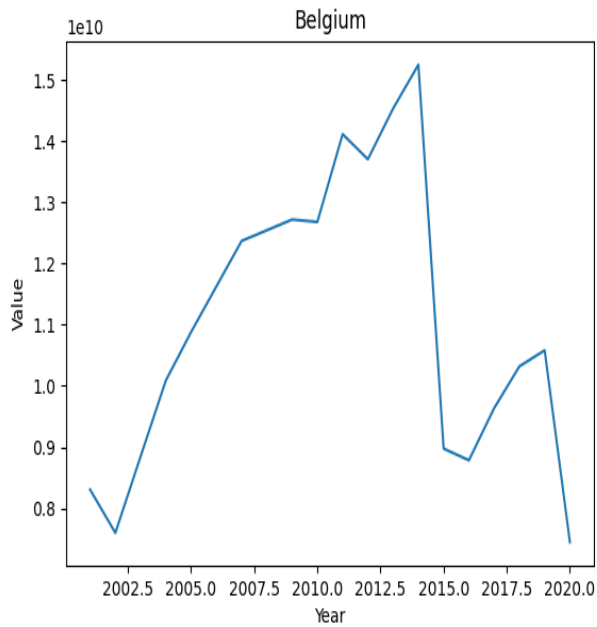
All the above mentioned values are in USD

The largest fall in income stands at -748000000.0

The deviation in income for every year is valued at 422397115.83004266

The variance stands at 1.7841932346153846e+17

Tourism Report for Belaium



The stats for Belgium is as follows:

* The average income from Tourism from 2001 to 2020 is : 10971315789.473684

*The current population of this country is 11225469

*The highest income from Tourism stands at 15249000000.0

*The lowest income from Tourism stands at 7447000000.0

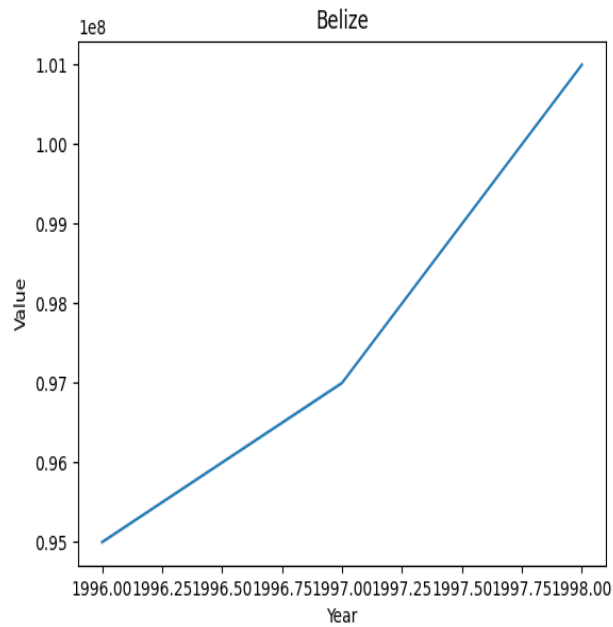
All the above mentioned values are in USD

The largest fall in income stands at -6274000000.0

The deviation in income for every year is valued at 2404012387.947181

The variance stands at 5.779275561403509e+18

Tourism Report for Belize



The stats for Belize is as follows:

* The average income from Tourism from 1996 to 1998 is : 97666666.66666667

*The current population of this country is 349728

*The highest income from Tourism stands at 101000000.0

*The lowest income from Tourism stands at 95000000.0

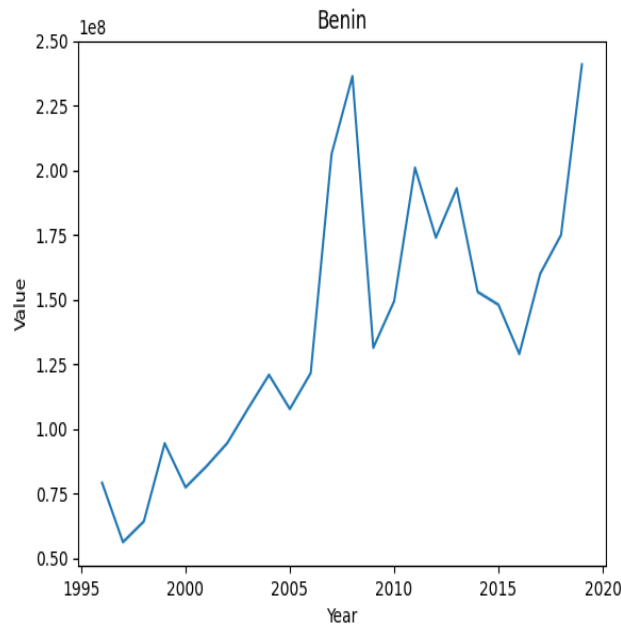
All the above mentioned values are in USD

The largest fall in income stands at 2000000.0

The deviation in income for every year is valued at 3055050.4633038933

The variance stands at 933333333333.334

Tourism Report for Benin



The stats for Benin is as follows:

* The average income from Tourism from 1996 to 2019 is : 137781665.96094766

*The current population of this country is 9988068

*The highest income from Tourism stands at 240860000.610352

*The lowest income from Tourism stands at 56200000.7629395

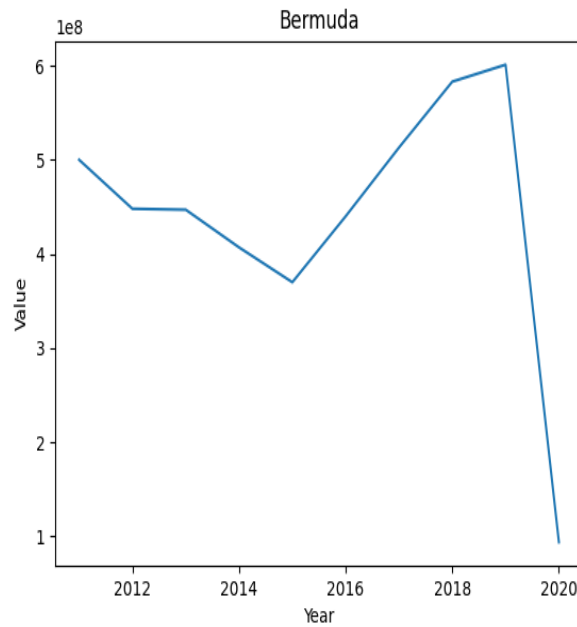
All the above mentioned values are in USD

The largest fall in income stands at -104999999.99999999

The deviation in income for every year is valued at 52694024.53002242

The variance stands at 2776660221170604.5

Tourism Report for Bermuda



The stats for Bermuda is as follows:

* The average income from Tourism from 2011 to 2020 is : 440300000.0

*The current population of this country is 64237

*The highest income from Tourism stands at 601000000.0

*The lowest income from Tourism stands at 94000000.0

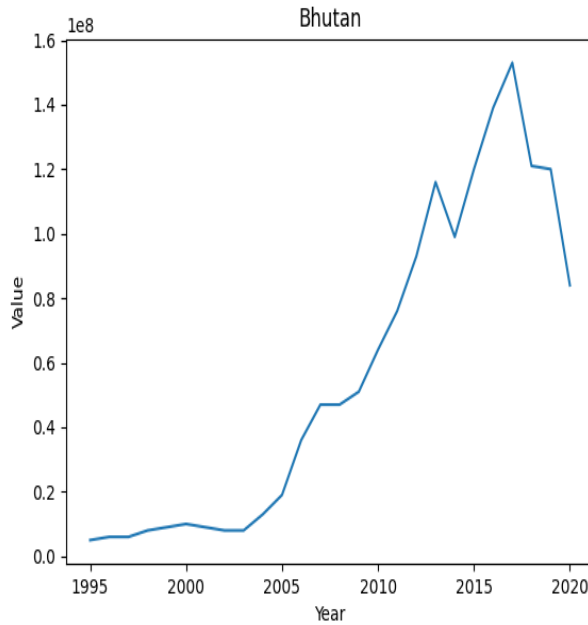
All the above mentioned values are in USD

The largest fall in income stands at -507000000.0

The deviation in income for every year is valued at 141859124.1729312

The variance stands at 2.012401111111111e+16

Tourism Report for Bhutan



The stats for Bhutan is as follows:

* The average income from Tourism from 1995 to 2020 is : 56423076.92307692

*The current population of this country is 755030

*The highest income from Tourism stands at 153000000.0

*The lowest income from Tourism stands at 5000000.0

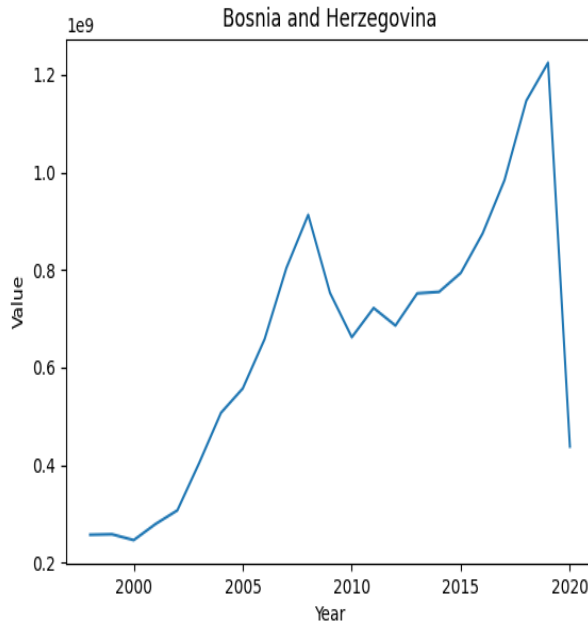
All the above mentioned values are in USD

The largest fall in income stands at -36000000.0

The deviation in income for every year is valued at 49650114.26123656

The variance stands at 2465133846153846.0

Tourism Report for Bosnia and Herzegovina



The stats for Bosnia and Herzegovina is as follows:

* The average income from Tourism from 1998 to 2020 is : 651434782.6086956

*The current population of this country is 3791622

*The highest income from Tourism stands at 1225000000.0

*The lowest income from Tourism stands at 246000000.0

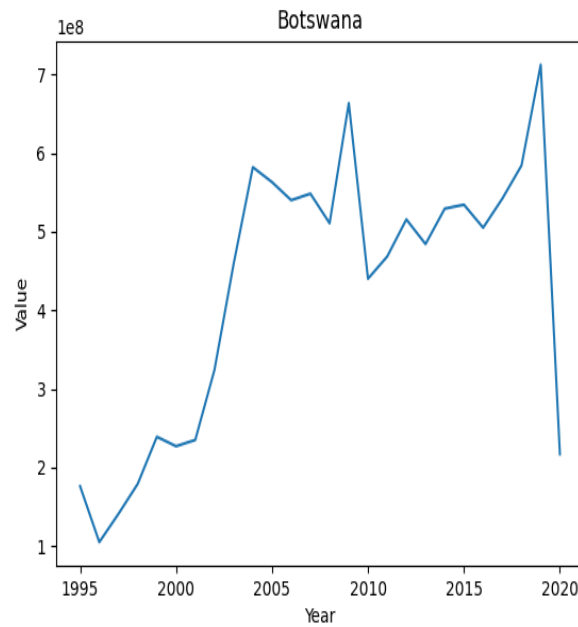
All the above mentioned values are in USD

The largest fall in income stands at -787000000.0

The deviation in income for every year is valued at 282303161.6875982

The variance stands at 7.969507509881422e+16

Tourism Report for Botswana



The stats for Botswana is as follows:

* The average income from Tourism from 1995 to 2020 is : 424038845.3556942

*The current population of this country is 2024904

*The highest income from Tourism stands at 712400024.414063

*The lowest income from Tourism stands at 105000000.0

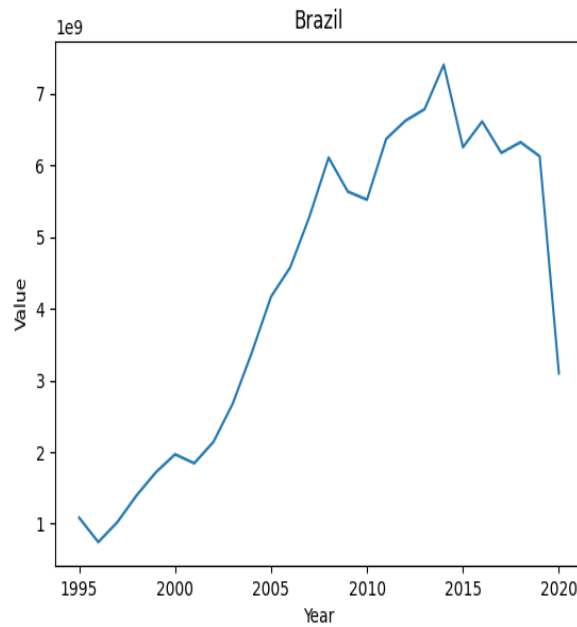
All the above mentioned values are in USD

The largest fall in income stands at -495400024.414063

The deviation in income for every year is valued at 175629261.73007146

The variance stands at 3.084563757584994e+16

Tourism Report for Brazil



The stats for Brazil is as follows:

* The average income from Tourism from 1995 to 2020 is : 4271384615.3846154

*The current population of this country is 203586000

*The highest income from Tourism stands at 7405000000.0

*The lowest income from Tourism stands at 744000000.0

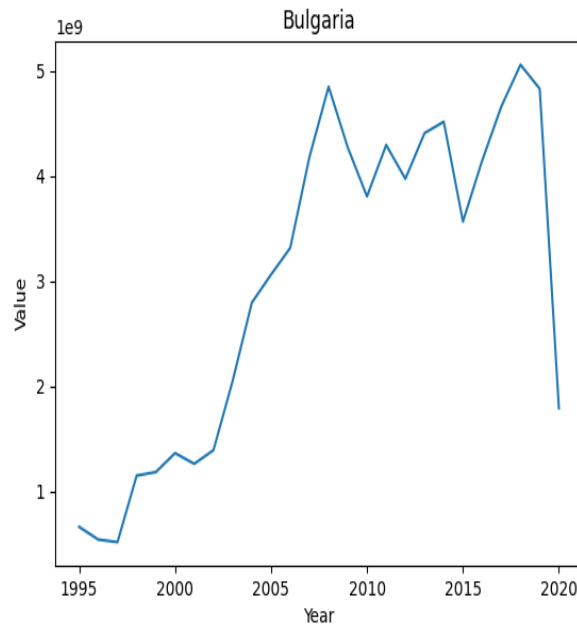
All the above mentioned values are in USD

The largest fall in income stands at -3028000000.0

The deviation in income for every year is valued at 2218441436.2686806

The variance stands at 4.921482406153846e+18

Tourism Report for Bulgaria



The stats for Bulgaria is as follows:

* The average income from Tourism from 1995 to 2020 is : 2987538461.5384617

*The current population of this country is 7245677

*The highest income from Tourism stands at 5061000000.0

*The lowest income from Tourism stands at 517000000.0

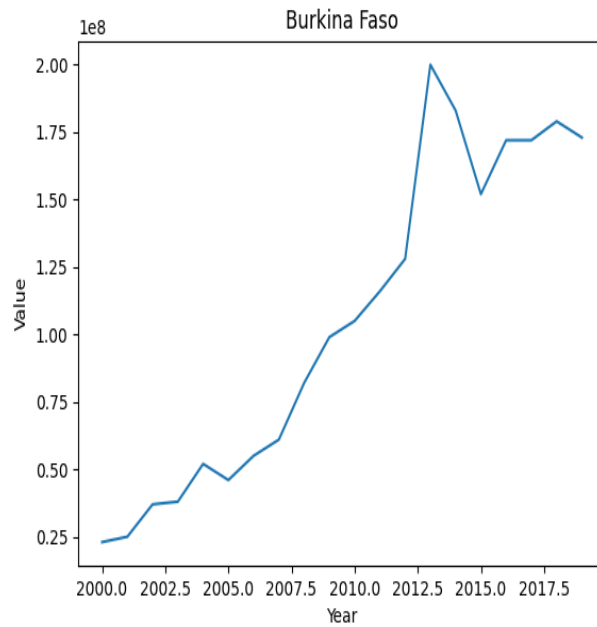
All the above mentioned values are in USD

The largest fall in income stands at -3040000000.0

The deviation in income for every year is valued at 1564800542.7087307

The variance stands at 2.4486007384615383e+18

Tourism Report for Burkina Faso



The stats for Burkina Faso is as follows:

* The average income from Tourism from 2000 to 2019 is : 104900000.0

*The current population of this country is 17322796

*The highest income from Tourism stands at 200000000.0

*The lowest income from Tourism stands at 23000000.0

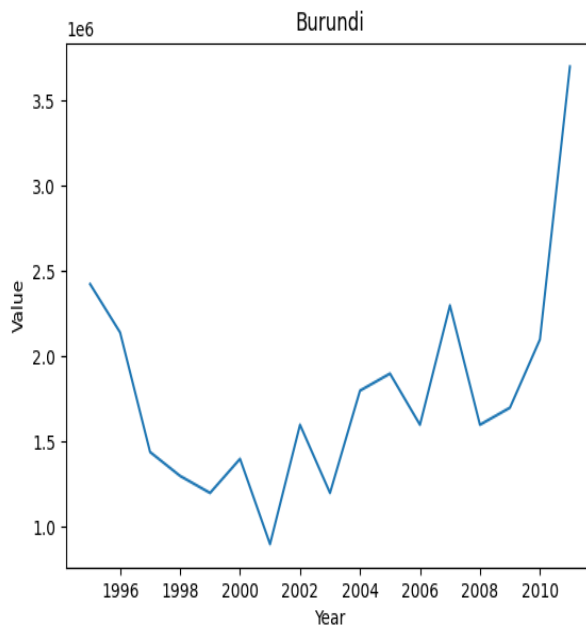
All the above mentioned values are in USD

The largest fall in income stands at -31000000.0

The deviation in income for every year is valued at 60945963.98709097

The variance stands at 3714410526315789.5

Tourism Report for Burundi



The stats for Burundi is as follows:

* The average income from Tourism from 1995 to 2011 is : 1782732.1781831637

*The current population of this country is 9530434

*The highest income from Tourism stands at 3700000.04768372

*The lowest income from Tourism stands at 899999.976158142

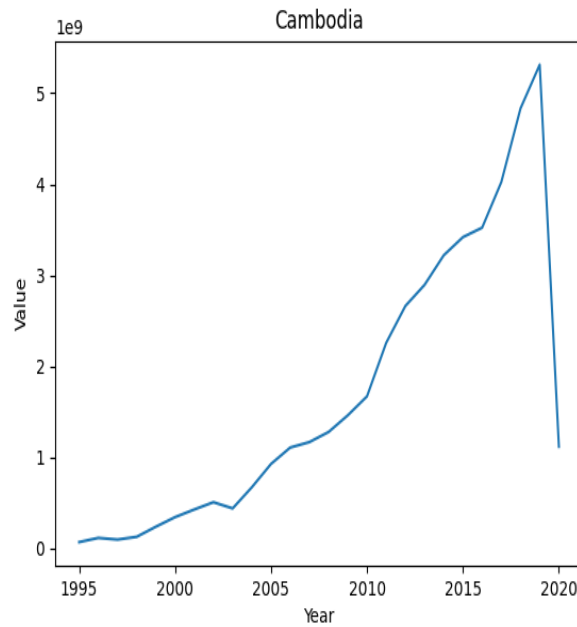
All the above mentioned values are in USD

The largest fall in income stands at -701309.2041015602

The deviation in income for every year is valued at 645253.7337365933

The variance stands at 416352380901.01434

Tourism Report for Cambodia



The stats for Cambodia is as follows:

* The average income from Tourism from 1995 to 2020 is : 1689961538.4615386

*The current population of this country is 15184116

*The highest income from Tourism stands at 5312000000.0

*The lowest income from Tourism stands at 71000000.0

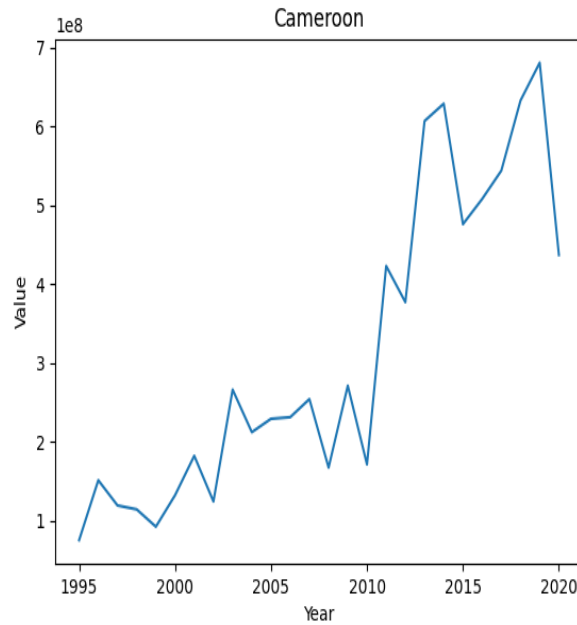
All the above mentioned values are in USD

The largest fall in income stands at -4193000000.0

The deviation in income for every year is valued at 1563822943.450293

The variance stands at 2.4455421984615383e+18

Tourism Report for Cameroon



The stats for Cameroon is as follows:

* The average income from Tourism from 1995 to 2020 is : 311730769.2307692

*The current population of this country is 20386799

*The highest income from Tourism stands at 681000000.0

*The lowest income from Tourism stands at 75000000.0

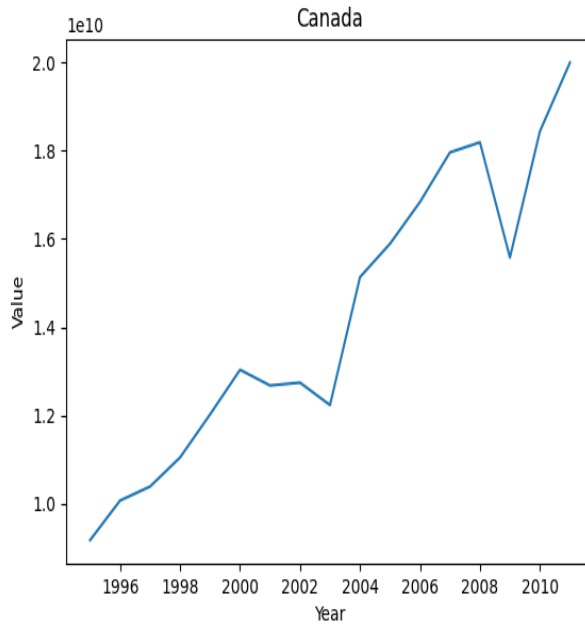
All the above mentioned values are in USD

The largest fall in income stands at -244000000.0

The deviation in income for every year is valued at 194023206.38362983

The variance stands at 3.7645004615384616e+16

Tourism Report for Canada



The stats for Canada is as follows:

* The average income from Tourism from 1995 to 2011 is : 14202117647.058823

*The current population of this country is 35540419

*The highest income from Tourism stands at 19994000000.0

*The lowest income from Tourism stands at 9176000000.0

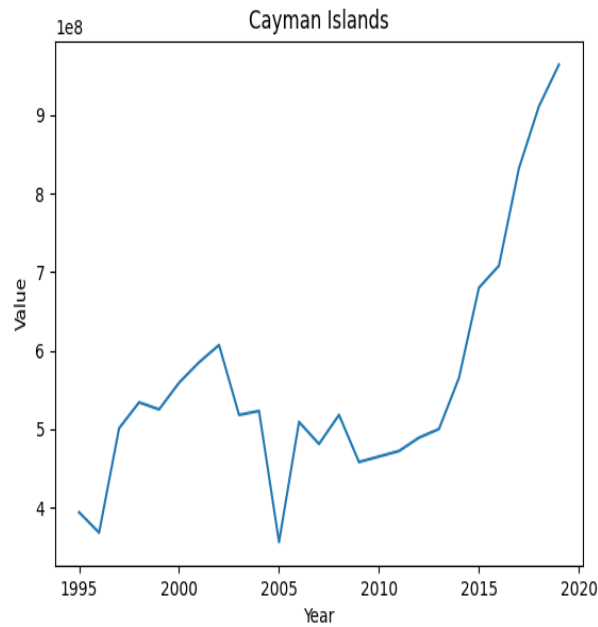
All the above mentioned values are in USD

The largest fall in income stands at -2610000000.0

The deviation in income for every year is valued at 3310117235.128405

The variance stands at 1.0956876110294118e+19

Tourism Report for Cayman Islands



The stats for Cayman Islands is as follows:

* The average income from Tourism from 1995 to 2019 is : 560880000.0

*The current population of this country is 55456

*The highest income from Tourism stands at 964000000.0

*The lowest income from Tourism stands at 356000000.0

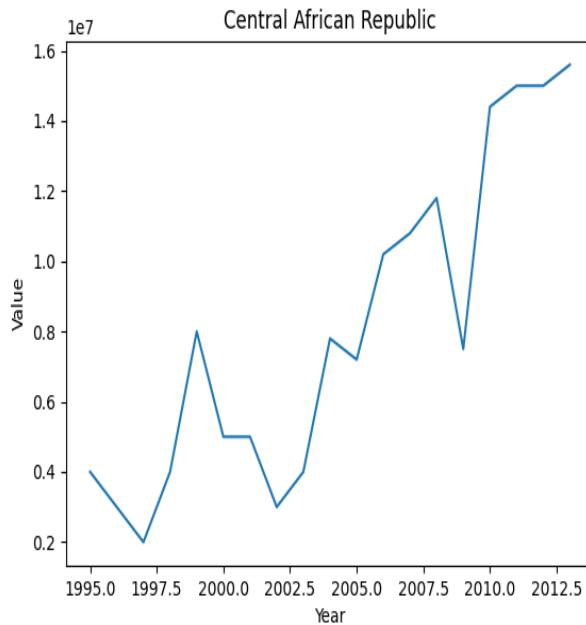
All the above mentioned values are in USD

The largest fall in income stands at -167000000.0

The deviation in income for every year is valued at 152822969.4777588

The variance stands at 2.335486e+16

Tourism Report for Central African Republic



The stats for Central African Republic is as follows:

* The average income from Tourism from 1995 to 2013 is : 8068421.062670258

*The current population of this country is 4709000

*The highest income from Tourism stands at 15600000.3814697

*The lowest income from Tourism stands at 2000000.0

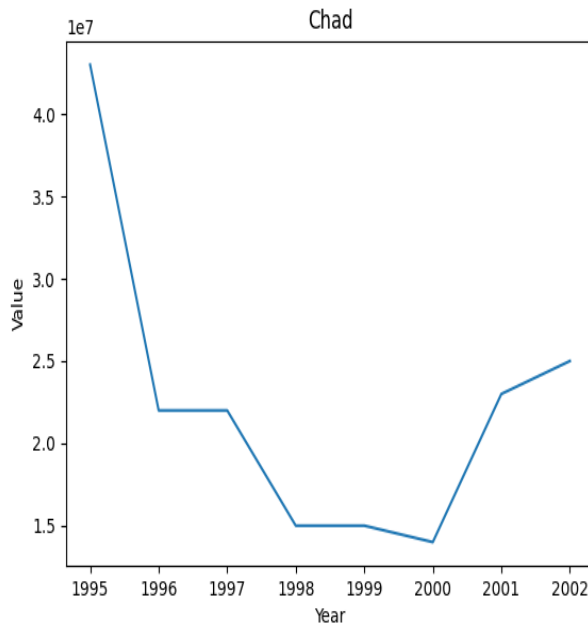
All the above mentioned values are in USD

The largest fall in income stands at -4300000.1907349005

The deviation in income for every year is valued at 4574573.783597252

The variance stands at 20926725301575.28

Tourism Report for Chad



The stats for Chad is as follows:

* The average income from Tourism from 1995 to 2002 is : 22375000.0

*The current population of this country is 13211000

*The highest income from Tourism stands at 43000000.0

*The lowest income from Tourism stands at 14000000.0

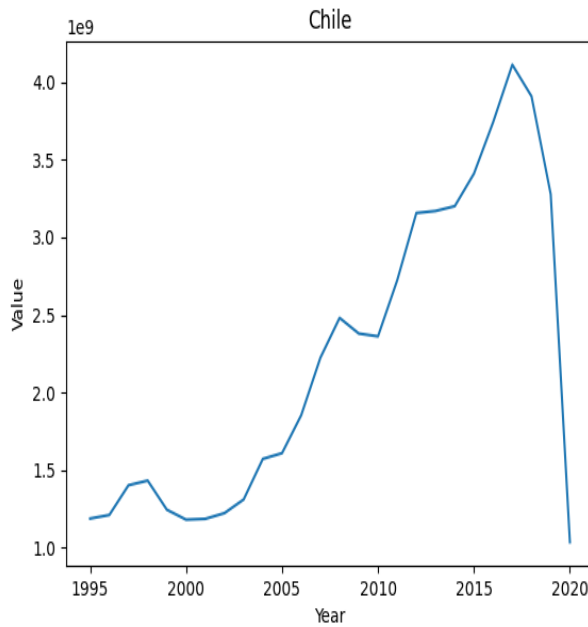
All the above mentioned values are in USD

The largest fall in income stands at -21000000.0

The deviation in income for every year is valued at 9349369.726656139

The variance stands at 87410714285714.28

Tourism Report for Chile



The stats for Chile is as follows:

* The average income from Tourism from 1995 to 2020 is : 2215038461.5384617

*The current population of this country is 17819054

*The highest income from Tourism stands at 4115000000.0

*The lowest income from Tourism stands at 1034000000.0

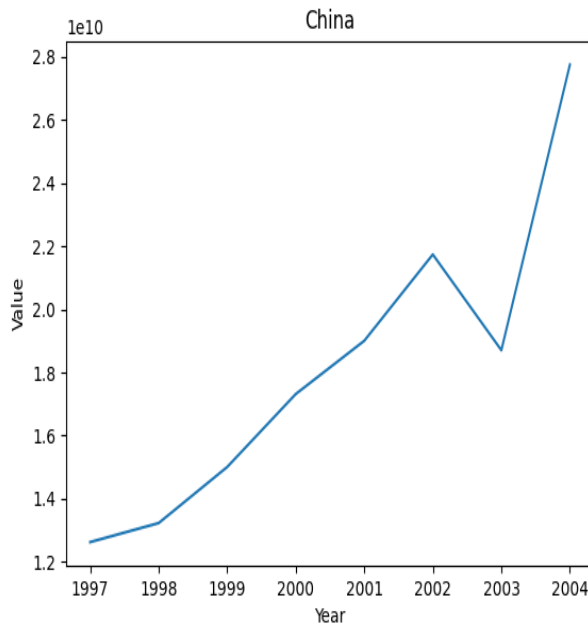
All the above mentioned values are in USD

The largest fall in income stands at -2245000000.0

The deviation in income for every year is valued at 1001823995.7505202

The variance stands at 1.0036513184615384e+18

Tourism Report for China



The stats for China is as follows:

* The average income from Tourism from 1997 to 2004 is : 18173625000.0

*The current population of this country is 1367110000

*The highest income from Tourism stands at 27755000000.0

*The lowest income from Tourism stands at 12626000000.0

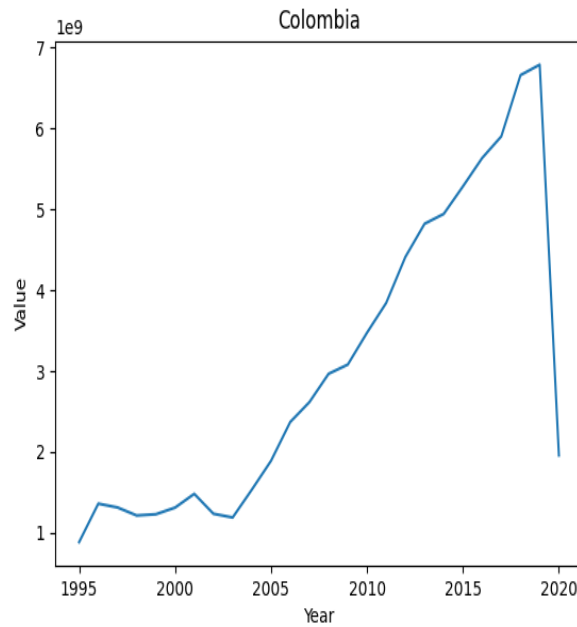
All the above mentioned values are in USD

The largest fall in income stands at -3035000000.0

The deviation in income for every year is valued at 4949816531.592719

The variance stands at 2.4500683696428573e+19

Tourism Report for Colombia



The stats for Colombia is as follows:

* The average income from Tourism from 1995 to 2020 is : 3053269230.769231

*The current population of this country is 47907800

*The highest income from Tourism stands at 6784000000.0

*The lowest income from Tourism stands at 887000000.0

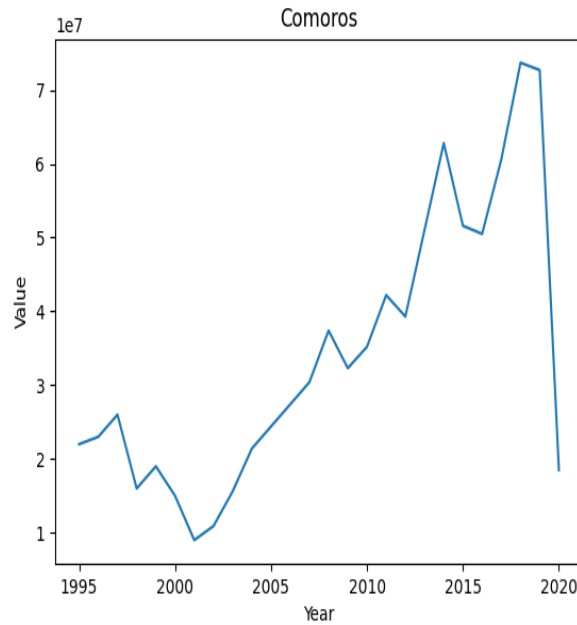
All the above mentioned values are in USD

The largest fall in income stands at -4825000000.0

The deviation in income for every year is valued at 1907505398.3188055

The variance stands at 3.6385768446153846e+18

Tourism Report for Comoros



The stats for Comoros is as follows:

* The average income from Tourism from 1995 to 2020 is : 33475999.603271488

*The current population of this country is 763952

*The highest income from Tourism stands at 73699996.9482422

*The lowest income from Tourism stands at 9000000.0

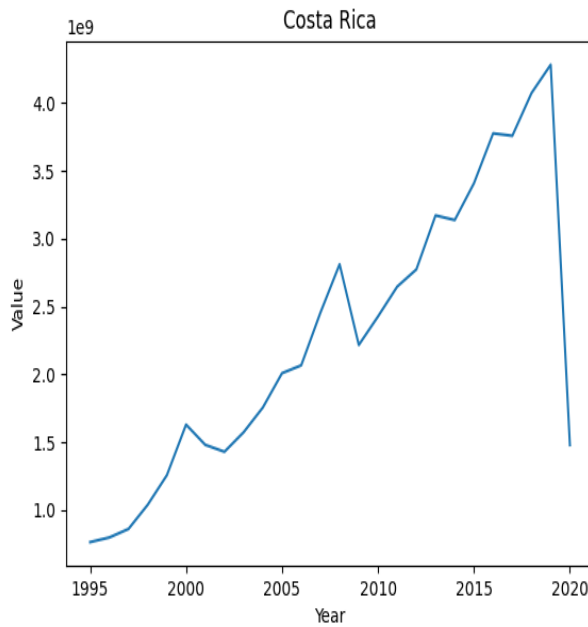
All the above mentioned values are in USD

The largest fall in income stands at -54199996.9482422

The deviation in income for every year is valued at 18908777.70131753

The variance stands at 357541874157843.0

Tourism Report for Costa Rica



The stats for Costa Rica is as follows:

* The average income from Tourism from 1995 to 2020 is : 2271692307.6923075

*The current population of this country is 4713168

*The highest income from Tourism stands at 4282000000.0

*The lowest income from Tourism stands at 763000000.0

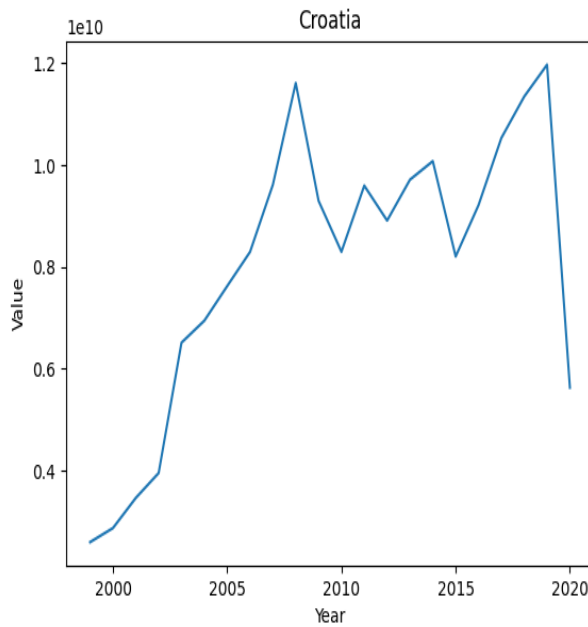
All the above mentioned values are in USD

The largest fall in income stands at -2803000000.0

The deviation in income for every year is valued at 1050559880.0346706

The variance stands at 1.1036760615384616e+18

Tourism Report for Croatia



The stats for Croatia is as follows:

* The average income from Tourism from 1999 to 2020 is : 8013856955.788352

*The current population of this country is 4267558

*The highest income from Tourism stands at 11974000000.0

*The lowest income from Tourism stands at 2595000000.0

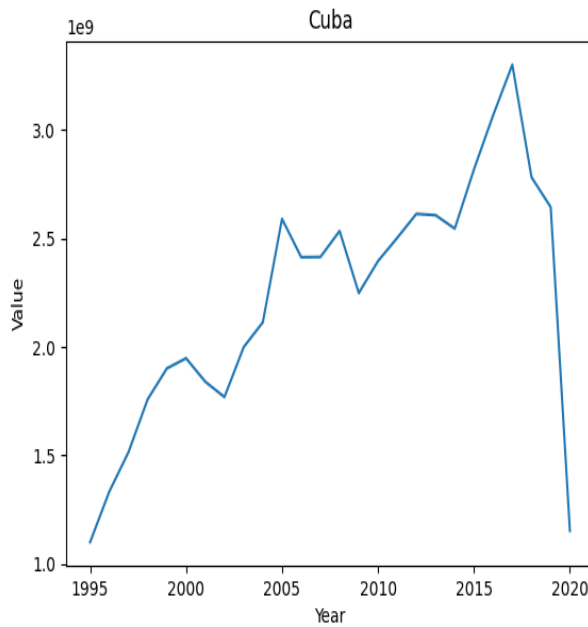
All the above mentioned values are in USD

The largest fall in income stands at -6342146972.65625

The deviation in income for every year is valued at 2800517033.464145

The variance stands at 7.842895654722815e+18

Tourism Report for Cuba



The stats for Cuba is as follows:

* The average income from Tourism from 1995 to 2020 is : 2227653846.1538463

*The current population of this country is 11210064

*The highest income from Tourism stands at 3302000000.0

*The lowest income from Tourism stands at 1100000000.0

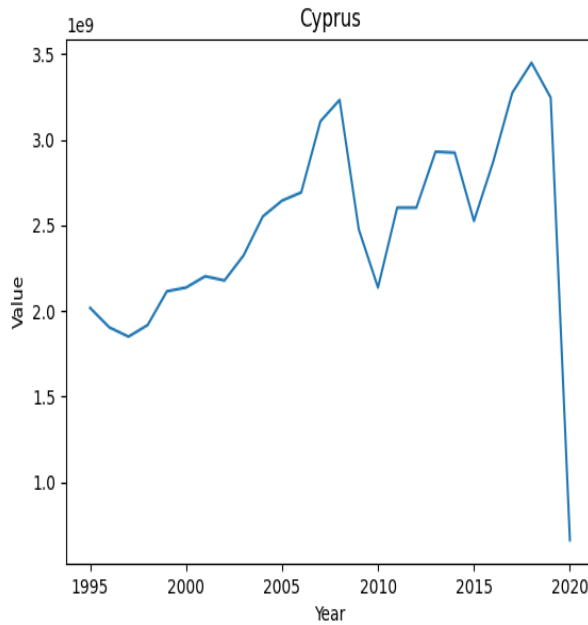
All the above mentioned values are in USD

The largest fall in income stands at -1493000000.0

The deviation in income for every year is valued at 567726972.5709845

The variance stands at 3.2231391538461536e+17

Tourism Report for Cyprus



The stats for Cyprus is as follows:

* The average income from Tourism from 1995 to 2020 is : 2483696298.452525

*The current population of this country is 858000

*The highest income from Tourism stands at 3449000000.0

*The lowest income from Tourism stands at 663000000.0

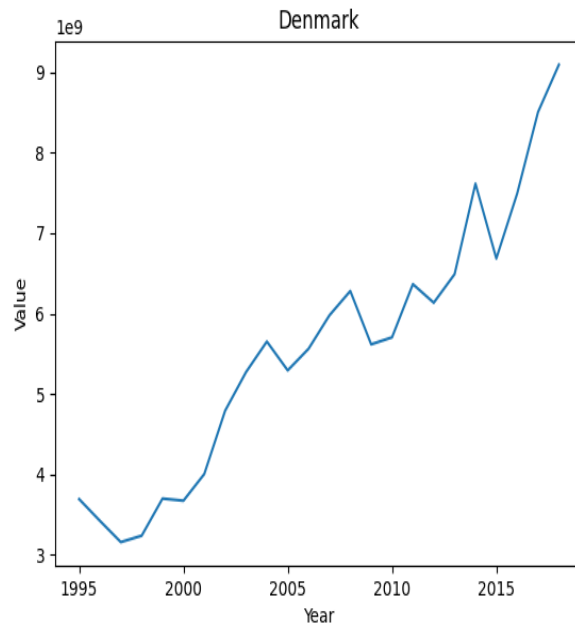
All the above mentioned values are in USD

The largest fall in income stands at -2582000000.0

The deviation in income for every year is valued at 596398761.1482011

The variance stands at 3.5569148229910906e+17

Tourism Report for Denmark



The stats for Denmark is as follows:

* The average income from Tourism from 1995 to 2018 is : 5559000000.0

*The current population of this country is 5655750

*The highest income from Tourism stands at 9097000000.0

*The lowest income from Tourism stands at 3156000000.0

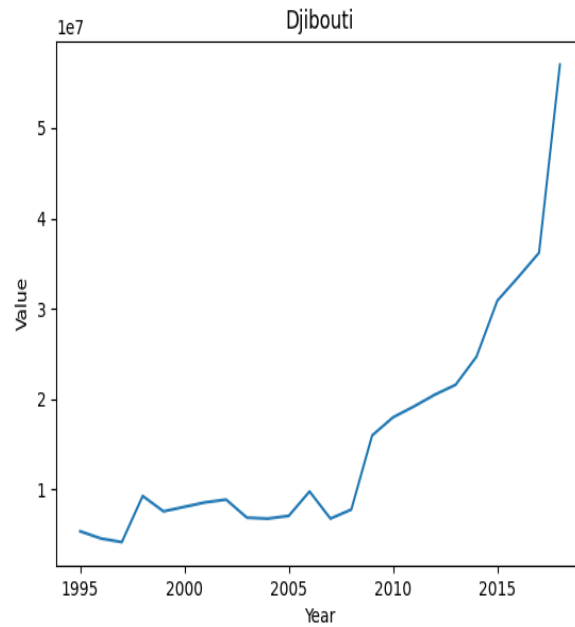
All the above mentioned values are in USD

The largest fall in income stands at -932000000.0

The deviation in income for every year is valued at 1648044902.3009052

The variance stands at 2.716052e+18

Tourism Report for Diibouti



The stats for Djibouti is as follows:

* The average income from Tourism from 1995 to 2018 is : 15812500.0

*The current population of this country is 886000

*The highest income from Tourism stands at 57000000.0

*The lowest income from Tourism stands at 4200000.0

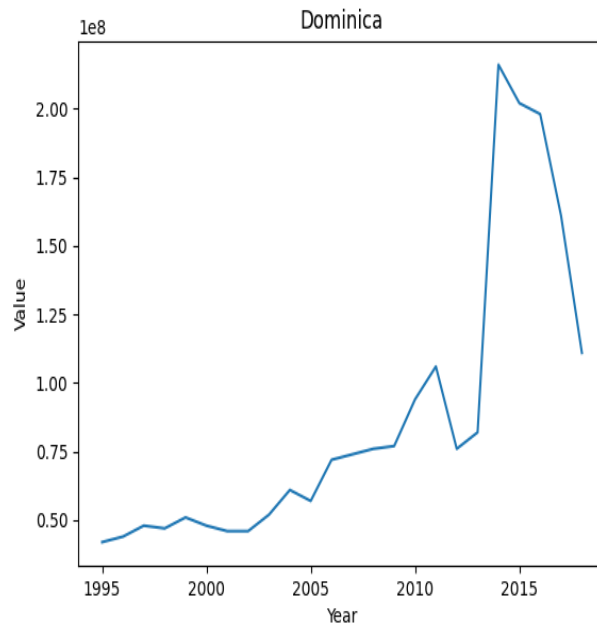
All the above mentioned values are in USD

The largest fall in income stands at -3000000.0

The deviation in income for every year is valued at 12954042.931103384

The variance stands at 167807228260869.56

Tourism Report for Dominica



The stats for Dominica is as follows:

* The average income from Tourism from 1995 to 2018 is : 86958333.33333333

*The current population of this country is 71293

*The highest income from Tourism stands at 216000000.0

*The lowest income from Tourism stands at 42000000.0

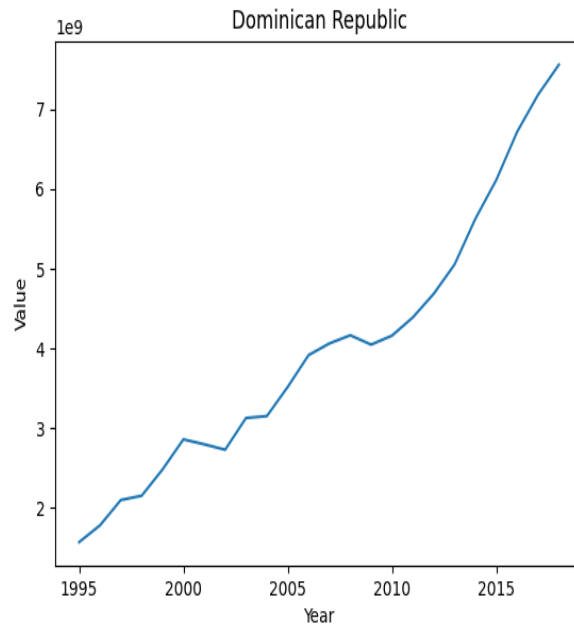
All the above mentioned values are in USD

The largest fall in income stands at -50000000.0

The deviation in income for every year is valued at 53318142.084681824

The variance stands at 2842824275362319.0

Tourism Report for Dominican Republic



The stats for Dominican Republic is as follows:

* The average income from Tourism from 1995 to 2018 is : 3998958333.3333335

*The current population of this country is 10378267

*The highest income from Tourism stands at 7561000000.0

*The lowest income from Tourism stands at 1571000000.0

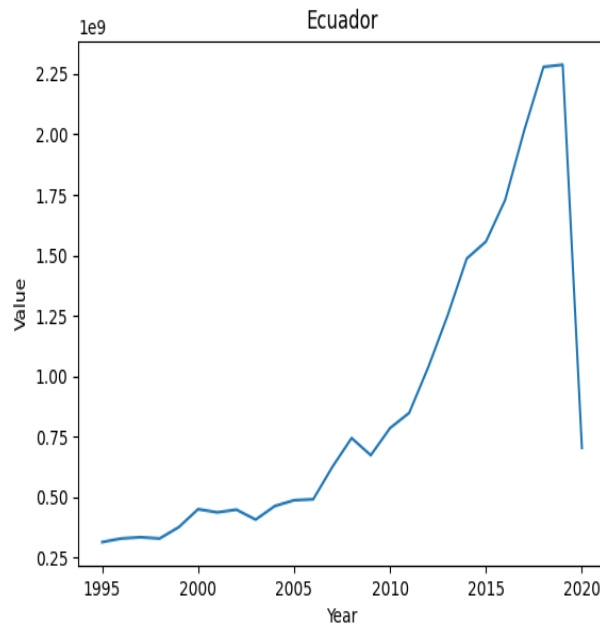
All the above mentioned values are in USD

The largest fall in income stands at -117000000.0

The deviation in income for every year is valued at 1685951994.7564309

The variance stands at 2.8424341286231885e+18

Tourism Report for Ecuador



The stats for Ecuador is as follows:

* The average income from Tourism from 1995 to 2020 is : 881153846.1538461

*The current population of this country is 15888900

*The highest income from Tourism stands at 2288000000.0

*The lowest income from Tourism stands at 315000000.0

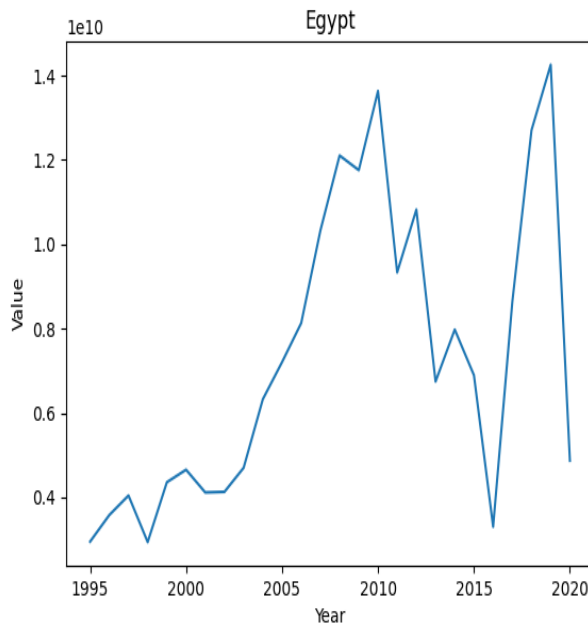
All the above mentioned values are in USD

The largest fall in income stands at -1583000000.0

The deviation in income for every year is valued at 627702075.3387831

The variance stands at 3.9400989538461536e+17

Tourism Report for Eavnt



The stats for Egypt is as follows:

* The average income from Tourism from 1995 to 2020 is : 7328538461.538462

*The current population of this country is 87668100

*The highest income from Tourism stands at 14256000000.0

*The lowest income from Tourism stands at 2942000000.0

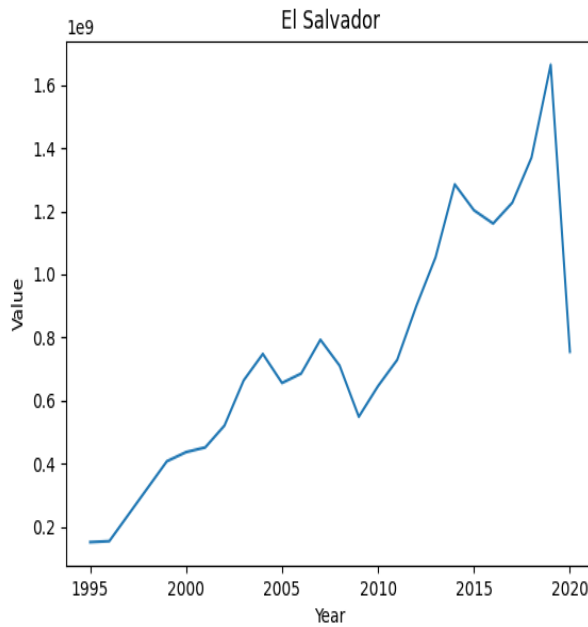
All the above mentioned values are in USD

The largest fall in income stands at -9382000000.0

The deviation in income for every year is valued at 3562696588.0441656

The variance stands at 1.2692806978461538e+19

Tourism Report for El Salvador



The stats for El Salvador is as follows:

* The average income from Tourism from 1995 to 2020 is : 788583333.3333334

*The current population of this country is 6401240

*The highest income from Tourism stands at 1664000000.0

*The lowest income from Tourism stands at 152000000.0

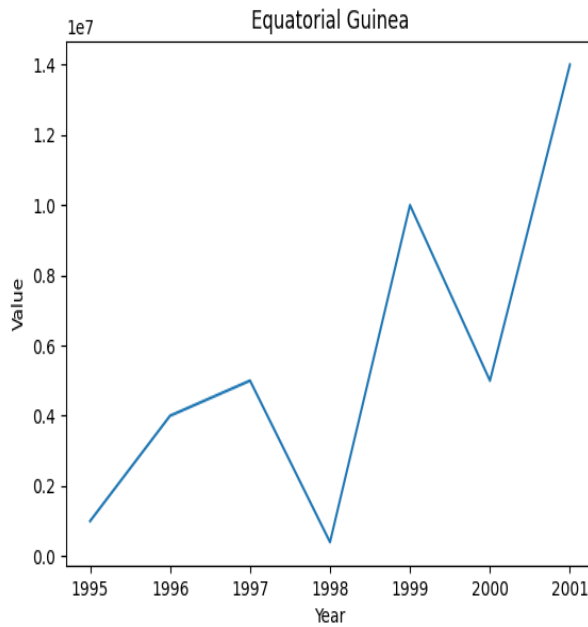
All the above mentioned values are in USD

The largest fall in income stands at -909000000.0

The deviation in income for every year is valued at 380506517.87443477

The variance stands at 1.4478521014492755e+17

Tourism Report for Equatorial Guinea



The stats for Equatorial Guinea is as follows:

* The average income from Tourism from 1995 to 2001 is : 5628571.429422923

*The current population of this country is 1430000

*The highest income from Tourism stands at 14000000.0

*The lowest income from Tourism stands at 400000.005960464

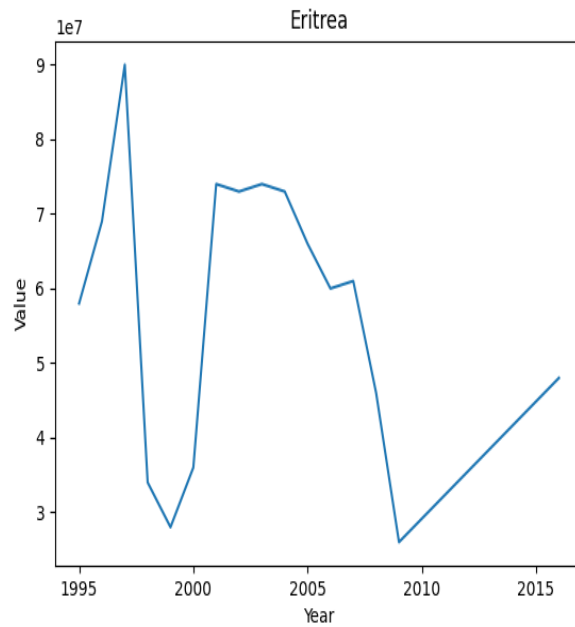
All the above mentioned values are in USD

The largest fall in income stands at -5000000.0

The deviation in income for every year is valued at 4854453.035649438

The variance stands at 23565714275326.047

Tourism Report for Eritrea



The stats for Eritrea is as follows:

* The average income from Tourism from 1995 to 2016 is : 57250000.0

*The current population of this country is 6536000

*The highest income from Tourism stands at 90000000.0

*The lowest income from Tourism stands at 26000000.0

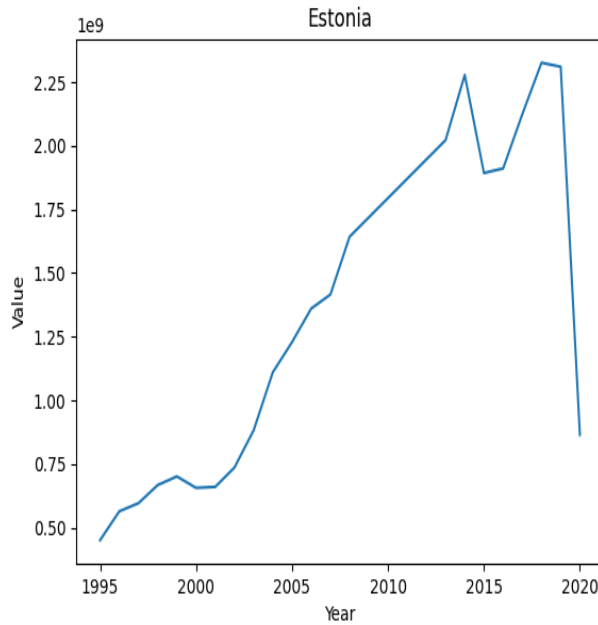
All the above mentioned values are in USD

The largest fall in income stands at -56000000.0

The deviation in income for every year is valued at 18978935.69197177

The variance stands at 360200000000000.0

Tourism Report for Estonia



The stats for Estonia is as follows:

* The average income from Tourism from 1995 to 2020 is : 1291409090.909091

*The current population of this country is 1315819

*The highest income from Tourism stands at 2326000000.0

*The lowest income from Tourism stands at 452000000.0

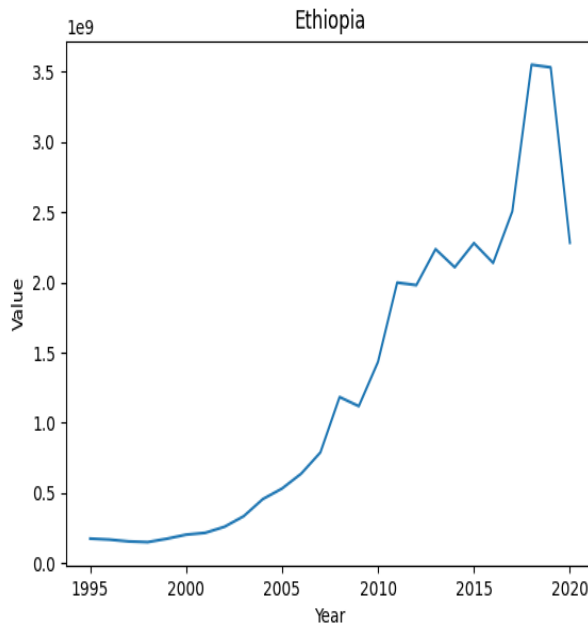
All the above mentioned values are in USD

The largest fall in income stands at -1445000000.0

The deviation in income for every year is valued at 659757290.0833926

The variance stands at 4.352796818181818e+17

Tourism Report for Ethiopia



The stats for Ethiopia is as follows:

* The average income from Tourism from 1995 to 2020 is : 1254269230.7692308

*The current population of this country is 87952991

*The highest income from Tourism stands at 3548000000.0

*The lowest income from Tourism stands at 152000000.0

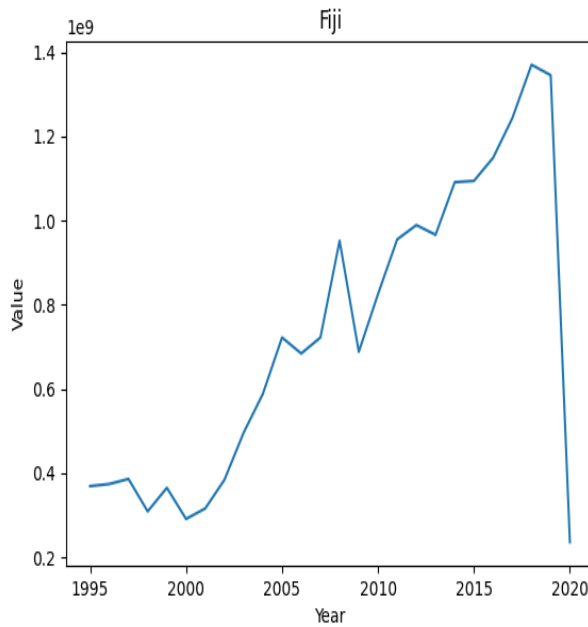
All the above mentioned values are in USD

The largest fall in income stands at -1247000000.0

The deviation in income for every year is valued at 1084146209.9806395

The variance stands at 1.1753730046153846e+18

Tourism Report for Fiii



The stats for Fiji is as follows:

* The average income from Tourism from 1995 to 2020 is : 727269230.7692307

*The current population of this country is 859178

*The highest income from Tourism stands at 1370000000.0

*The lowest income from Tourism stands at 236000000.0

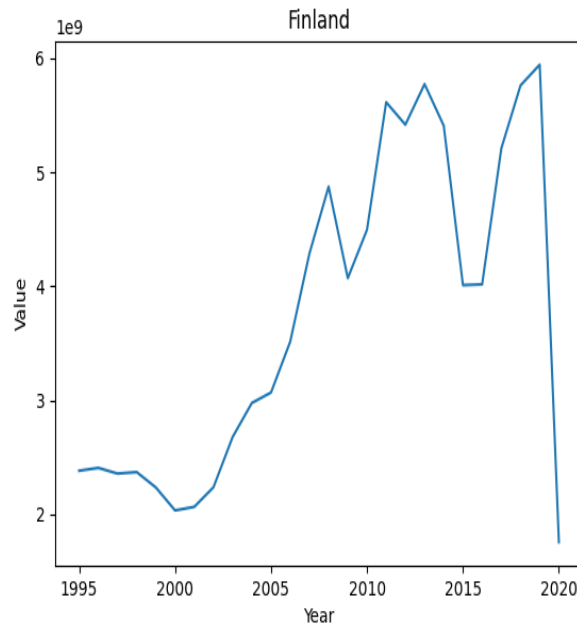
All the above mentioned values are in USD

The largest fall in income stands at -1109000000.0

The deviation in income for every year is valued at 358527271.78749543

The variance stands at 1.285418046153846e+17

Tourism Report for Finland



The stats for Finland is as follows:

* The average income from Tourism from 1995 to 2020 is : 3730076923.076923

*The current population of this country is 5470437

*The highest income from Tourism stands at 5944000000.0

*The lowest income from Tourism stands at 1757000000.0

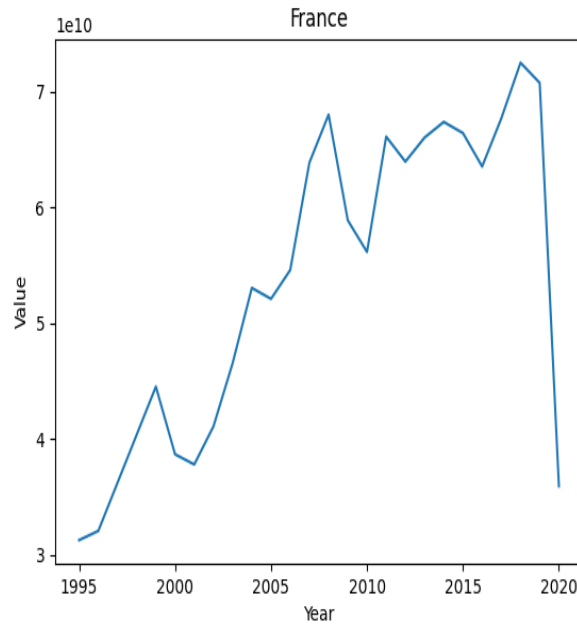
All the above mentioned values are in USD

The largest fall in income stands at -4187000000.0

The deviation in income for every year is valued at 1421913553.5770638

The variance stands at 2.0218381538461537e+18

Tourism Report for France



The stats for France is as follows:

* The average income from Tourism from 1995 to 2020 is : 54979291666.666664

*The current population of this country is 66078000

*The highest income from Tourism stands at 72518000000.0

*The lowest income from Tourism stands at 31295000000.0

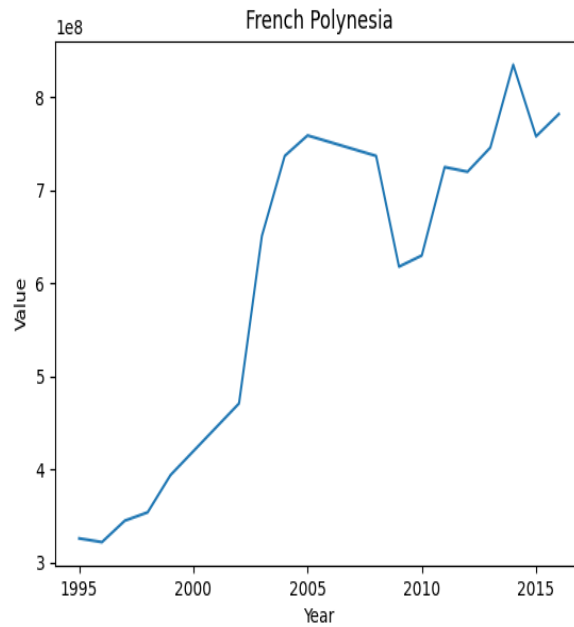
All the above mentioned values are in USD

The largest fall in income stands at -34818000000.0

The deviation in income for every year is valued at 13290581419.804375

The variance stands at 1.7663955447644927e+20

Tourism Report for French Polynesia



The stats for French Polynesia is as follows:

* The average income from Tourism from 1995 to 2016 is : 606111111.111112

*The current population of this country is 268270

*The highest income from Tourism stands at 835000000.0

*The lowest income from Tourism stands at 322000000.0

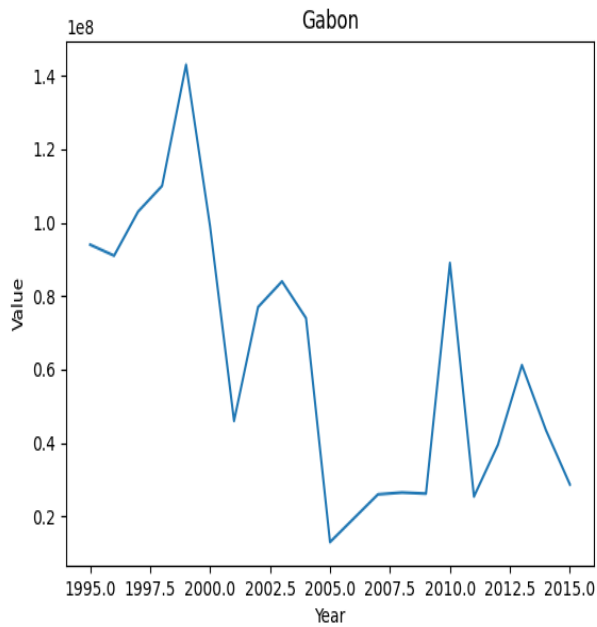
All the above mentioned values are in USD

The largest fall in income stands at -119000000.0

The deviation in income for every year is valued at 182725087.2659249

The variance stands at 3.3388457516339868e+16

Tourism Report for Gabon



The stats for Gabon is as follows:

* The average income from Tourism from 1995 to 2015 is : 65000000.09536744

*The current population of this country is 1711000

*The highest income from Tourism stands at 143000000.0

*The lowest income from Tourism stands at 13000000.0

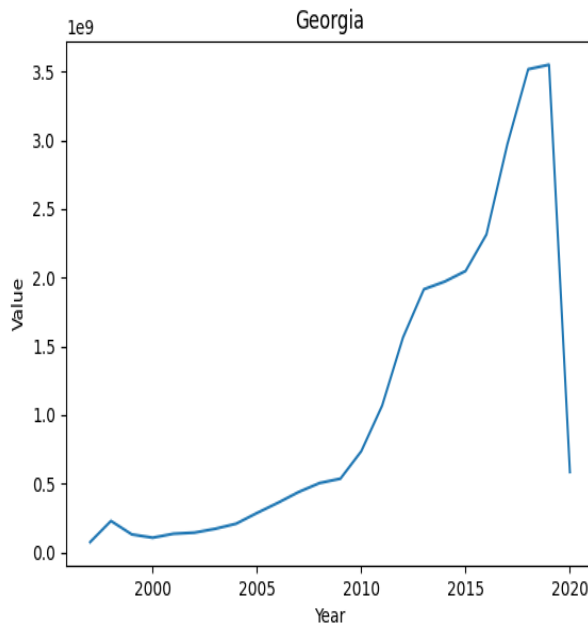
All the above mentioned values are in USD

The largest fall in income stands at -63600000.3814697

The deviation in income for every year is valued at 36255293.55891615

The variance stands at 1314446311043186.8

Tourism Report for Georgia



The stats for Georgia is as follows:

* The average income from Tourism from 1997 to 2020 is : 1065916666.6666666

*The current population of this country is 4490500

*The highest income from Tourism stands at 3551000000.0

*The lowest income from Tourism stands at 75000000.0

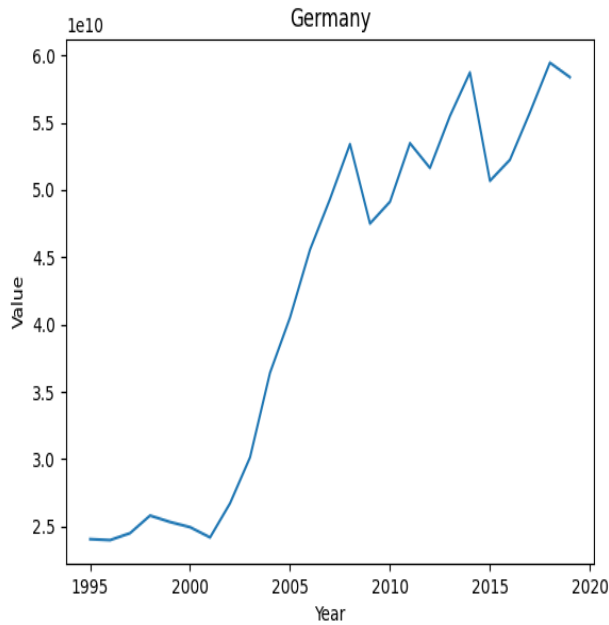
All the above mentioned values are in USD

The largest fall in income stands at -2965000000.0

The deviation in income for every year is valued at 1128472608.234791

The variance stands at 1.273450427536232e+18

Tourism Report for Germanv



The stats for Germany is as follows:

* The average income from Tourism from 1995 to 2019 is : 41889600000.0

*The current population of this country is 80783000

*The highest income from Tourism stands at 59446000000.0

*The lowest income from Tourism stands at 23982000000.0

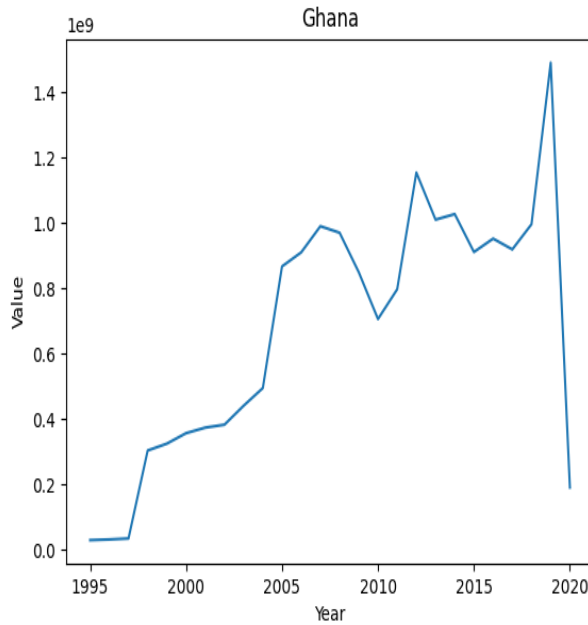
All the above mentioned values are in USD

The largest fall in income stands at -8052000000.0

The deviation in income for every year is valued at 13560458181.17269

The variance stands at 1.8388602608333334e+20

Tourism Report for Ghana



The stats for Ghana is as follows:

* The average income from Tourism from 1995 to 2020 is : 673653846.1538461

*The current population of this country is 27043093

*The highest income from Tourism stands at 1490000000.0

*The lowest income from Tourism stands at 30000000.0

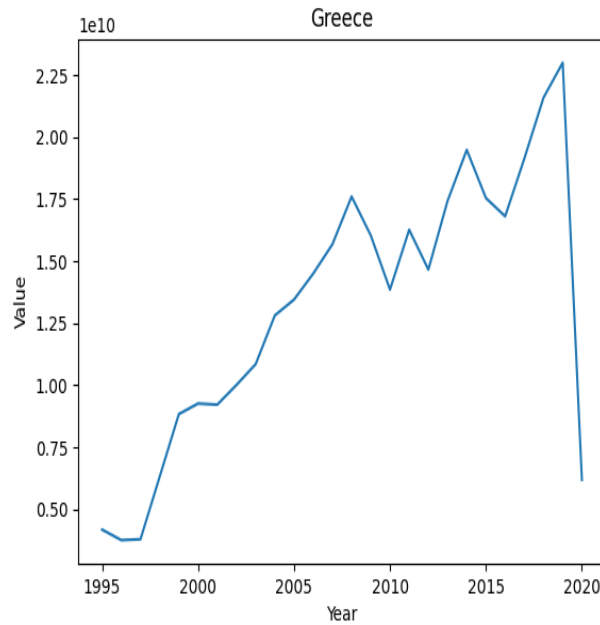
All the above mentioned values are in USD

The largest fall in income stands at -1299000000.0

The deviation in income for every year is valued at 392266536.151907

The variance stands at 1.538730353846154e+17

Tourism Report for Greece



The stats for Greece is as follows:

* The average income from Tourism from 1995 to 2020 is : 13440880000.0

*The current population of this country is 10992589

*The highest income from Tourism stands at 23003000000.0

*The lowest income from Tourism stands at 3759000000.0

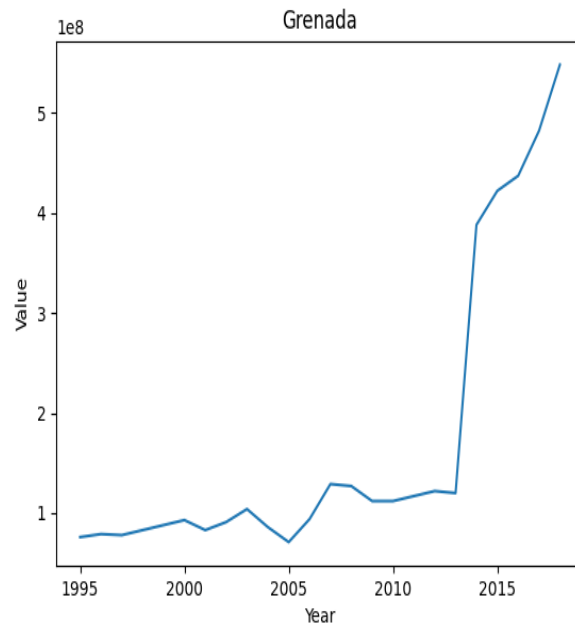
All the above mentioned values are in USD

The largest fall in income stands at -16810000000.0

The deviation in income for every year is valued at 5444426540.968296

The variance stands at 2.964178036e+19

Tourism Report for Grenada



The stats for Grenada is as follows:

* The average income from Tourism from 1995 to 2018 is : 172583333.33333334

*The current population of this country is 103328

*The highest income from Tourism stands at 548000000.0

*The lowest income from Tourism stands at 71000000.0

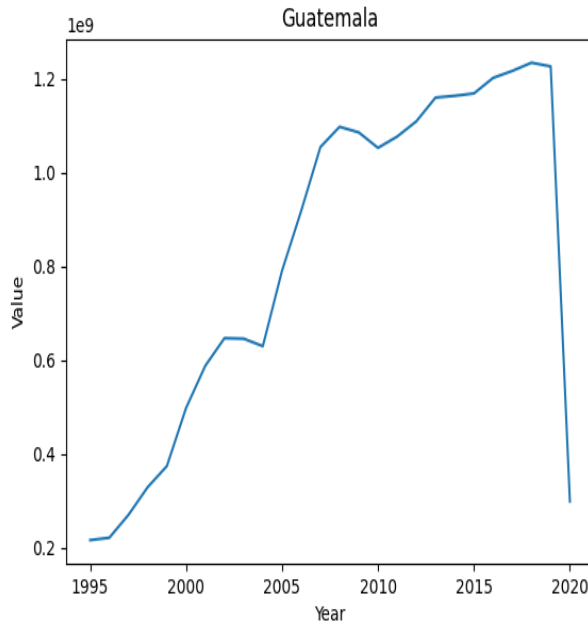
All the above mentioned values are in USD

The largest fall in income stands at -18000000.0

The deviation in income for every year is valued at 151350131.5455014

The variance stands at 2.290686231884058e+16

Tourism Report for Guatemala



The stats for Guatemala is as follows:

* The average income from Tourism from 1995 to 2020 is : 818653846.1538473

*The current population of this country is 15806675

*The highest income from Tourism stands at 1235099975.58594

*The lowest income from Tourism stands at 216000000.0

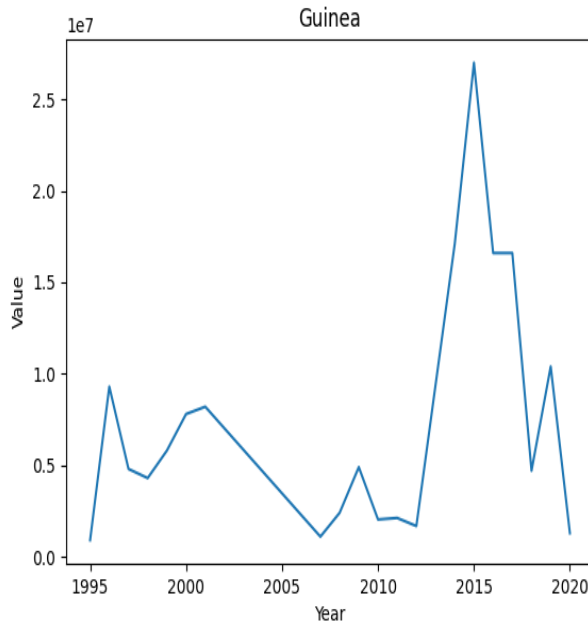
All the above mentioned values are in USD

The largest fall in income stands at -928699951.17188

The deviation in income for every year is valued at 369343326.45246

The variance stands at 1.3641449279496842e+17

Tourism Report for Guinea



The stats for Guinea is as follows:

* The average income from Tourism from 1995 to 2020 is : 7452050.06599426

*The current population of this country is 10628972

*The highest income from Tourism stands at 27000000.0

*The lowest income from Tourism stands at 911000.01335144

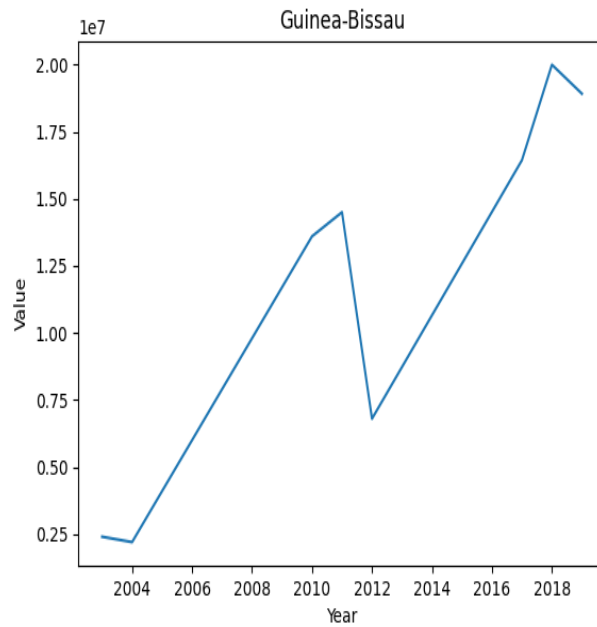
All the above mentioned values are in USD

The largest fall in income stands at -11900000.57220456

The deviation in income for every year is valued at 6984235.841707603

The variance stands at 48779550292593.12

Tourism Report for Guinea-Bissau



The stats for Guinea-Bissau is as follows:

* The average income from Tourism from 2003 to 2019 is : 11857500.165700901

*The current population of this country is 1746000

*The highest income from Tourism stands at 20000000.0

*The lowest income from Tourism stands at 2200000.04768372

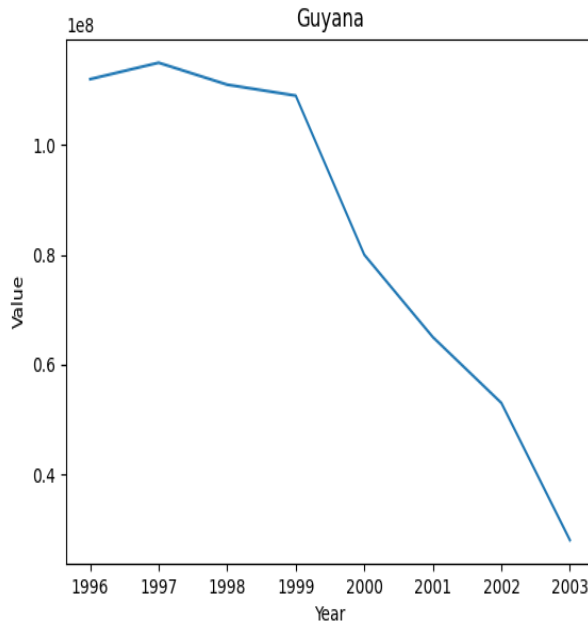
All the above mentioned values are in USD

The largest fall in income stands at -7699999.80926514

The deviation in income for every year is valued at 7126284.87309524

The variance stands at 50783936092506.05

Tourism Report for Guvana



The stats for Guyana is as follows:

* The average income from Tourism from 1996 to 2003 is : 84125000.0

*The current population of this country is 784894

*The highest income from Tourism stands at 115000000.0

*The lowest income from Tourism stands at 28000000.0

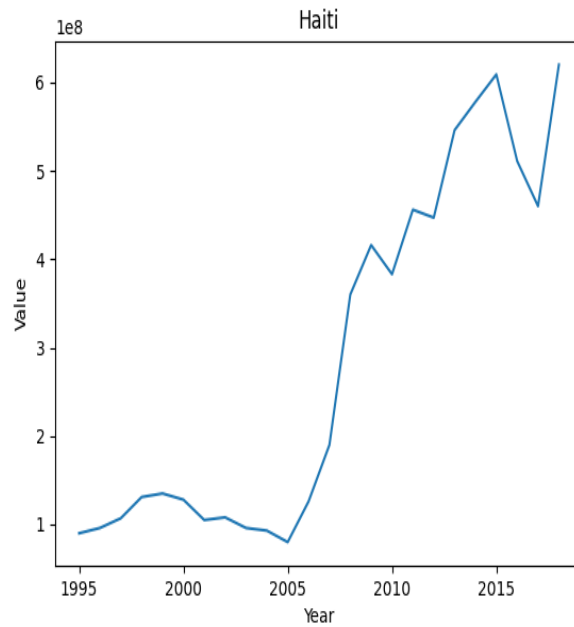
All the above mentioned values are in USD

The largest fall in income stands at -29000000.0

The deviation in income for every year is valued at 32891325.38701178

The variance stands at 1081839285714285.8

Tourism Report for Haiti



The stats for Haiti is as follows:

* The average income from Tourism from 1995 to 2018 is : 286291666.6666667

*The current population of this country is 10745665

*The highest income from Tourism stands at 620000000.0

*The lowest income from Tourism stands at 80000000.0

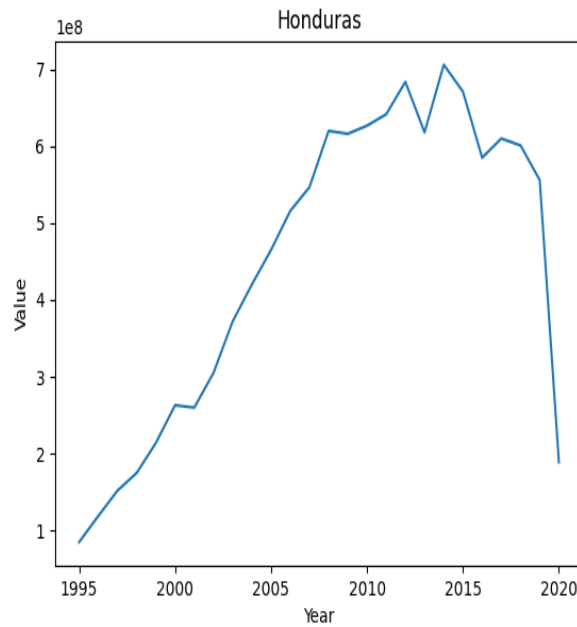
All the above mentioned values are in USD

The largest fall in income stands at -98000000.0

The deviation in income for every year is valued at 201045847.93278995

The variance stands at 4.04194329710145e+16

Tourism Report for Honduras



The stats for Honduras is as follows:

* The average income from Tourism from 1995 to 2020 is : 446773075.98407453

*The current population of this country is 8725111

*The highest income from Tourism stands at 706000000.0

*The lowest income from Tourism stands at 85000000.0

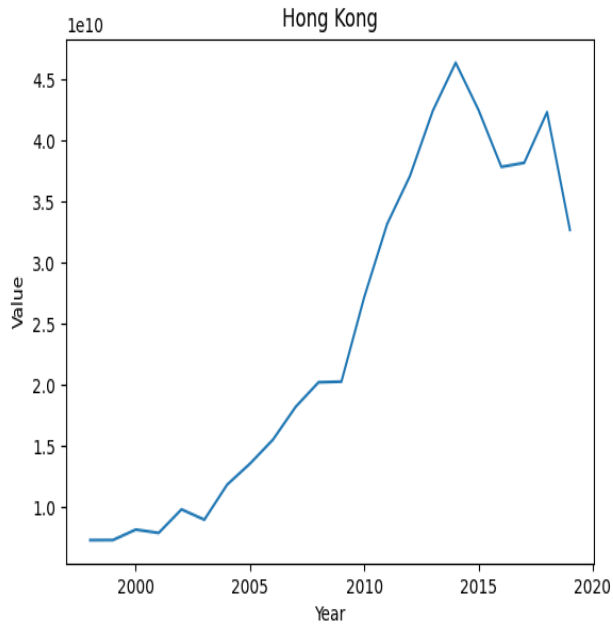
All the above mentioned values are in USD

The largest fall in income stands at -367000000.0

The deviation in income for every year is valued at 204265257.51063615

The variance stands at 4.17242954258865e+16

Tourism Report for Hona Kona



The stats for Hong Kong is as follows:

* The average income from Tourism from 1998 to 2019 is : 24053772727.272728

*The current population of this country is 7234800

*The highest income from Tourism stands at 46352000000.0

*The lowest income from Tourism stands at 7337000000.0

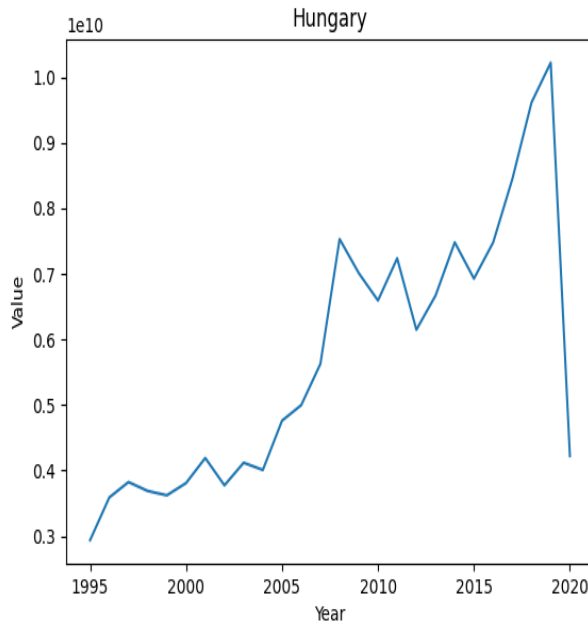
All the above mentioned values are in USD

The largest fall in income stands at -9616000000.0

The deviation in income for every year is valued at 14018255468.297718

The variance stands at 1.965114863744589e+20

Tourism Report for Hungary



The stats for Hungary is as follows:

* The average income from Tourism from 1995 to 2020 is : 5713769230.769231

*The current population of this country is 9879000

*The highest income from Tourism stands at 10225000000.0

*The lowest income from Tourism stands at 2938000000.0

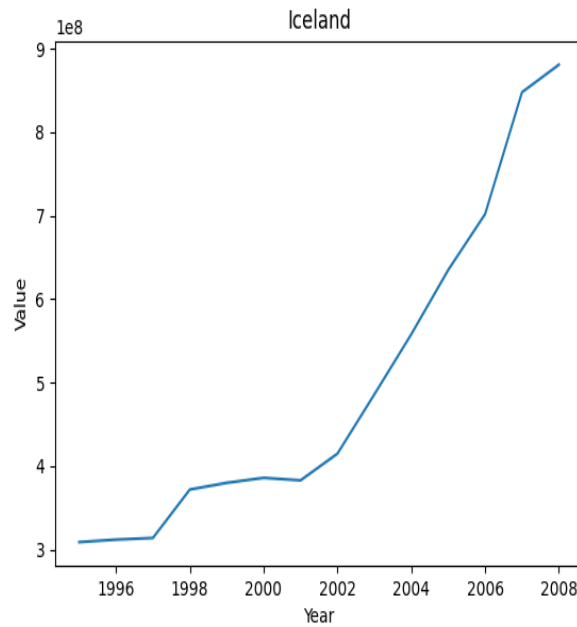
All the above mentioned values are in USD

The largest fall in income stands at -6001000000.0

The deviation in income for every year is valued at 2030591978.8611853

The variance stands at 4.1233037846153846e+18

Tourism Report for Iceland



The stats for Iceland is as follows:

* The average income from Tourism from 1995 to 2008 is : 498642857.14285713

*The current population of this country is 328170

*The highest income from Tourism stands at 881000000.0

*The lowest income from Tourism stands at 309000000.0

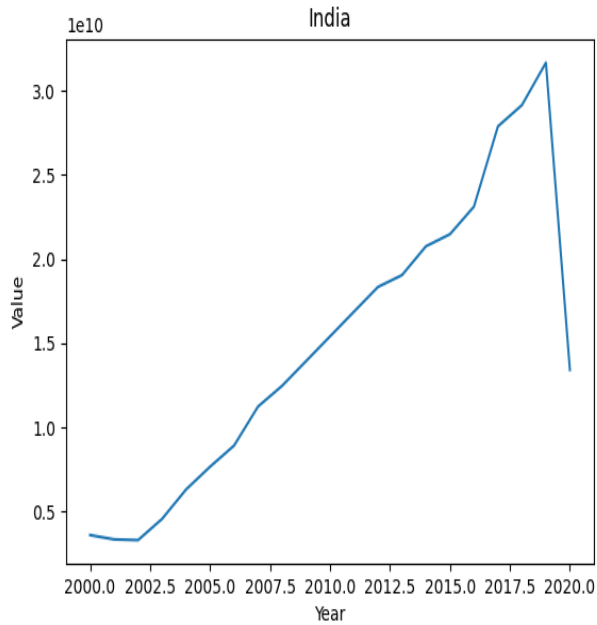
All the above mentioned values are in USD

The largest fall in income stands at -3000000.0

The deviation in income for every year is valued at 196104998.22714955

The variance stands at 3.845717032967033e+16

Tourism Report for India



The stats for India is as follows:

* The average income from Tourism from 2000 to 2020 is : 14788500000.0

*The current population of this country is 1263930000

*The highest income from Tourism stands at 31661000000.0

*The lowest income from Tourism stands at 3300000000.0

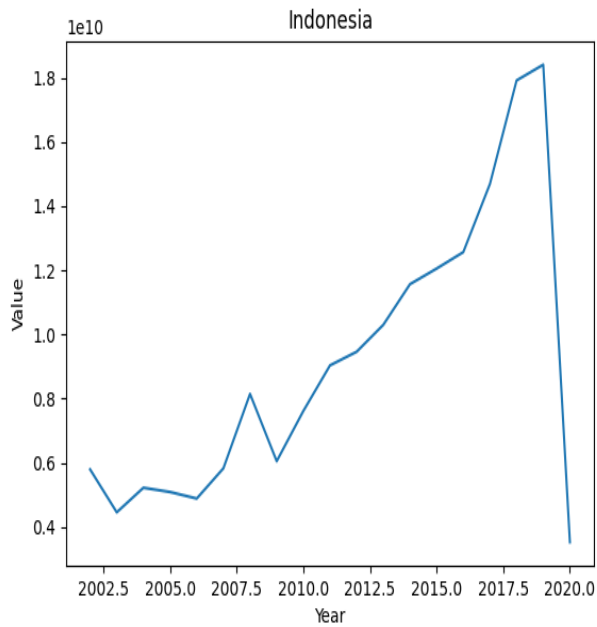
All the above mentioned values are in USD

The largest fall in income stands at -18248000000.0

The deviation in income for every year is valued at 9432041044.477377

The variance stands at 8.896339826470588e+19

Tourism Report for Indonesia



The stats for Indonesia is as follows:

* The average income from Tourism from 2002 to 2020 is : 9087052631.578947

*The current population of this country is 252164800

*The highest income from Tourism stands at 18405000000.0

*The lowest income from Tourism stands at 3533000000.0

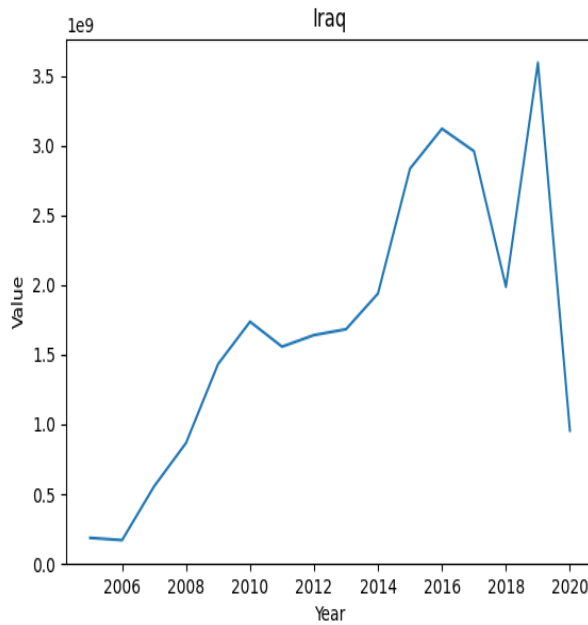
All the above mentioned values are in USD

The largest fall in income stands at -14872000000.0

The deviation in income for every year is valued at 4467289440.087855

The variance stands at 1.9956674941520466e+19

Tourism Report for Iraq



The stats for Iraq is as follows:

* The average income from Tourism from 2005 to 2020 is : 1700562500.0

*The current population of this country is 36004552

*The highest income from Tourism stands at 3593000000.0

*The lowest income from Tourism stands at 170000000.0

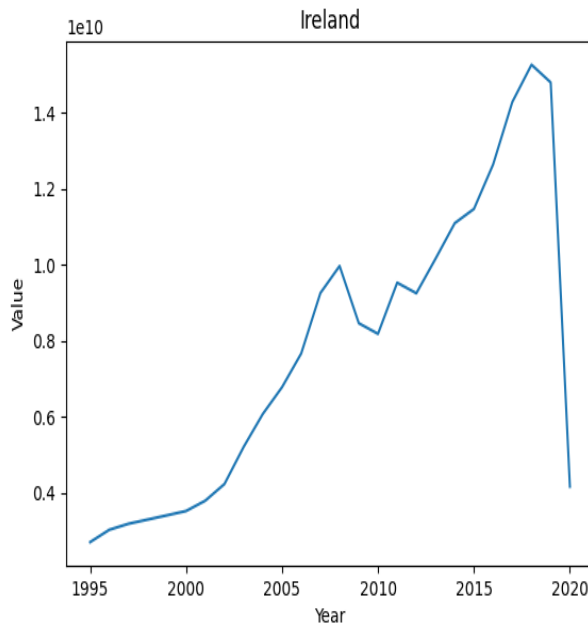
All the above mentioned values are in USD

The largest fall in income stands at -2638000000.0

The deviation in income for every year is valued at 1029484723.4579701

The variance stands at 1.0598387958333334e+18

Tourism Report for Ireland



The stats for Ireland is as follows:

* The average income from Tourism from 1995 to 2020 is : 7926564892.578125

*The current population of this country is 6378000

*The highest income from Tourism stands at 15276000000.0

*The lowest income from Tourism stands at 2697792724.60938

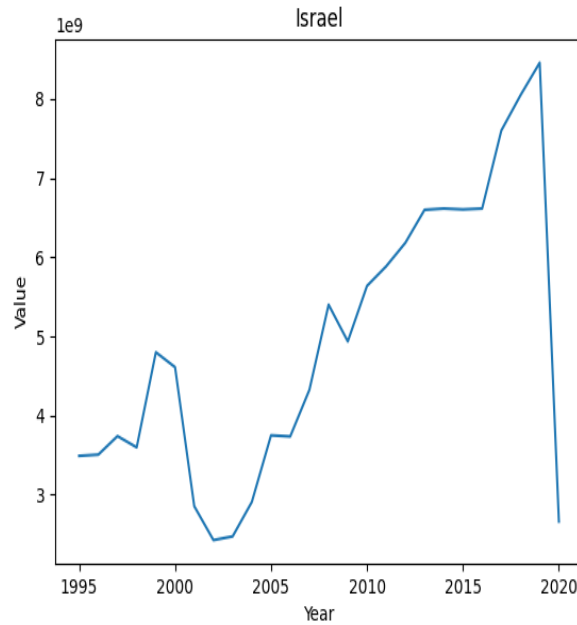
All the above mentioned values are in USD

The largest fall in income stands at -10648000000.0

The deviation in income for every year is valued at 3945350844.286532

The variance stands at 1.5565793284512449e+19

Tourism Report for Israel



The stats for Israel is as follows:

* The average income from Tourism from 1995 to 2020 is : 4902692307.692307

*The current population of this country is 8268400

*The highest income from Tourism stands at 8459000000.0

*The lowest income from Tourism stands at 2426000000.0

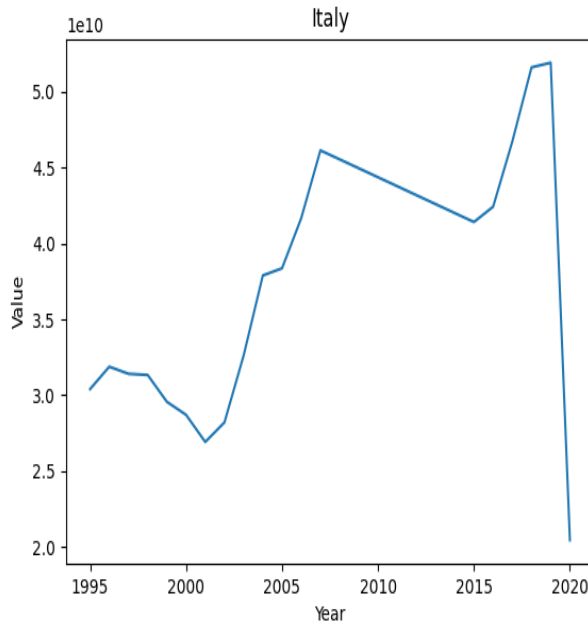
All the above mentioned values are in USD

The largest fall in income stands at -5798000000.0

The deviation in income for every year is valued at 1791399514.7756577

The variance stands at 3.2091122215384617e+18

Tourism Report for Italy



The stats for Italy is as follows:

* The average income from Tourism from 1995 to 2020 is : 36298736842.10526

*The current population of this country is 60769102

*The highest income from Tourism stands at 51910000000.0

*The lowest income from Tourism stands at 20459000000.0

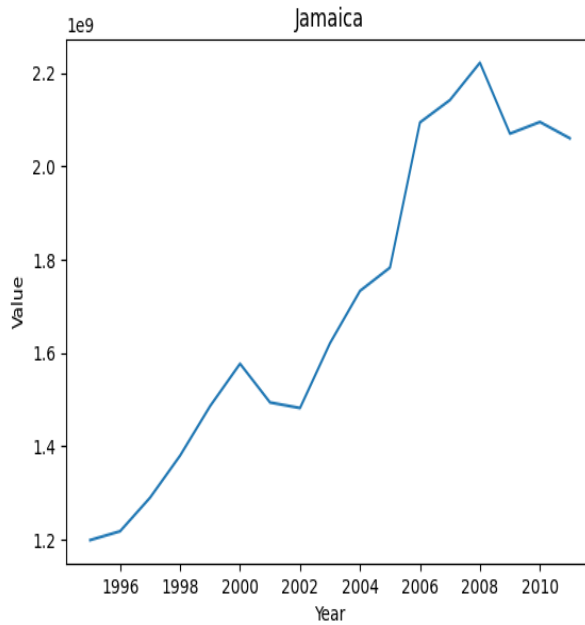
All the above mentioned values are in USD

The largest fall in income stands at -31451000000.0

The deviation in income for every year is valued at 8836872774.171902

The variance stands at 7.809032042690059e+19

Tourism Report for Jamaica



The stats for Jamaica is as follows:

* The average income from Tourism from 1995 to 2011 is : 1702705882.3529413

*The current population of this country is 2717991

*The highest income from Tourism stands at 2222000000.0

*The lowest income from Tourism stands at 1199000000.0

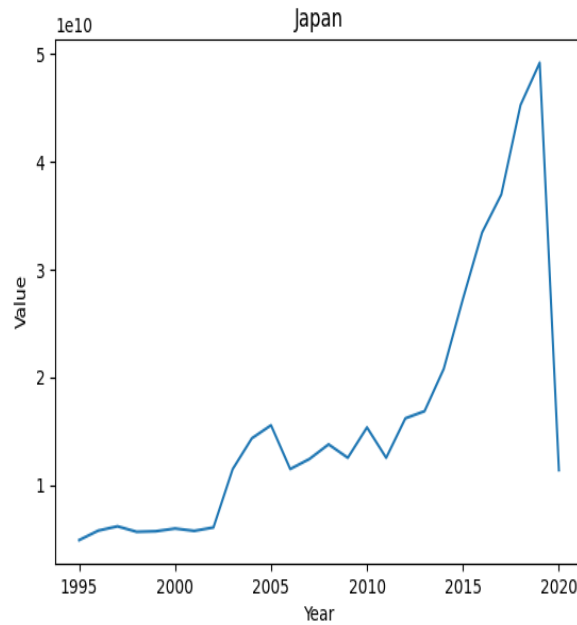
All the above mentioned values are in USD

The largest fall in income stands at -152000000.0

The deviation in income for every year is valued at 350393843.5364344

The variance stands at 1.227758455882353e+17

Tourism Report for Japan



The stats for Japan is as follows:

* The average income from Tourism from 1995 to 2020 is : 16267461538.461538

*The current population of this country is 127080000

*The highest income from Tourism stands at 49209000000.0

*The lowest income from Tourism stands at 4894000000.0

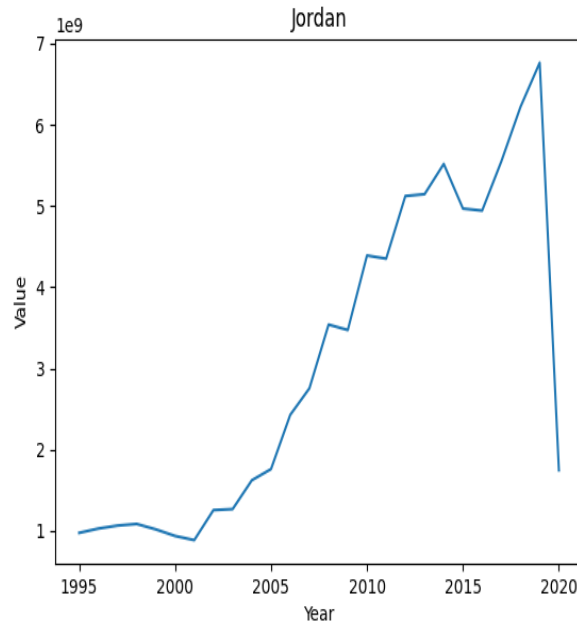
All the above mentioned values are in USD

The largest fall in income stands at -37814000000.0

The deviation in income for every year is valued at 12332686699.112305

The variance stands at 1.5209516121846153e+20

Tourism Report for Jordan



The stats for Jordan is as follows:

* The average income from Tourism from 1995 to 2020 is : 3068807692.3076925

*The current population of this country is 6666960

*The highest income from Tourism stands at 6765000000.0

*The lowest income from Tourism stands at 884000000.0

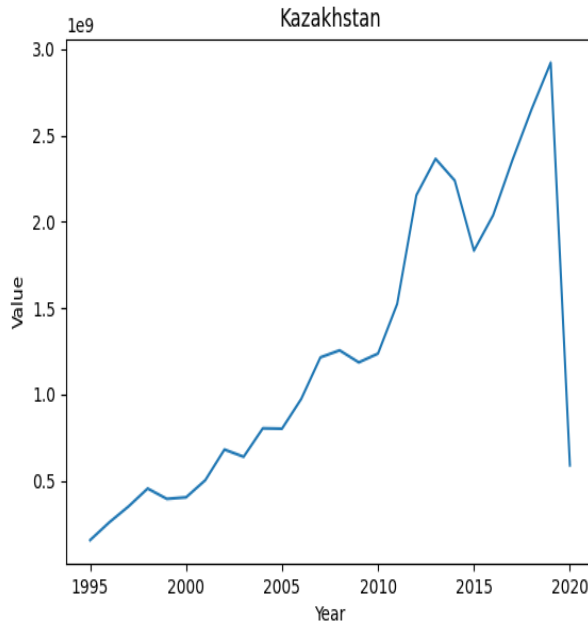
All the above mentioned values are in USD

The largest fall in income stands at -5020000000.0

The deviation in income for every year is valued at 1978524076.5627446

The variance stands at 3.9145575215384617e+18

Tourism Report for Kazakhstan



The stats for Kazakhstan is as follows:

* The average income from Tourism from 1995 to 2020 is : 1229692307.6923077

*The current population of this country is 17377800

*The highest income from Tourism stands at 2922000000.0

*The lowest income from Tourism stands at 155000000.0

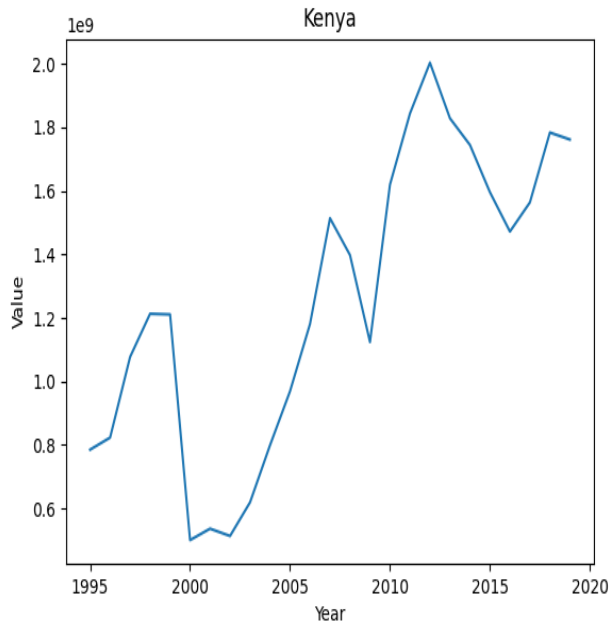
All the above mentioned values are in USD

The largest fall in income stands at -2333000000.0

The deviation in income for every year is valued at 831912724.7124313

The variance stands at 6.920787815384616e+17

Tourism Report for Kenya



The stats for Kenya is as follows:

* The average income from Tourism from 1995 to 2019 is : 1259280000.0

*The current population of this country is 41800000

*The highest income from Tourism stands at 2004000000.0

*The lowest income from Tourism stands at 500000000.0

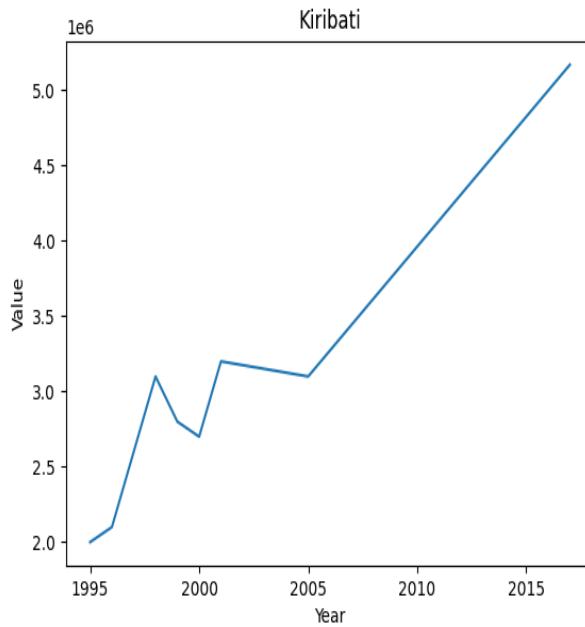
All the above mentioned values are in USD

The largest fall in income stands at -711000000.0

The deviation in income for every year is valued at 469523652.2263815

The variance stands at 2.2045246e+17

Tourism Report for Kiribati



The stats for Kiribati is as follows:

* The average income from Tourism from 1995 to 2017 is : 2974444.415834217

*The current population of this country is 106461

*The highest income from Tourism stands at 5170000.07629395

*The lowest income from Tourism stands at 2000000.0

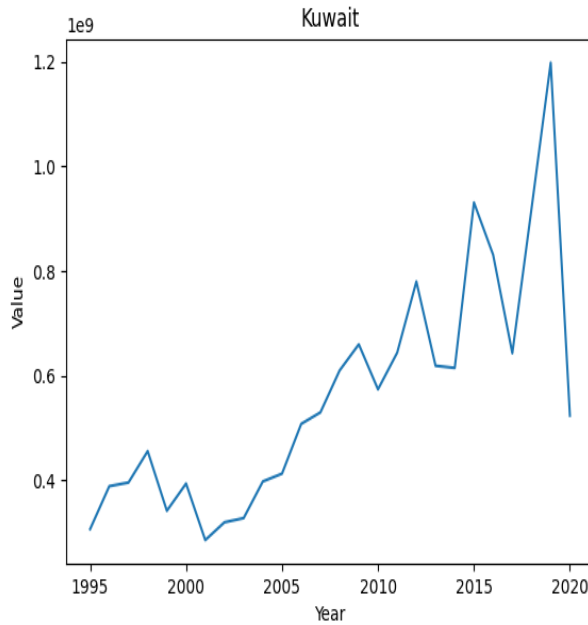
All the above mentioned values are in USD

The largest fall in income stands at -299999.95231629023

The deviation in income for every year is valued at 926216.9534943198

The variance stands at 857877844940.299

Tourism Report for Kuwait



The stats for Kuwait is as follows:

* The average income from Tourism from 1995 to 2020 is : 562115384.6153846

*The current population of this country is 3268431

*The highest income from Tourism stands at 1198000000.0

*The lowest income from Tourism stands at 286000000.0

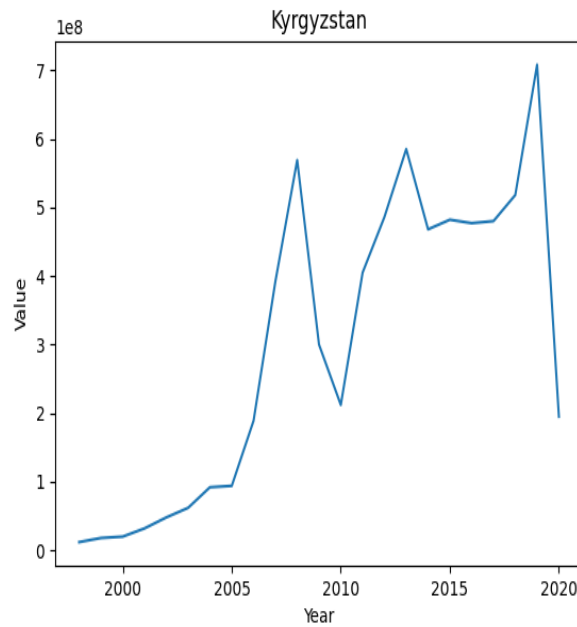
All the above mentioned values are in USD

The largest fall in income stands at -674000000.0

The deviation in income for every year is valued at 225719529.8458823

The variance stands at 5.094930615384615e+16

Tourism Report for Kyravzstan



The stats for Kyravzstan is as follows:

* The average income from Tourism from 1998 to 2020 is : 297565217.3913044

*The current population of this country is 5776570

*The highest income from Tourism stands at 708000000.0

*The lowest income from Tourism stands at 12000000.0

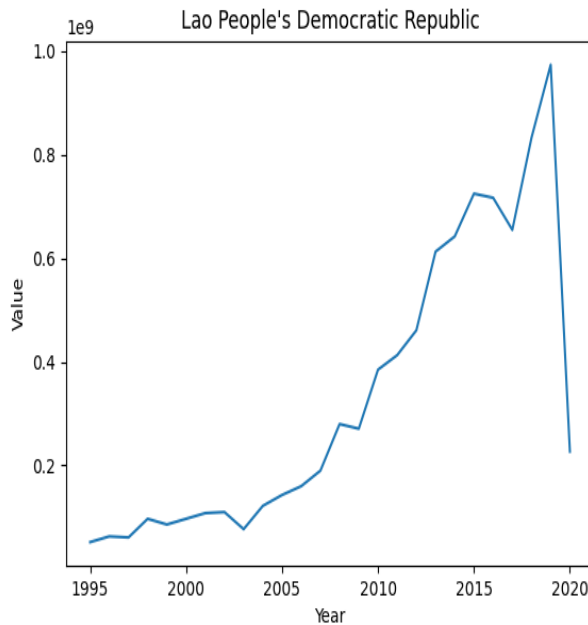
All the above mentioned values are in USD

The largest fall in income stands at -513000000.0

The deviation in income for every year is valued at 223223252.71655658

The variance stands at 4.982862055335968e+16

Tourism Report for Lao People's Democratic Republic



The stats for Lao People's Democratic Republic is as follows:

* The average income from Tourism from 1995 to 2020 is : 338616000.9765625

*The current population of this country is 6693300

*The highest income from Tourism stands at 974000000.0

*The lowest income from Tourism stands at 52000000.0

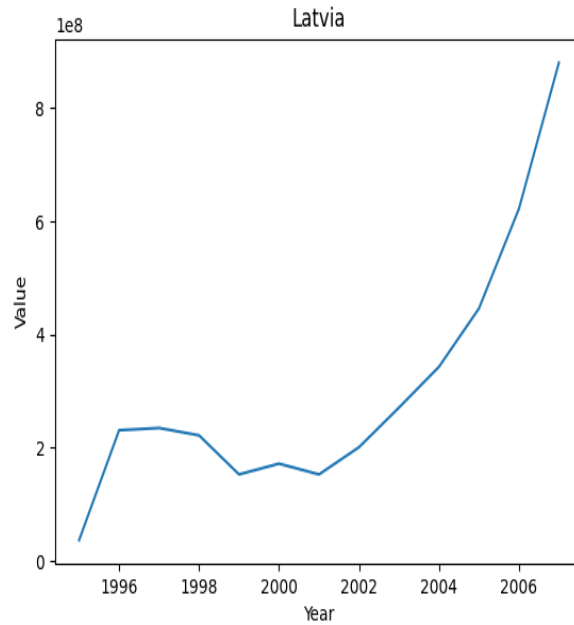
All the above mentioned values are in USD

The largest fall in income stands at -747000000.0

The deviation in income for every year is valued at 282978274.22739863

The variance stands at 8.007670368471683e+16

Tourism Report for Latvia



The stats for Latvia is as follows:

* The average income from Tourism from 1995 to 2007 is : 305076923.0769231

*The current population of this country is 1991800

*The highest income from Tourism stands at 880000000.0

*The lowest income from Tourism stands at 37000000.0

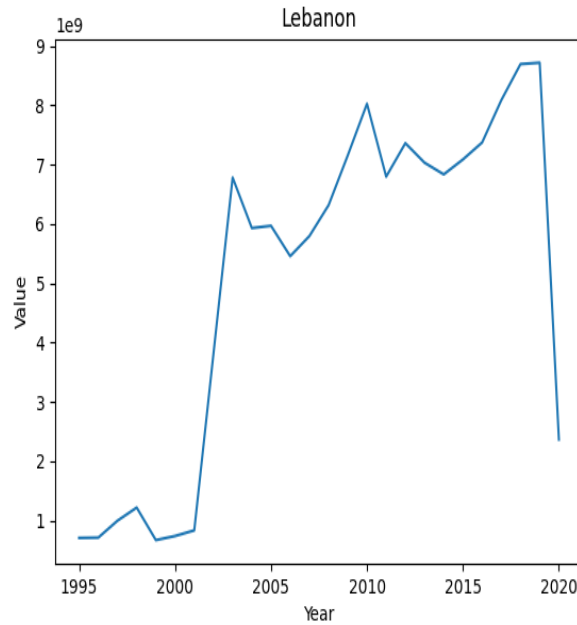
All the above mentioned values are in USD

The largest fall in income stands at -69000000.0

The deviation in income for every year is valued at 226825359.22983477

The variance stands at 5.144974358974359e+16

Tourism Report for Lebanon



The stats for Lebanon is as follows:

* The average income from Tourism from 1995 to 2020 is : 5107360000.0

*The current population of this country is 4104000

*The highest income from Tourism stands at 8717000000.0

*The lowest income from Tourism stands at 673000000.0

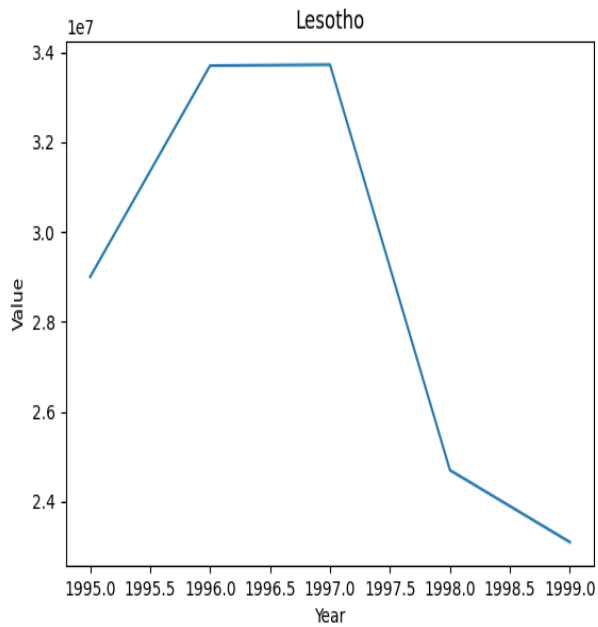
All the above mentioned values are in USD

The largest fall in income stands at -6348000000.0

The deviation in income for every year is valued at 2975618687.4889283

The variance stands at 8.854306573333333e+18

Tourism Report for Lesotho



The stats for Lesotho is as follows:

* The average income from Tourism from 1995 to 1999 is : 28844000.62561036

*The current population of this country is 2098000

*The highest income from Tourism stands at 33720001.2207031

*The lowest income from Tourism stands at 23100000.3814697

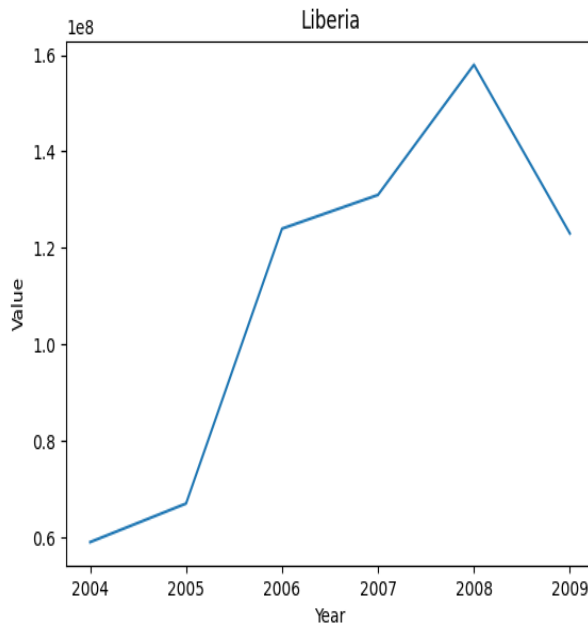
All the above mentioned values are in USD

The largest fall in income stands at -9020000.457763601

The deviation in income for every year is valued at 4938287.37034408

The variance stands at 24386682152099.848

Tourism Report for Liberia



The stats for Liberia is as follows:

* The average income from Tourism from 2004 to 2009 is : 110333333.33333333

*The current population of this country is 4397000

*The highest income from Tourism stands at 158000000.0

*The lowest income from Tourism stands at 59000000.0

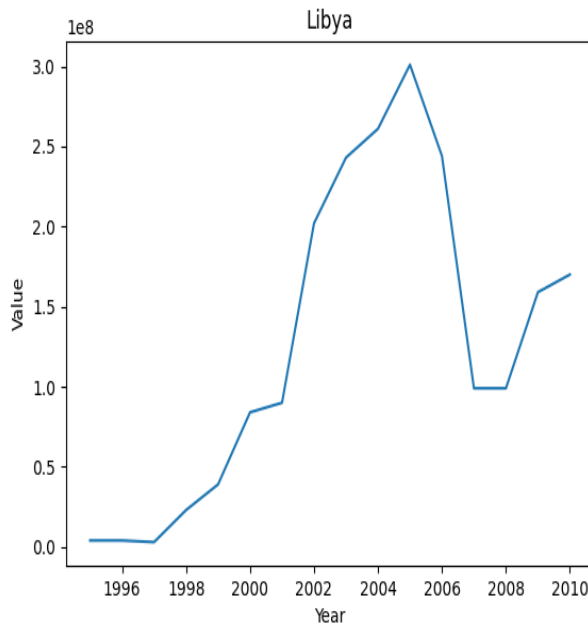
All the above mentioned values are in USD

The largest fall in income stands at -35000000.0

The deviation in income for every year is valued at 38882729.67098203

The variance stands at 1511866666666666.8

Tourism Report for Libva



The stats for Libya is as follows:

* The average income from Tourism from 1995 to 2010 is : 126562500.0

*The current population of this country is 6253000

*The highest income from Tourism stands at 301000000.0

*The lowest income from Tourism stands at 3000000.0

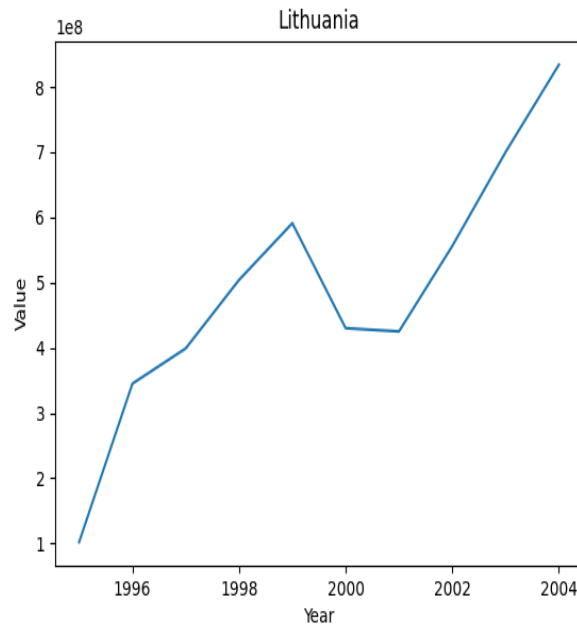
All the above mentioned values are in USD

The largest fall in income stands at -145000000.0

The deviation in income for every year is valued at 100946169.64831635

The variance stands at 1.0190129166666666e+16

Tourism Report for Lithuania



The stats for Lithuania is as follows:

* The average income from Tourism from 1995 to 2004 is : 488600000.0

*The current population of this country is 2927310

*The highest income from Tourism stands at 834000000.0

*The lowest income from Tourism stands at 102000000.0

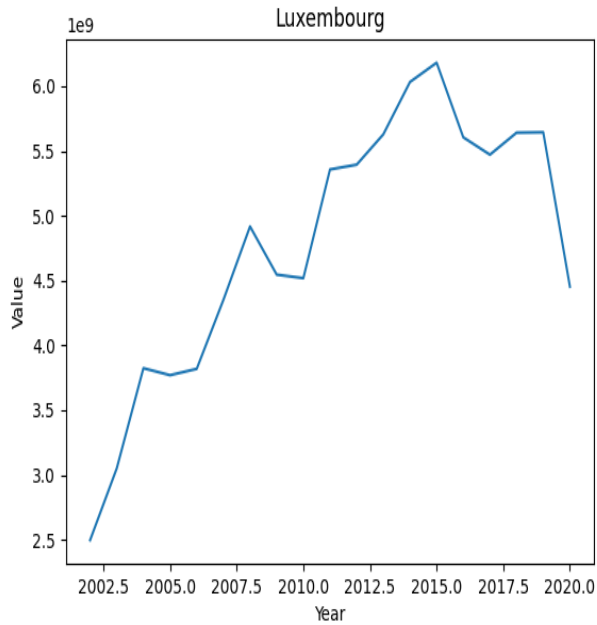
All the above mentioned values are in USD

The largest fall in income stands at -161000000.0

The deviation in income for every year is valued at 201341169.82541516

The variance stands at 4.053826666666664e+16

Tourism Report for Luxembourg



The stats for Luxembourg is as follows:

* The average income from Tourism from 2002 to 2020 is : 4774263157.894737

*The current population of this country is 549700

*The highest income from Tourism stands at 6182000000.0

*The lowest income from Tourism stands at 2497000000.0

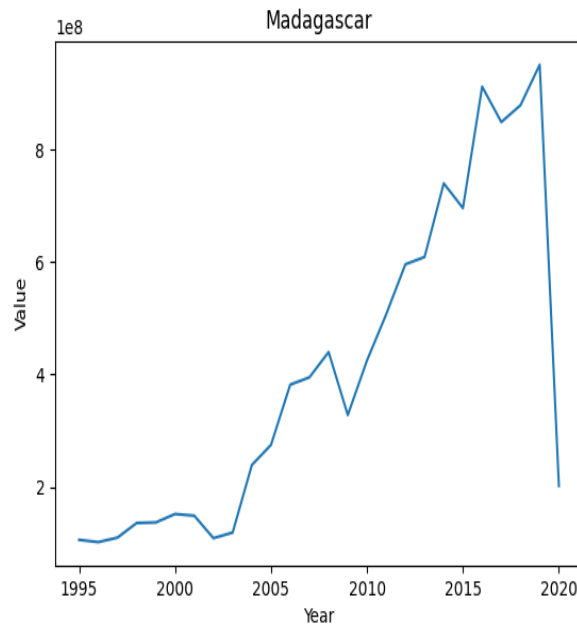
All the above mentioned values are in USD

The largest fall in income stands at -1191000000.0

The deviation in income for every year is valued at 1030421480.2208778

The variance stands at 1.0617684269005848e+18

Tourism Report for Madagascar



The stats for Madagascar is as follows:

* The average income from Tourism from 1995 to 2020 is : 405576923.0769231

*The current population of this country is 21842167

*The highest income from Tourism stands at 951000000.0

*The lowest income from Tourism stands at 102000000.0

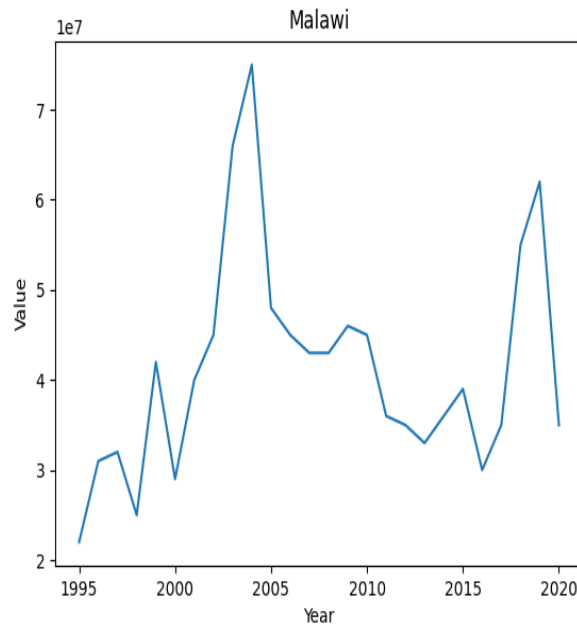
All the above mentioned values are in USD

The largest fall in income stands at -749000000.0

The deviation in income for every year is valued at 287583055.5616131

The variance stands at 8.270401384615384e+16

Tourism Report for Malawi



The stats for Malawi is as follows:

* The average income from Tourism from 1995 to 2020 is : 41269230.76923077

*The current population of this country is 15805239

*The highest income from Tourism stands at 75000000.0

*The lowest income from Tourism stands at 22000000.0

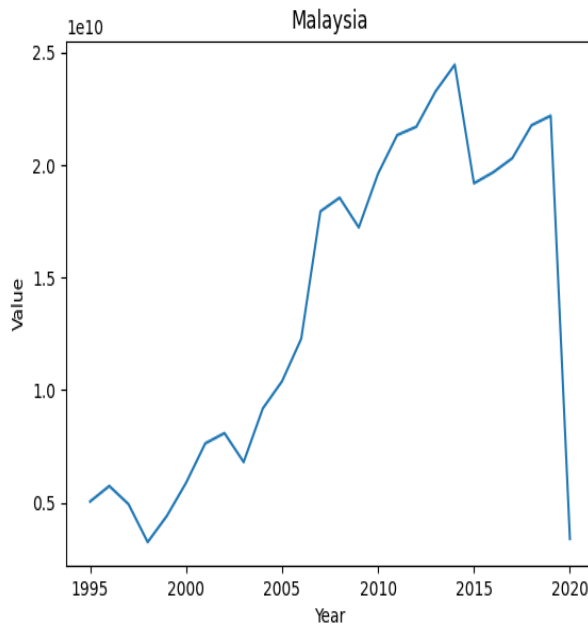
All the above mentioned values are in USD

The largest fall in income stands at -27000000.0

The deviation in income for every year is valued at 12388890.80525837

The variance stands at 153484615384615.38

Tourism Report for Malaysia



The stats for Malaysia is as follows:

* The average income from Tourism from 1995 to 2020 is : 13626000000.0

*The current population of this country is 30430500

*The highest income from Tourism stands at 24469000000.0

*The lowest income from Tourism stands at 3237000000.0

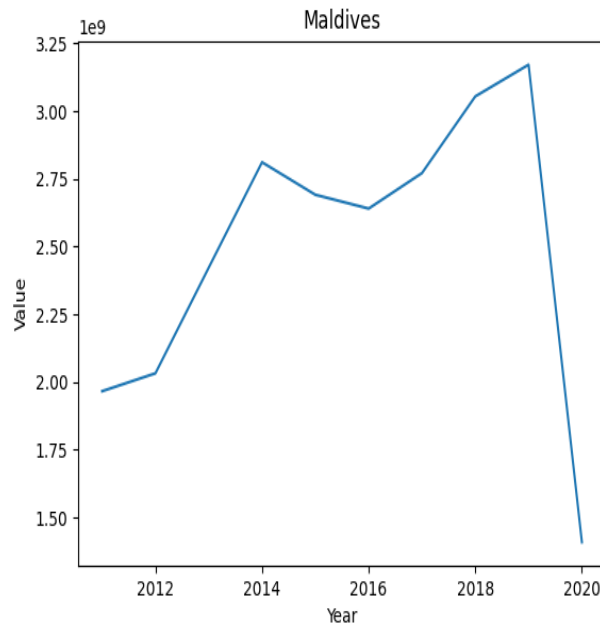
All the above mentioned values are in USD

The largest fall in income stands at -18814000000.0

The deviation in income for every year is valued at 7469401753.822056

The variance stands at 5.579196256e+19

Tourism Report for Maldives



The stats for Maldives is as follows:

* The average income from Tourism from 2011 to 2020 is : 2496700000.0

*The current population of this country is 341256

*The highest income from Tourism stands at 3171000000.0

*The lowest income from Tourism stands at 1409000000.0

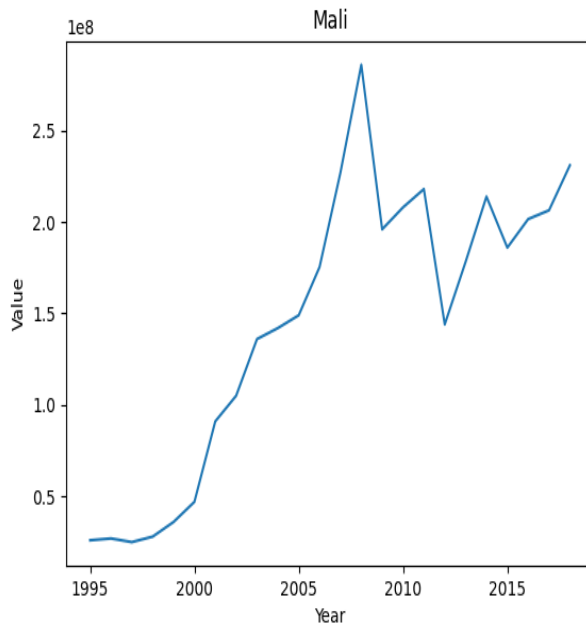
All the above mentioned values are in USD

The largest fall in income stands at -1762000000.0

The deviation in income for every year is valued at 546080590.3079792

The variance stands at 2.982040111111111e+17

Tourism Report for Mali



The stats for Mali is as follows:

* The average income from Tourism from 1995 to 2018 is : 145145832.69755042

*The current population of this country is 15768000

*The highest income from Tourism stands at 286000000.0

*The lowest income from Tourism stands at 25000000.0

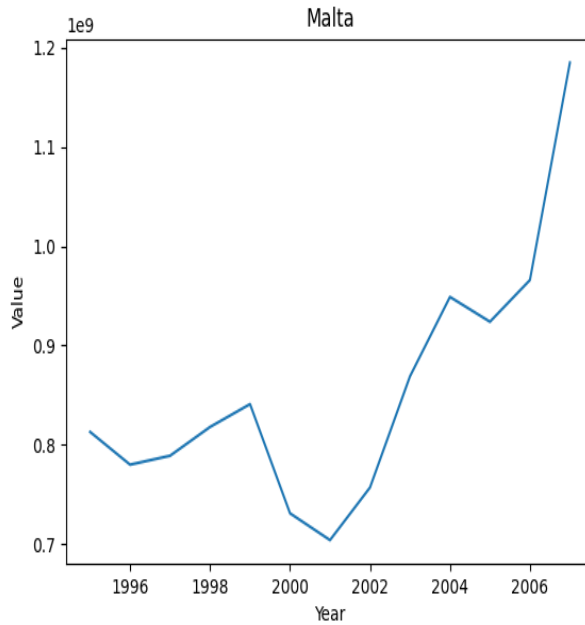
All the above mentioned values are in USD

The largest fall in income stands at -90000000.0

The deviation in income for every year is valued at 79018329.77073303

The variance stands at 6243896439756313.0

Tourism Report for Malta



The stats for Malta is as follows:

* The average income from Tourism from 1995 to 2007 is : 855846153.8461539

*The current population of this country is 416055

*The highest income from Tourism stands at 1185000000.0

*The lowest income from Tourism stands at 704000000.0

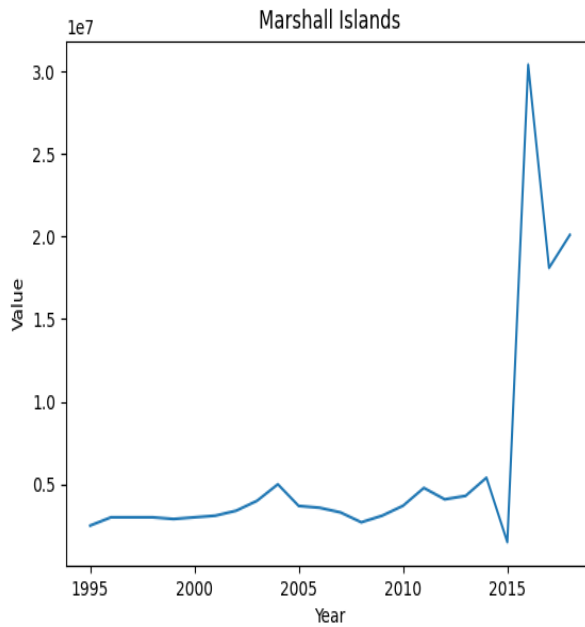
All the above mentioned values are in USD

The largest fall in income stands at -110000000.0

The deviation in income for every year is valued at 127833124.3939054

The variance stands at 1.6341307692307692e+16

Tourism Report for Marshall Islands



The stats for Marshall Islands is as follows:

* The average income from Tourism from 1995 to 2018 is : 5901666.710774102

*The current population of this country is 56086

*The highest income from Tourism stands at 30399999.6185303

*The lowest income from Tourism stands at 1500000.0

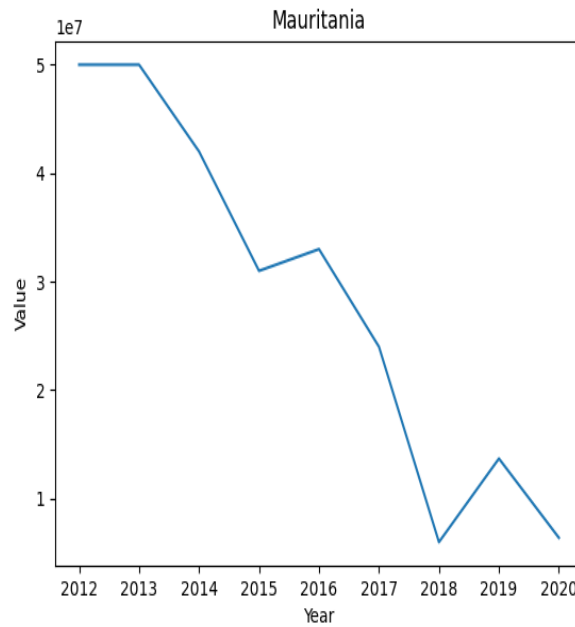
All the above mentioned values are in USD

The largest fall in income stands at -12299999.237060599

The deviation in income for every year is valued at 6884408.764688848

The variance stands at 47395084039324.625

Tourism Report for Mauritania



The stats for Mauritania is as follows:

* The average income from Tourism from 2012 to 2020 is : 28455555.54495917

*The current population of this country is 3545620

*The highest income from Tourism stands at 50000000.0

*The lowest income from Tourism stands at 6000000.0

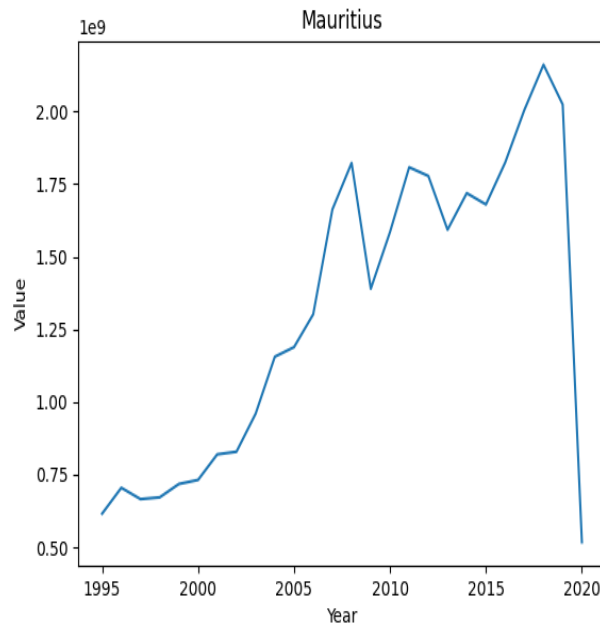
All the above mentioned values are in USD

The largest fall in income stands at -18000000.0

The deviation in income for every year is valued at 17201679.509731956

The variance stands at 295897777955532.25

Tourism Report for Mauritius



The stats for Mauritius is as follows:

* The average income from Tourism from 1995 to 2020 is : 1305230769.2307692

*The current population of this country is 1261208

*The highest income from Tourism stands at 2161000000.0

*The lowest income from Tourism stands at 518000000.0

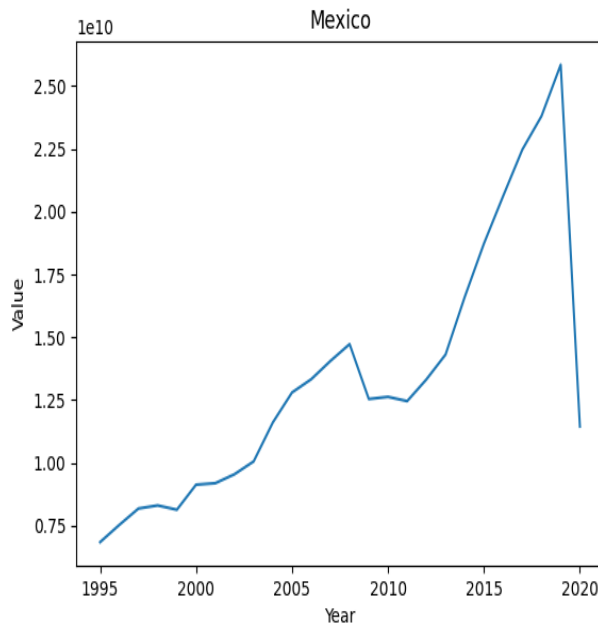
All the above mentioned values are in USD

The largest fall in income stands at -1506000000.0

The deviation in income for every year is valued at 525941541.062678

The variance stands at 2.766145046153846e+17

Tourism Report for Mexico



The stats for Mexico is as follows:

* The average income from Tourism from 1995 to 2020 is : 13393461538.461538

*The current population of this country is 119713203

*The highest income from Tourism stands at 25847000000.0

*The lowest income from Tourism stands at 6847000000.0

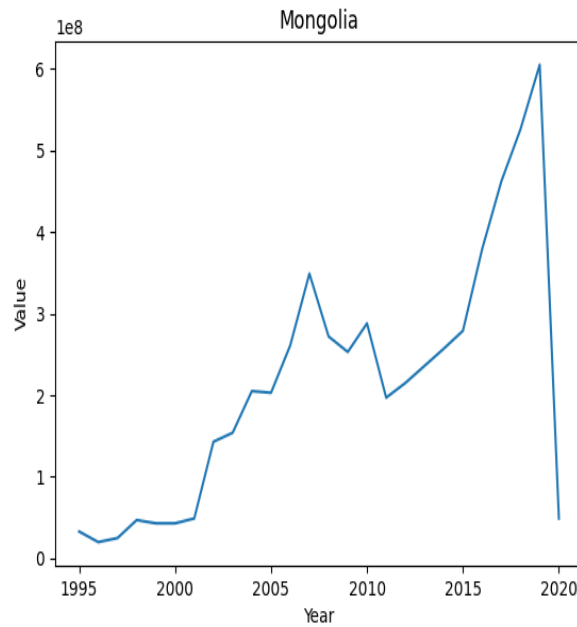
All the above mentioned values are in USD

The largest fall in income stands at -14398000000.0

The deviation in income for every year is valued at 5172809482.134591

The variance stands at 2.675795793846154e+19

Tourism Report for Mongolia



The stats for Mongolia is as follows:

* The average income from Tourism from 1995 to 2020 is : 215115384.6153846

*The current population of this country is 2987733

*The highest income from Tourism stands at 605000000.0

*The lowest income from Tourism stands at 20000000.0

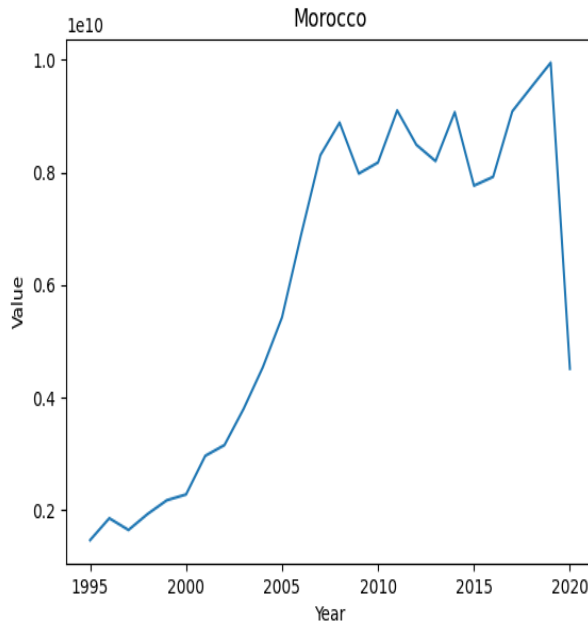
All the above mentioned values are in USD

The largest fall in income stands at -556000000.0

The deviation in income for every year is valued at 159040454.456865

The variance stands at 2.529386615384615e+16

Tourism Report for Morocco



The stats for Morocco is as follows:

* The average income from Tourism from 1995 to 2020 is : 5966307692.307693

*The current population of this country is 33465000

*The highest income from Tourism stands at 9949000000.0

*The lowest income from Tourism stands at 1469000000.0

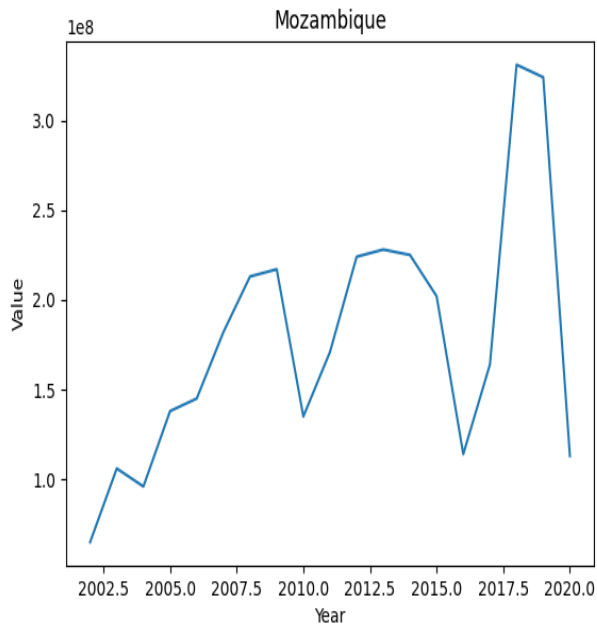
All the above mentioned values are in USD

The largest fall in income stands at -5435000000.0

The deviation in income for every year is valued at 3005924826.328573

The variance stands at 9.035584061538462e+18

Tourism Report for Mozambique



The stats for Mozambique is as follows:

* The average income from Tourism from 2002 to 2020 is : 178578947.36842105

*The current population of this country is 25041922

*The highest income from Tourism stands at 331000000.0

*The lowest income from Tourism stands at 65000000.0

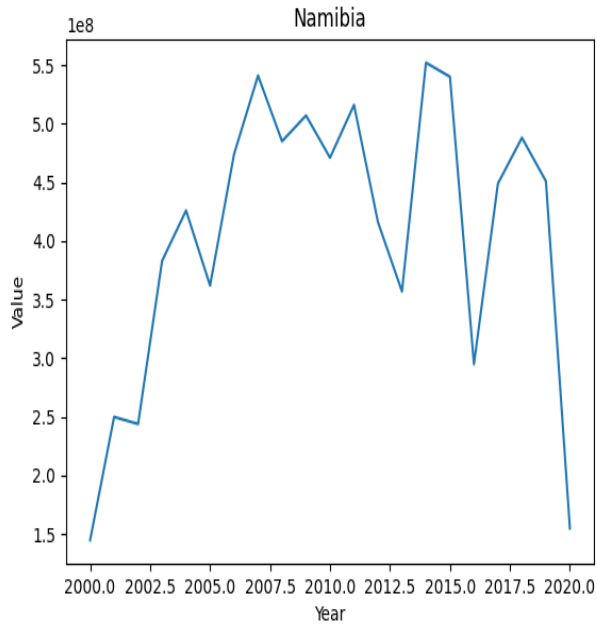
All the above mentioned values are in USD

The largest fall in income stands at -211000000.0

The deviation in income for every year is valued at 71749034.67370266

The variance stands at 5147923976608187.0

Tourism Report for Namibia



The stats for Namibia is as follows:

* The average income from Tourism from 2000 to 2020 is : 405095238.0952381

*The current population of this country is 2113077

*The highest income from Tourism stands at 552000000.0

*The lowest income from Tourism stands at 145000000.0

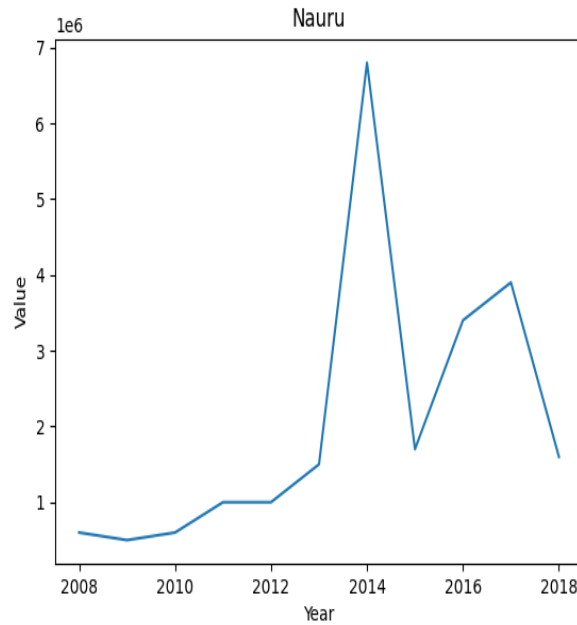
All the above mentioned values are in USD

The largest fall in income stands at -296000000.0

The deviation in income for every year is valued at 123462101.37605174

The variance stands at 1.5242890476190476e+16

Tourism Report for Nauru



The stats for Nauru is as follows:

* The average income from Tourism from 2008 to 2018 is : 2054545.4545454546

*The current population of this country is 10084

*The highest income from Tourism stands at 6800000.0

*The lowest income from Tourism stands at 500000.0

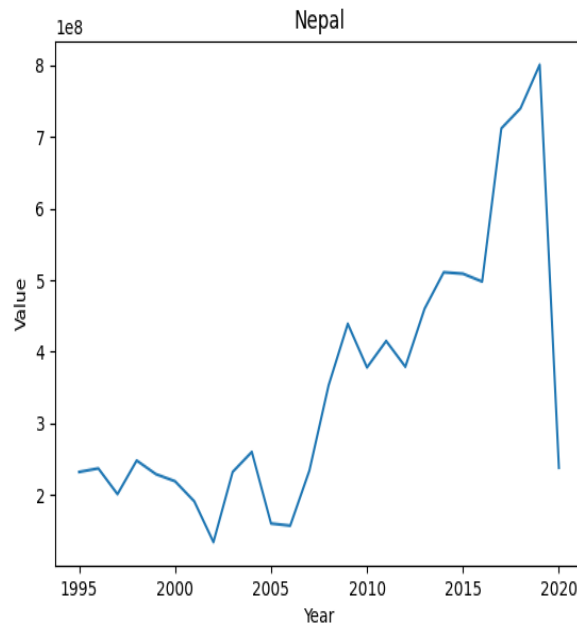
All the above mentioned values are in USD

The largest fall in income stands at -5100000.0

The deviation in income for every year is valued at 1929955.25148312

The variance stands at 3724727272727.273

Tourism Report for Nepal



The stats for Nepal is as follows:

* The average income from Tourism from 1995 to 2020 is : 352576923.0769231

*The current population of this country is 27646053

*The highest income from Tourism stands at 801000000.0

*The lowest income from Tourism stands at 134000000.0

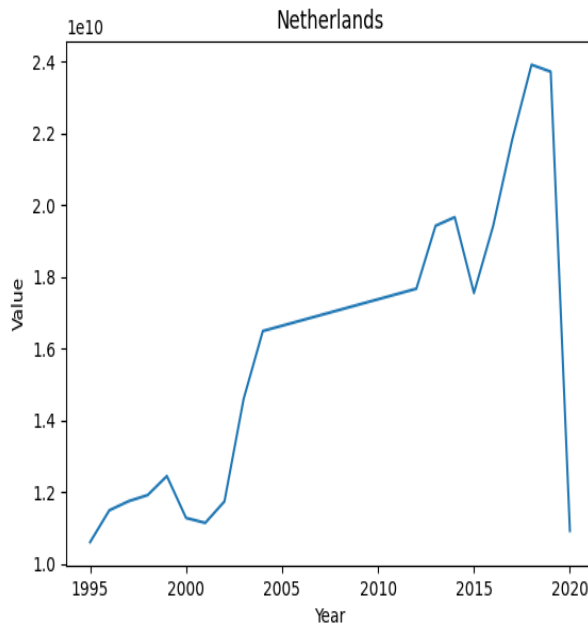
All the above mentioned values are in USD

The largest fall in income stands at -563000000.0

The deviation in income for every year is valued at 186522743.50907946

The variance stands at 3.479073384615385e+16

Tourism Report for Netherlands



The stats for Netherlands is as follows:

* The average income from Tourism from 1995 to 2020 is : 15667036852.384869

*The current population of this country is 16881000

*The highest income from Tourism stands at 23919099609.375

*The lowest income from Tourism stands at 10611000000.0

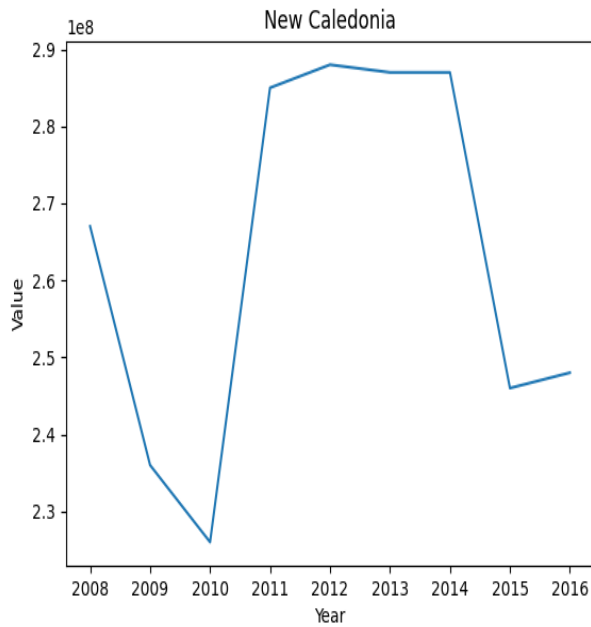
All the above mentioned values are in USD

The largest fall in income stands at -12797700195.3125

The deviation in income for every year is valued at 4624885999.640312

The variance stands at 2.138957050966897e+19

Tourism Report for New Caledonia



The stats for New Caledonia is as follows:

* The average income from Tourism from 2008 to 2016 is : 263333333.33333334

*The current population of this country is 268767

*The highest income from Tourism stands at 288000000.0

*The lowest income from Tourism stands at 226000000.0

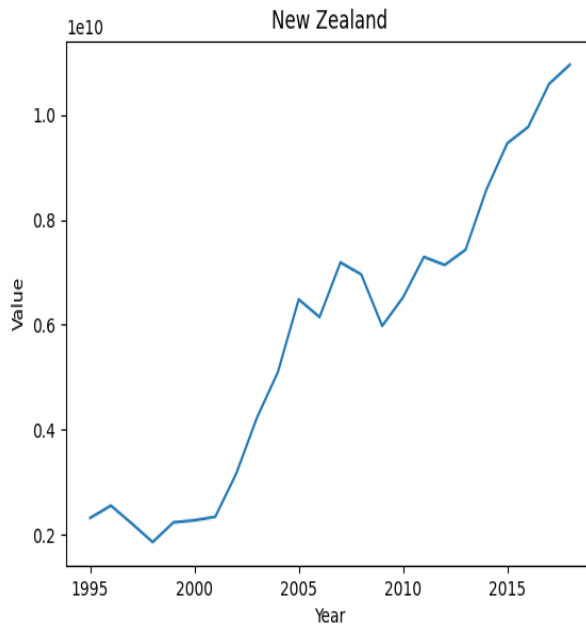
All the above mentioned values are in USD

The largest fall in income stands at -41000000.0

The deviation in income for every year is valued at 24718414.18861655

The variance stands at 611000000000000.0

Tourism Report for New Zealand



The stats for New Zealand is as follows:

* The average income from Tourism from 1995 to 2018 is : 5783583333.333333

*The current population of this country is 4547900

*The highest income from Tourism stands at 10961000000.0

*The lowest income from Tourism stands at 1857000000.0

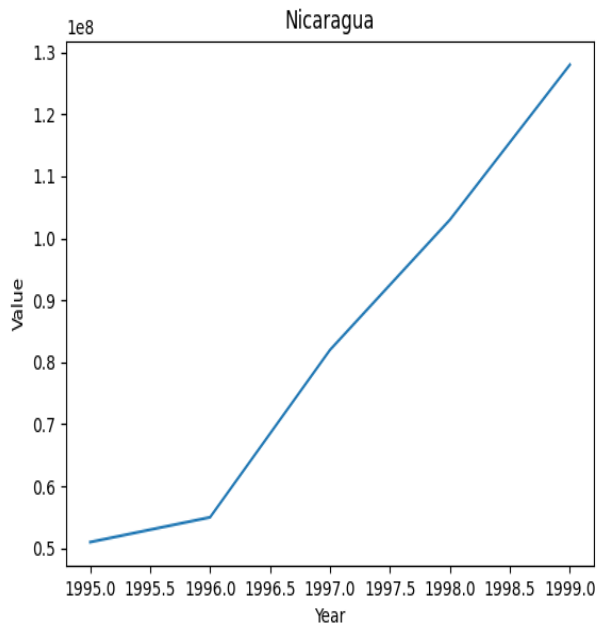
All the above mentioned values are in USD

The largest fall in income stands at -982000000.0

The deviation in income for every year is valued at 2918084733.946695

The variance stands at 8.515218514492754e+18

Tourism Report for Nicaragua



The stats for Nicaragua is as follows:

- * The average income from Tourism from 1995 to 1999 is : 83800000.0
- *The current population of this country is 6134270
- *The highest income from Tourism stands at 128000000.0
- *The lowest income from Tourism stands at 51000000.0

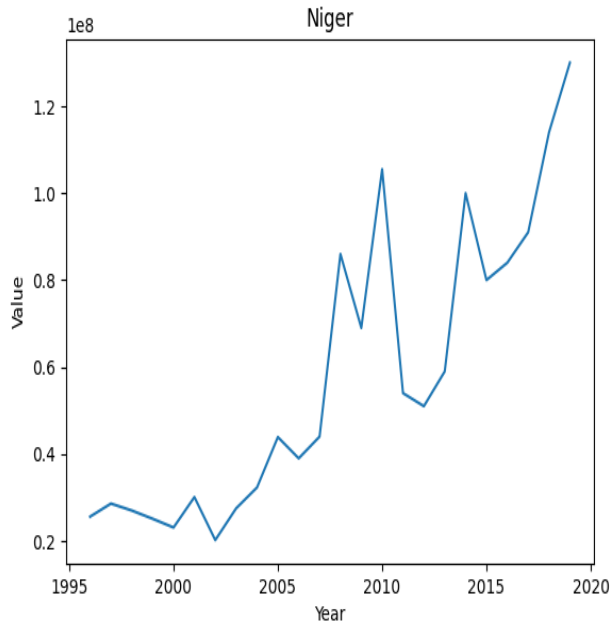
All the above mentioned values are in USD

The largest fall in income stands at 4000000.0

The deviation in income for every year is valued at 32522300.04166372

The variance stands at 1057700000000000.0

Tourism Report for Niae



The stats for Niger is as follows:

* The average income from Tourism from 1996 to 2019 is : 57912500.14305114

*The current population of this country is 17138707

*The highest income from Tourism stands at 130000000.0

*The lowest income from Tourism stands at 20200000.7629395

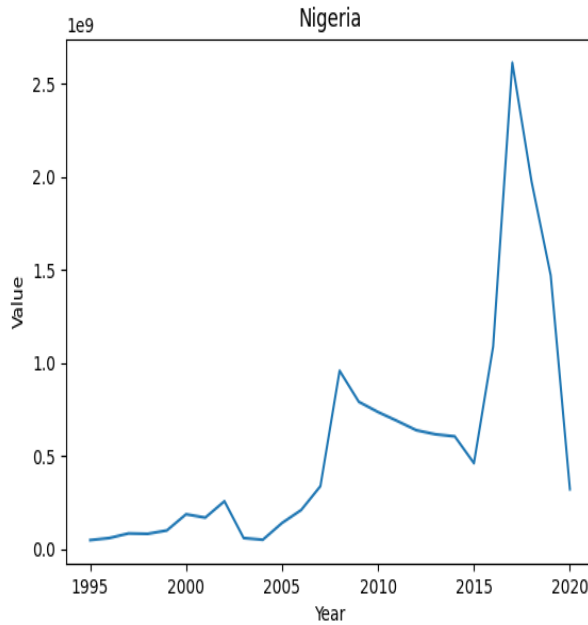
All the above mentioned values are in USD

The largest fall in income stands at -51500000.0

The deviation in income for every year is valued at 33159303.284326617

The variance stands at 1099539394301954.0

Tourism Report for Niaeeria



The stats for Nigeria is as follows:

* The average income from Tourism from 1995 to 2020 is : 566730769.2307693

*The current population of this country is 178517000

*The highest income from Tourism stands at 2615000000.0

*The lowest income from Tourism stands at 47000000.0

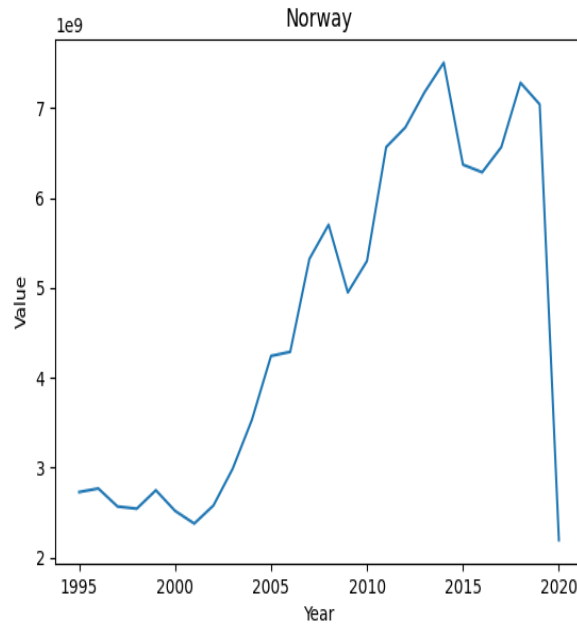
All the above mentioned values are in USD

The largest fall in income stands at -1150000000.0

The deviation in income for every year is valued at 635913488.3106228

The variance stands at 4.0438596461538464e+17

Tourism Report for Norway



The stats for Norway is as follows:

* The average income from Tourism from 1995 to 2020 is : 4651307692.307693

*The current population of this country is 5156450

*The highest income from Tourism stands at 7503000000.0

*The lowest income from Tourism stands at 2196000000.0

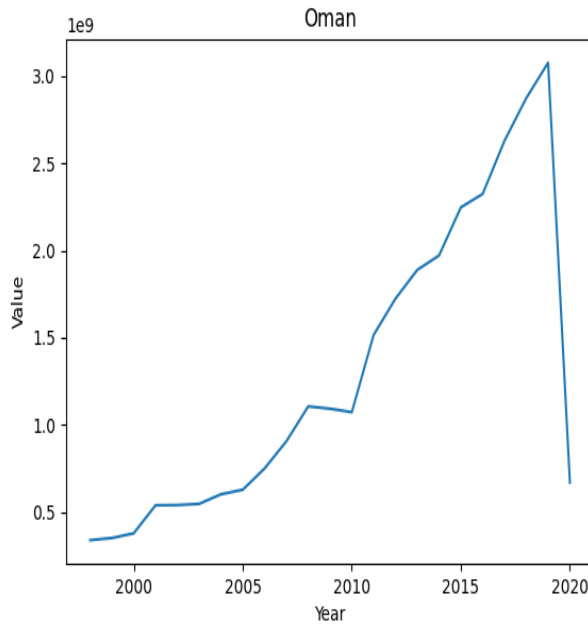
All the above mentioned values are in USD

The largest fall in income stands at -4844000000.0

The deviation in income for every year is valued at 1903857195.6789358

The variance stands at 3.6246722215384617e+18

Tourism Report for Oman



The stats for Oman is as follows:

* The average income from Tourism from 1998 to 2020 is : 1293739130.4347825

*The current population of this country is 4089076

*The highest income from Tourism stands at 3077000000.0

*The lowest income from Tourism stands at 338000000.0

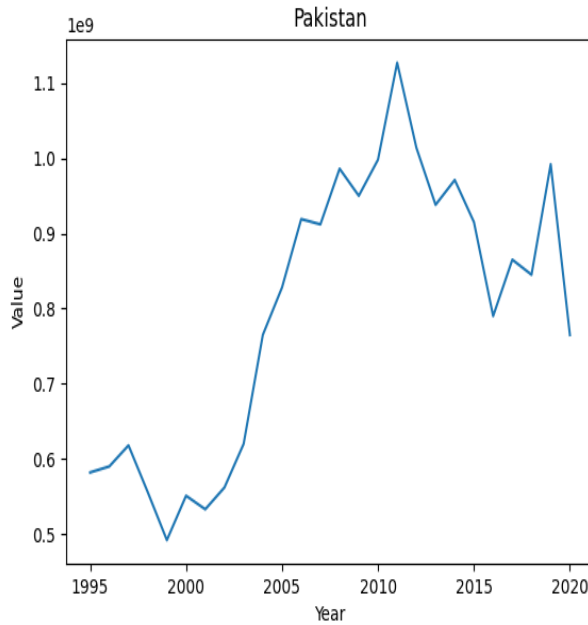
All the above mentioned values are in USD

The largest fall in income stands at -2408000000.0

The deviation in income for every year is valued at 871462001.3304343

The variance stands at 7.594460197628458e+17

Tourism Report for Pakistan



The stats for Pakistan is as follows:

* The average income from Tourism from 1995 to 2020 is : 795538461.5384616

*The current population of this country is 188410000

*The highest income from Tourism stands at 1127000000.0

*The lowest income from Tourism stands at 492000000.0

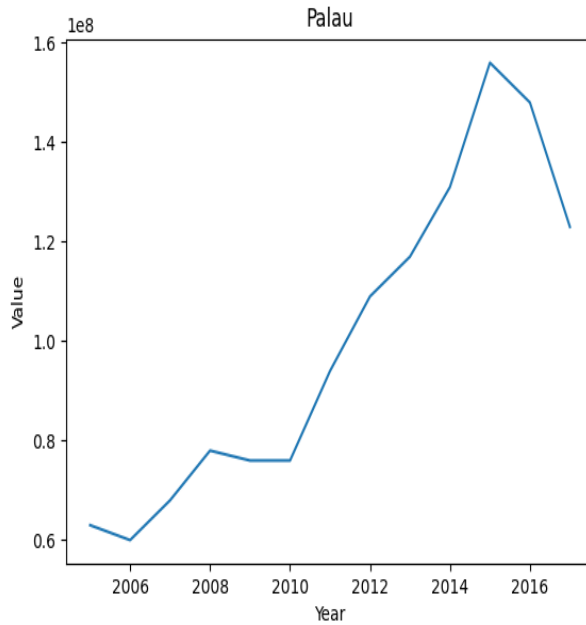
All the above mentioned values are in USD

The largest fall in income stands at -227000000.0

The deviation in income for every year is valued at 188111930.67303962

The variance stands at 3.538609846153846e+16

Tourism Report for Palau



The stats for Palau is as follows:

* The average income from Tourism from 2005 to 2017 is : 99923076.92307693

*The current population of this country is 20901

*The highest income from Tourism stands at 156000000.0

*The lowest income from Tourism stands at 60000000.0

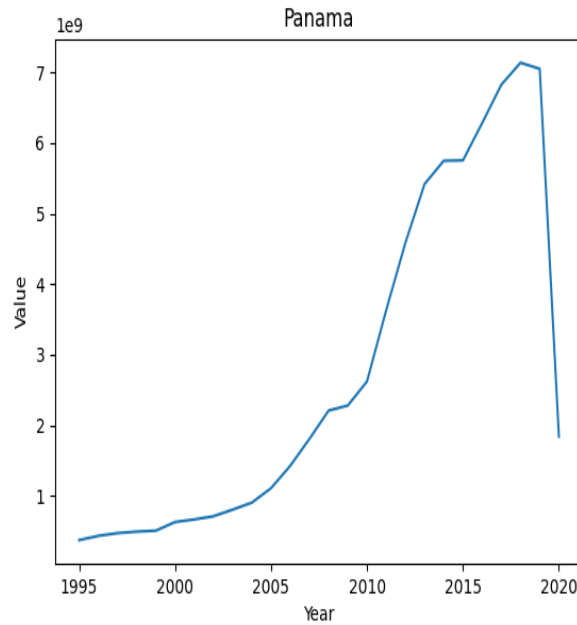
All the above mentioned values are in USD

The largest fall in income stands at -25000000.0

The deviation in income for every year is valued at 32869594.710161187

The variance stands at 1080410256410256.4

Tourism Report for Panama



The stats for Panama is as follows:

* The average income from Tourism from 1995 to 2020 is : 2758076923.076923

*The current population of this country is 3713312

*The highest income from Tourism stands at 7139000000.0

*The lowest income from Tourism stands at 372000000.0

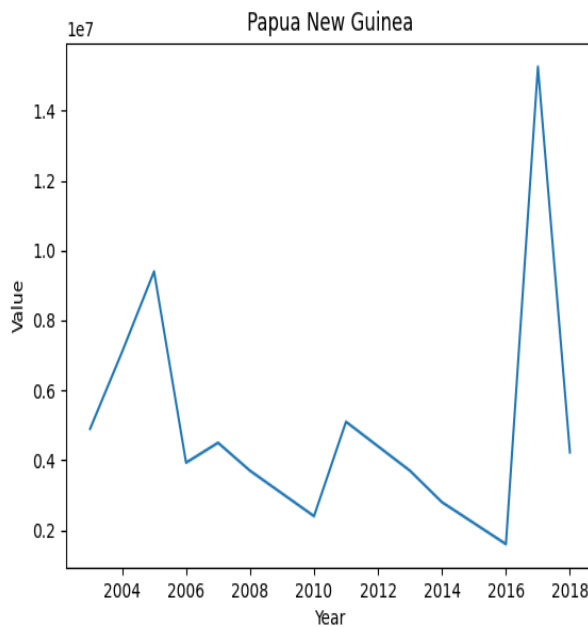
All the above mentioned values are in USD

The largest fall in income stands at -5211000000.0

The deviation in income for every year is valued at 2444770286.518992

The variance stands at 5.976901753846154e+18

Tourism Report for Papua New Guinea



The stats for Papua New Guinea is as follows:

* The average income from Tourism from 2003 to 2018 is : 5278461.538828334

*The current population of this country is 7398500

*The highest income from Tourism stands at 15260000.2288818

*The lowest income from Tourism stands at 1600000.02384186

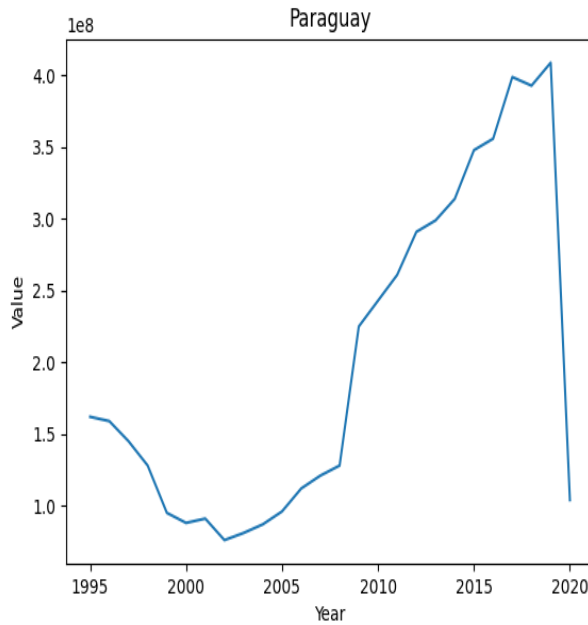
All the above mentioned values are in USD

The largest fall in income stands at -11030000.20980831

The deviation in income for every year is valued at 3612217.339122984

The variance stands at 13048114105060.732

Tourism Report for Paraguav



The stats for Paraguay is as follows:

* The average income from Tourism from 1995 to 2020 is : 200423076.92307693

*The current population of this country is 6893727

*The highest income from Tourism stands at 409000000.0

*The lowest income from Tourism stands at 76000000.0

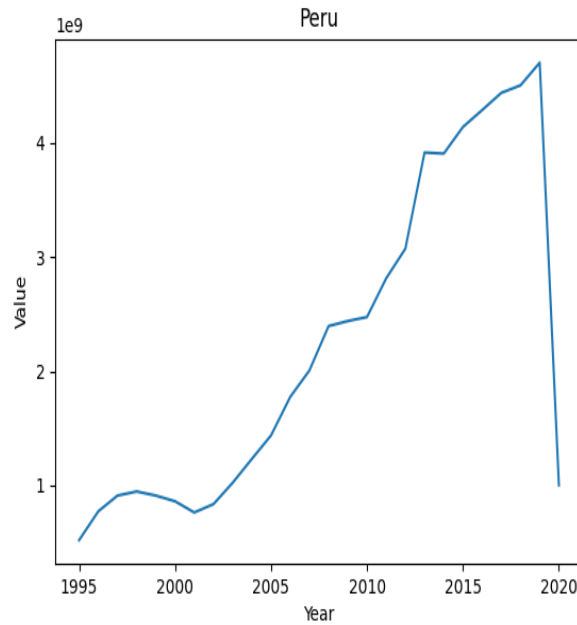
All the above mentioned values are in USD

The largest fall in income stands at -305000000.0

The deviation in income for every year is valued at 115296200.48446456

The variance stands at 1.3293213846153846e+16

Tourism Report for Peru



The stats for Peru is as follows:

* The average income from Tourism from 1995 to 2020 is : 2234500000.0

*The current population of this country is 30814175

*The highest income from Tourism stands at 4703000000.0

*The lowest income from Tourism stands at 521000000.0

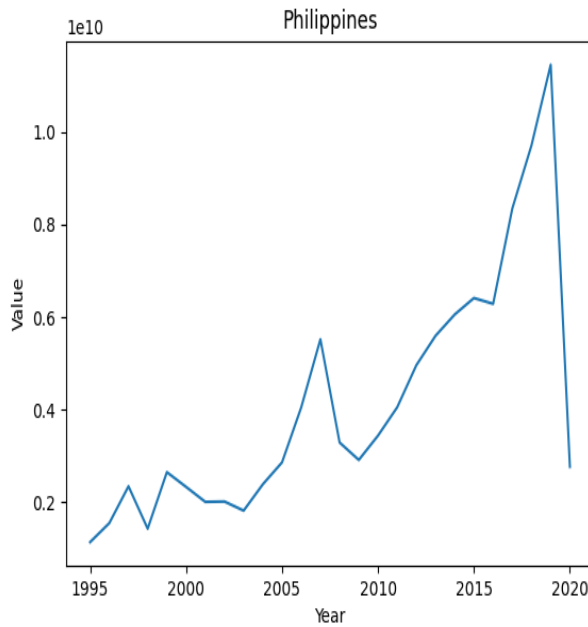
All the above mentioned values are in USD

The largest fall in income stands at -3701000000.0

The deviation in income for every year is valued at 1440520079.6934419

The variance stands at 2.0750981e+18

Tourism Report for Philippines



The stats for Philippines is as follows:

* The average income from Tourism from 1995 to 2020 is : 4132615384.6153846

*The current population of this country is 100697400

*The highest income from Tourism stands at 11455000000.0

*The lowest income from Tourism stands at 1141000000.0

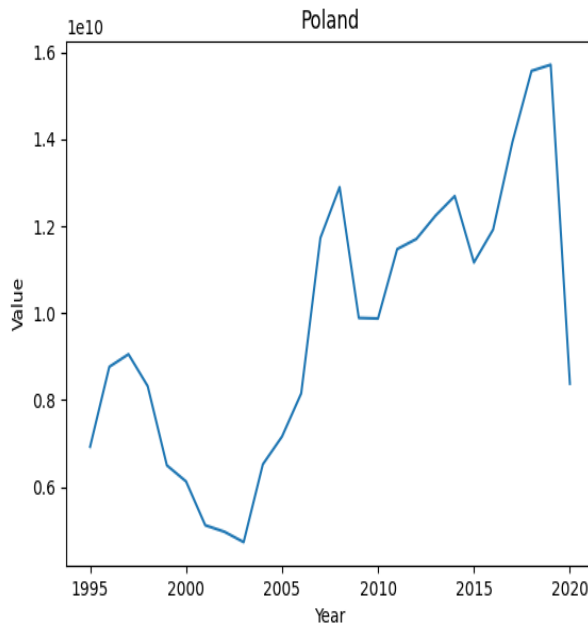
All the above mentioned values are in USD

The largest fall in income stands at -8686000000.0

The deviation in income for every year is valued at 2652747361.9162917

The variance stands at 7.037068566153846e+18

Tourism Report for Poland



The stats for Poland is as follows:

* The average income from Tourism from 1995 to 2020 is : 9673807692.307692

*The current population of this country is 38496000

*The highest income from Tourism stands at 15712000000.0

*The lowest income from Tourism stands at 4733000000.0

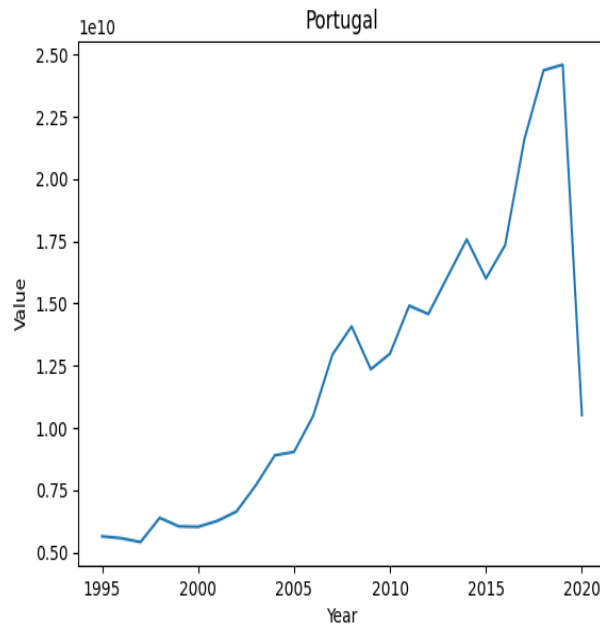
All the above mentioned values are in USD

The largest fall in income stands at -7333000000.0

The deviation in income for every year is valued at 3194101063.1378684

The variance stands at 1.0202281601538462e+19

Tourism Report for Portugal



The stats for Portugal is as follows:

* The average income from Tourism from 1995 to 2020 is : 12078961538.461538

*The current population of this country is 10477800

*The highest income from Tourism stands at 24592000000.0

*The lowest income from Tourism stands at 5415000000.0

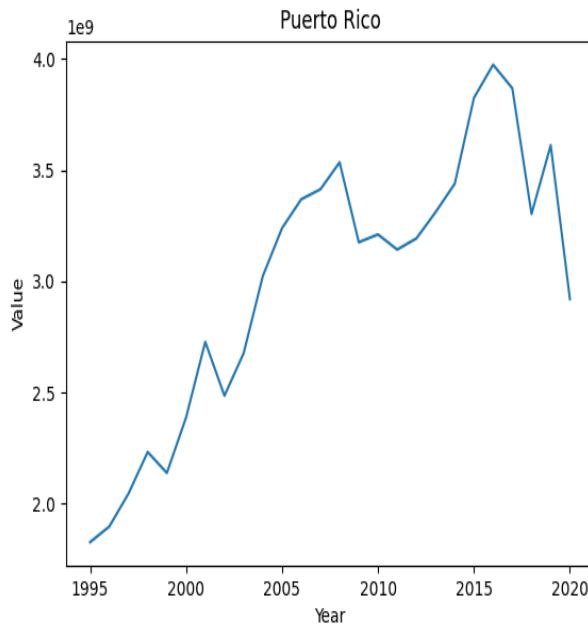
All the above mentioned values are in USD

The largest fall in income stands at -14070000000.0

The deviation in income for every year is valued at 5823073006.451279

The variance stands at 3.390817923846154e+19

Tourism Report for Puerto Rico



The stats for Puerto Rico is as follows:

* The average income from Tourism from 1995 to 2020 is : 2999230769.230769

*The current population of this country is 3615086

*The highest income from Tourism stands at 3974000000.0

*The lowest income from Tourism stands at 1828000000.0

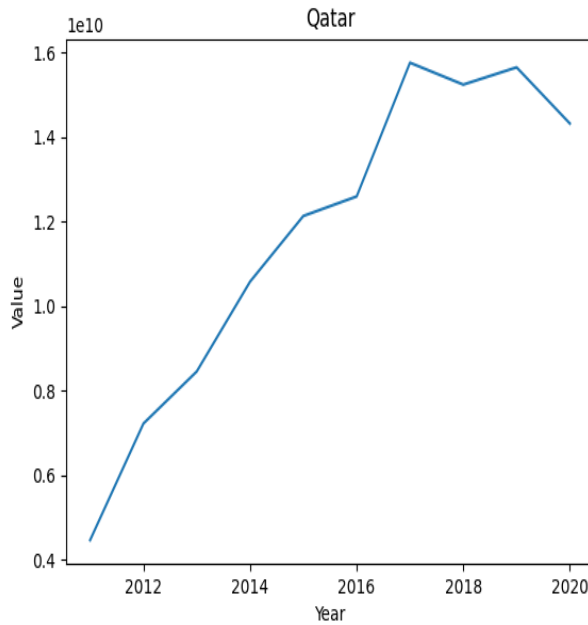
All the above mentioned values are in USD

The largest fall in income stands at -691000000.0

The deviation in income for every year is valued at 618843651.1877493

The variance stands at 3.8296746461538464e+17

Tourism Report for Qatar



The stats for Qatar is as follows:

* The average income from Tourism from 2011 to 2020 is : 11639600000.0

*The current population of this country is 2269672

*The highest income from Tourism stands at 15757000000.0

*The lowest income from Tourism stands at 4463000000.0

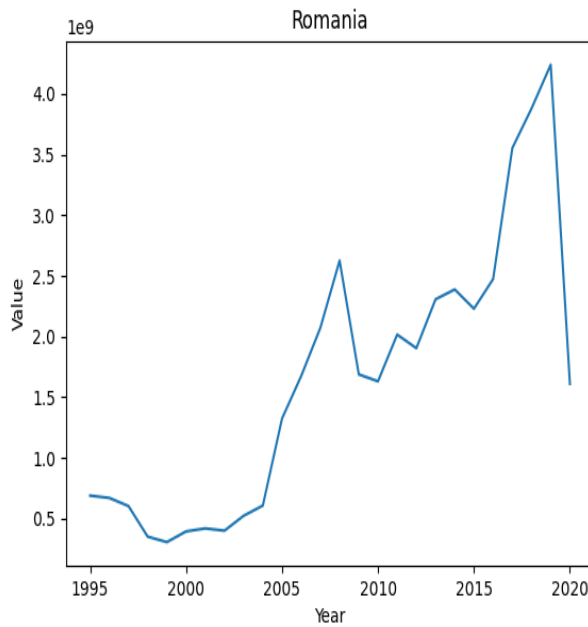
All the above mentioned values are in USD

The largest fall in income stands at -1329000000.0

The deviation in income for every year is valued at 3896161649.623896

The variance stands at 1.51800756e+19

Tourism Report for Romania



The stats for Romania is as follows:

* The average income from Tourism from 1995 to 2020 is : 1637692307.6923077

*The current population of this country is 19942642

*The highest income from Tourism stands at 4240000000.0

*The lowest income from Tourism stands at 306000000.0

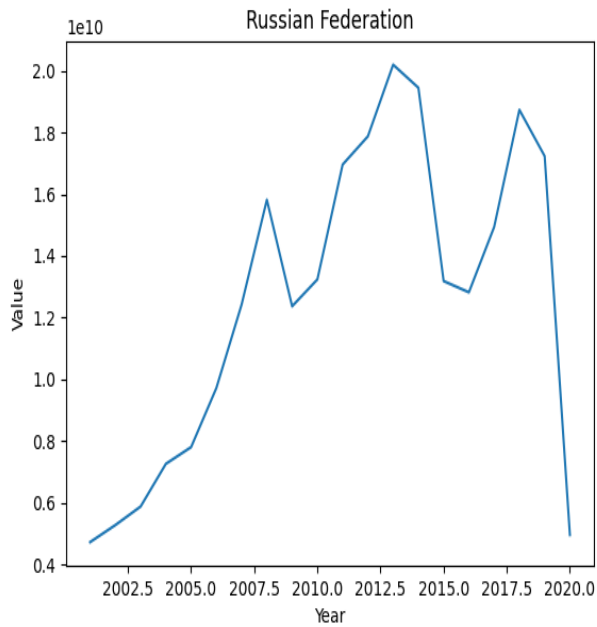
All the above mentioned values are in USD

The largest fall in income stands at -2629000000.0

The deviation in income for every year is valued at 1135111757.290207

The variance stands at 1.2884787015384614e+18

Tourism Report for Russian Federation



The stats for Russian Federation is as follows:

* The average income from Tourism from 2001 to 2020 is : 12544400000.0

*The current population of this country is 146233000

*The highest income from Tourism stands at 20198000000.0

*The lowest income from Tourism stands at 4726000000.0

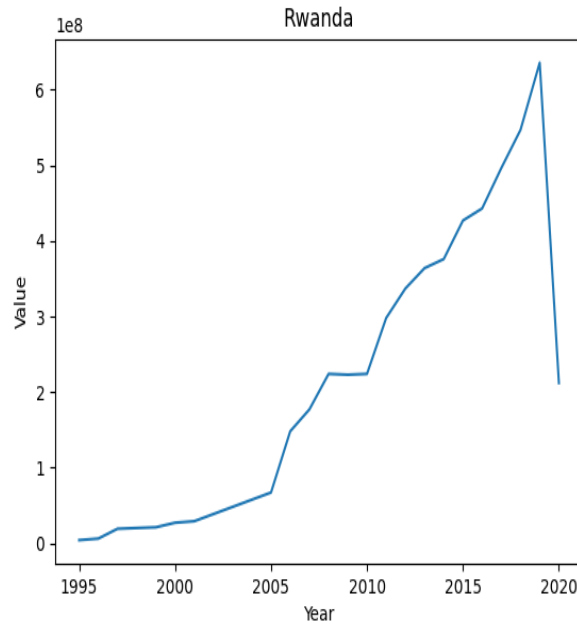
All the above mentioned values are in USD

The largest fall in income stands at -12274000000.0

The deviation in income for every year is valued at 5161721656.88522

The variance stands at 2.6643370463157895e+19

Tourism Report for Rwanda



The stats for Rwanda is as follows:

* The average income from Tourism from 1995 to 2020 is : 231539131.4962636

*The current population of this country is 10996891

*The highest income from Tourism stands at 635900024.414063

*The lowest income from Tourism stands at 4000000.0

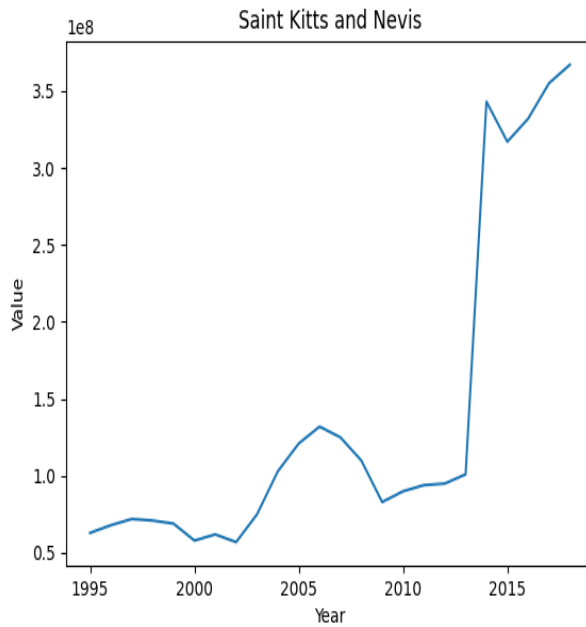
All the above mentioned values are in USD

The largest fall in income stands at -423900024.414063

The deviation in income for every year is valued at 193935977.54821432

The variance stands at 3.761116338758149e+16

Tourism Report for Saint Kitts and Nevis



The stats for Saint Kitts and Nevis is as follows:

* The average income from Tourism from 1995 to 2018 is : 140125000.0

*The current population of this country is 55000

*The highest income from Tourism stands at 367000000.0

*The lowest income from Tourism stands at 57000000.0

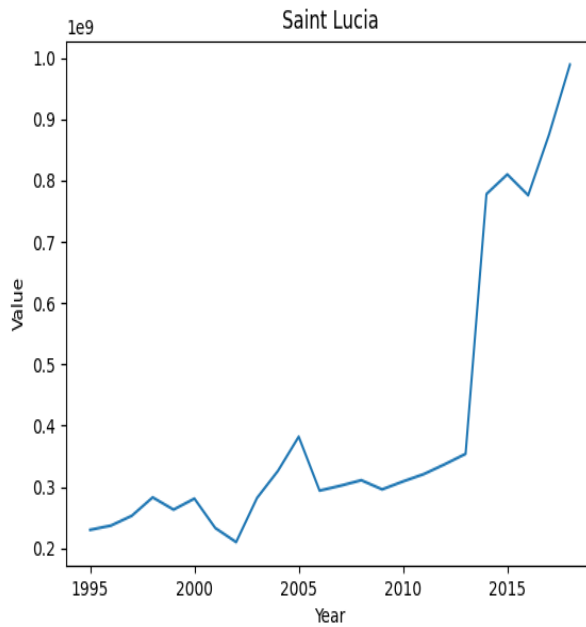
All the above mentioned values are in USD

The largest fall in income stands at -27000000.0

The deviation in income for every year is valued at 108537035.35419723

The variance stands at 1.178028804347826e+16

Tourism Report for Saint Lucia



The stats for Saint Lucia is as follows:

* The average income from Tourism from 1995 to 2018 is : 405500000.0

*The current population of this country is 184000

*The highest income from Tourism stands at 989000000.0

*The lowest income from Tourism stands at 210000000.0

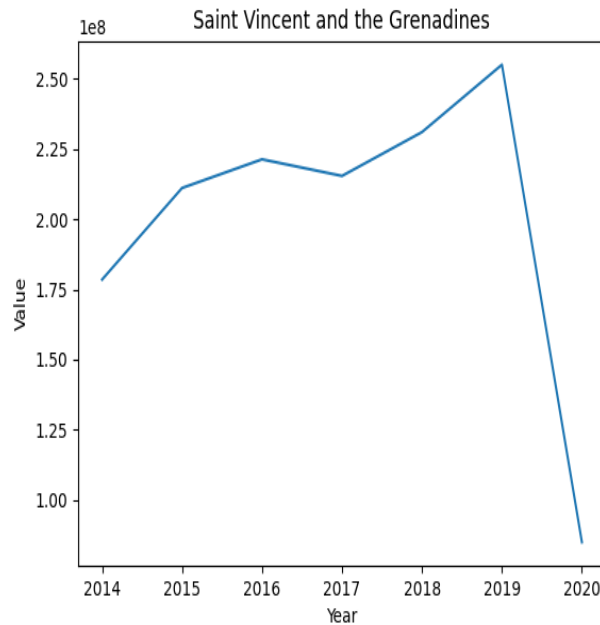
All the above mentioned values are in USD

The largest fall in income stands at -88000000.0

The deviation in income for every year is valued at 236989634.70270538

The variance stands at 5.6164086956521736e+16

Tourism Report for Saint Vincent and the Grenadines



The stats for Saint Vincent and the Grenadines is as follows:

* The average income from Tourism from 2014 to 2020 is : 199614286.15025115

*The current population of this country is 109000

*The highest income from Tourism stands at 255000000.0

*The lowest income from Tourism stands at 85000000.0

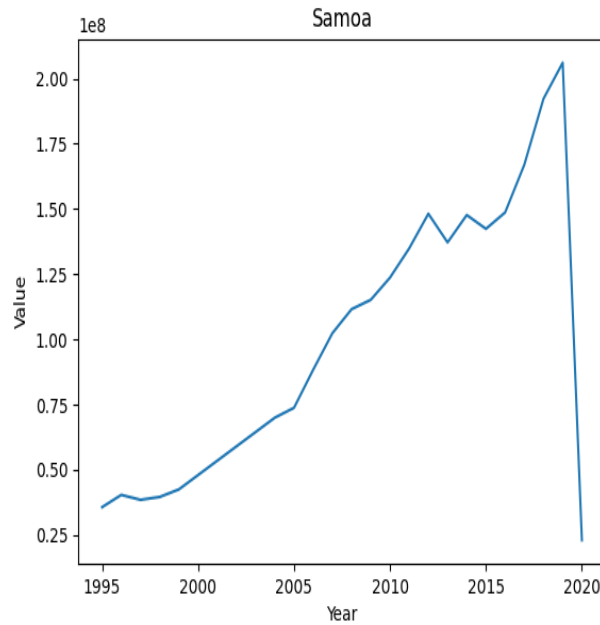
All the above mentioned values are in USD

The largest fall in income stands at -170000000.0

The deviation in income for every year is valued at 55507159.675273

The variance stands at 3081044775216253.5

Tourism Report for Samoa



The stats for Samoa is as follows:

* The average income from Tourism from 1995 to 2020 is : 105880443.65969566

*The current population of this country is 187820

*The highest income from Tourism stands at 206100006.103516

*The lowest income from Tourism stands at 23059999.4659424

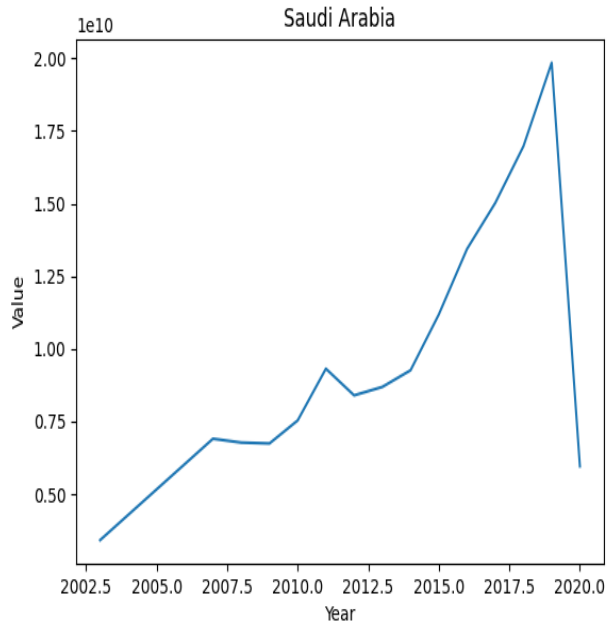
All the above mentioned values are in USD

The largest fall in income stands at -183040006.6375736

The deviation in income for every year is valued at 54279038.99815721

The variance stands at 2946214074563471.0

Tourism Report for Saudi Arabia



The stats for Saudi Arabia is as follows:

* The average income from Tourism from 2003 to 2020 is : 9964933333.333334

*The current population of this country is 30770375

*The highest income from Tourism stands at 19849000000.0

*The lowest income from Tourism stands at 3418000000.0

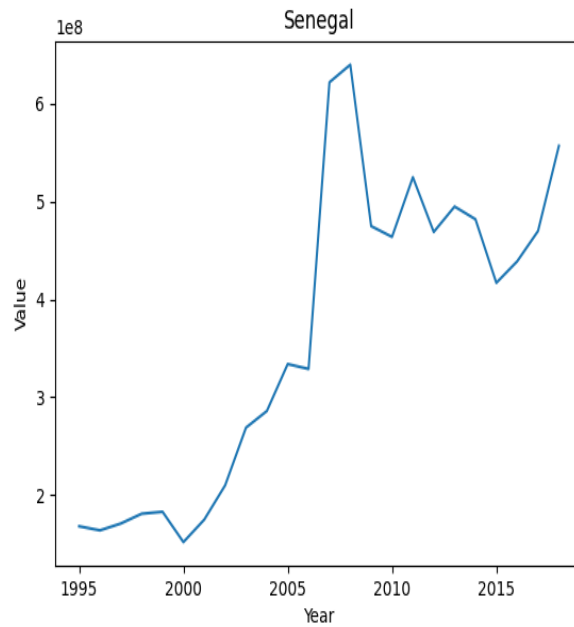
All the above mentioned values are in USD

The largest fall in income stands at -13889000000.0

The deviation in income for every year is valued at 4516722523.2884245

The variance stands at 2.0400782352380953e+19

Tourism Report for Senegal



The stats for Senegal is as follows:

* The average income from Tourism from 1995 to 2018 is : 361549179.71293133

*The current population of this country is 13508715

*The highest income from Tourism stands at 640000000.0

*The lowest income from Tourism stands at 152000000.0

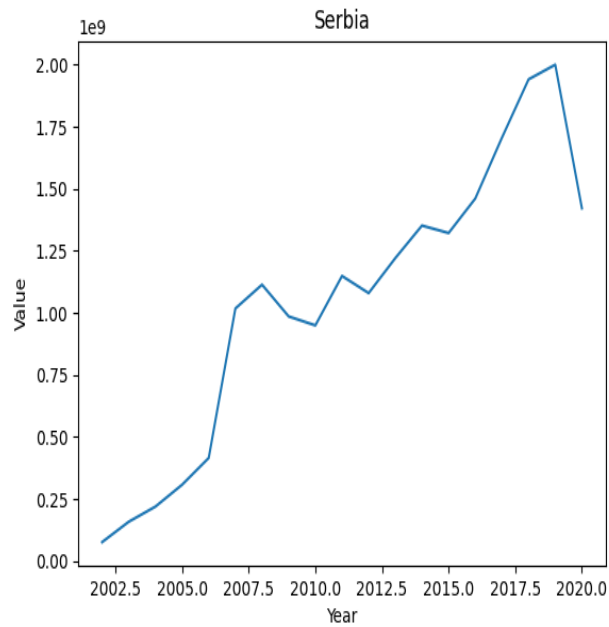
All the above mentioned values are in USD

The largest fall in income stands at -165000000.0

The deviation in income for every year is valued at 160613794.5902546

The variance stands at 2.5796791012680504e+16

Tourism Report for Serbia



The stats for Serbia is as follows:

* The average income from Tourism from 2002 to 2020 is : 1047473684.2105263

*The current population of this country is 7186862

*The highest income from Tourism stands at 2000000000.0

*The lowest income from Tourism stands at 77000000.0

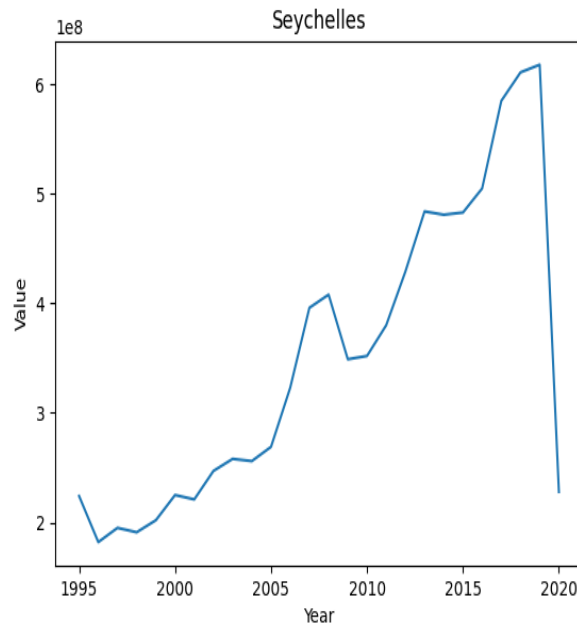
All the above mentioned values are in USD

The largest fall in income stands at -578000000.0

The deviation in income for every year is valued at 579284843.427274

The variance stands at 3.355709298245614e+17

Tourism Report for Sevchelles



The stats for Seychelles is as follows:

* The average income from Tourism from 1995 to 2020 is : 350076923.0769231

*The current population of this country is 89949

*The highest income from Tourism stands at 618000000.0

*The lowest income from Tourism stands at 182000000.0

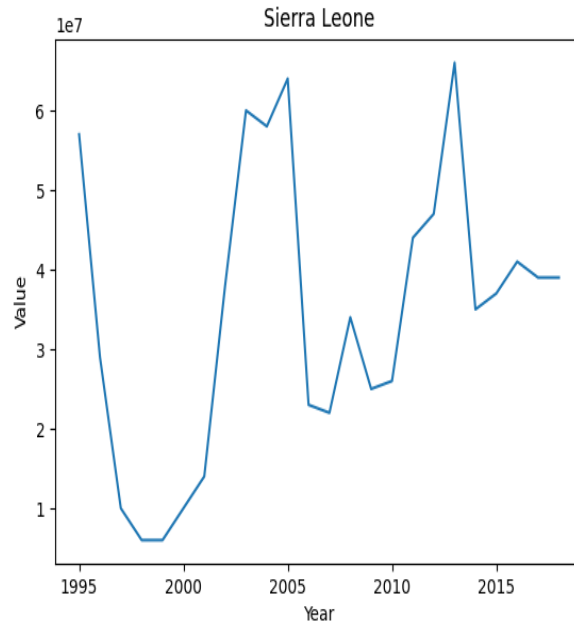
All the above mentioned values are in USD

The largest fall in income stands at -390000000.0

The deviation in income for every year is valued at 138893606.21048707

The variance stands at 1.929143384615385e+16

Tourism Report for Sierra Leone



The stats for Sierra Leone is as follows:

* The average income from Tourism from 1995 to 2018 is : 34583333.333333336

*The current population of this country is 6205000

*The highest income from Tourism stands at 66000000.0

*The lowest income from Tourism stands at 6000000.0

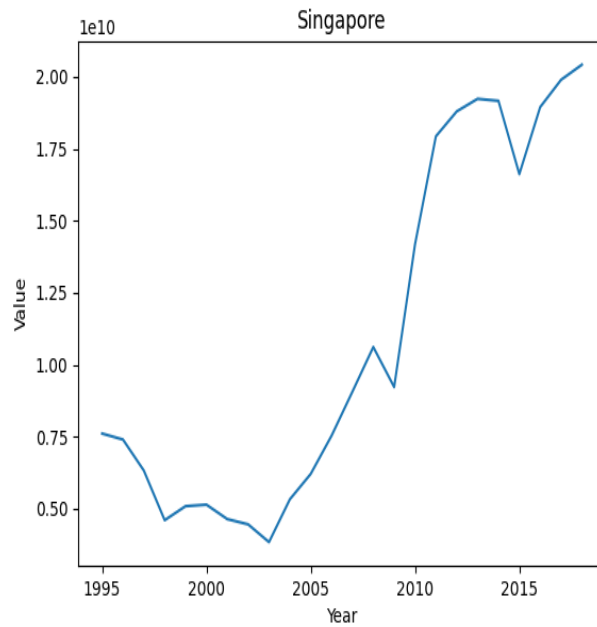
All the above mentioned values are in USD

The largest fall in income stands at -41000000.0

The deviation in income for every year is valued at 18232595.433231223

The variance stands at 332427536231884.06

Tourism Report for Singapore



The stats for Singapore is as follows:

* The average income from Tourism from 1995 to 2018 is : 10927250000.0

*The current population of this country is 5469700

*The highest income from Tourism stands at 20416000000.0

*The lowest income from Tourism stands at 3842000000.0

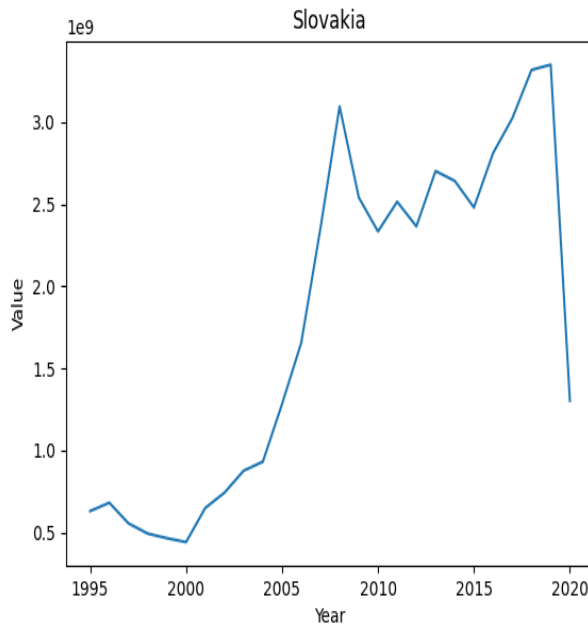
All the above mentioned values are in USD

The largest fall in income stands at -2544000000.0

The deviation in income for every year is valued at 6187530899.35192

The variance stands at 3.828553863043478e+19

Tourism Report for Slovakia



The stats for Slovakia is as follows:

* The average income from Tourism from 1995 to 2020 is : 1778230769.2307692

*The current population of this country is 5415949

*The highest income from Tourism stands at 3350000000.0

*The lowest income from Tourism stands at 441000000.0

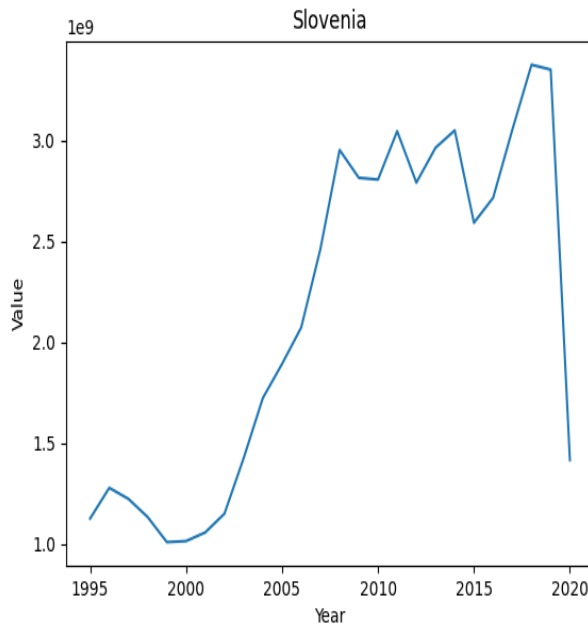
All the above mentioned values are in USD

The largest fall in income stands at -2047000000.0

The deviation in income for every year is valued at 1038242719.5099345

The variance stands at 1.0779479446153846e+18

Tourism Report for Slovenia



The stats for Slovenia is as follows:

* The average income from Tourism from 1995 to 2020 is : 2136369234.5252404

*The current population of this country is 2064966

*The highest income from Tourism stands at 3377500000.0

*The lowest income from Tourism stands at 1011000000.0

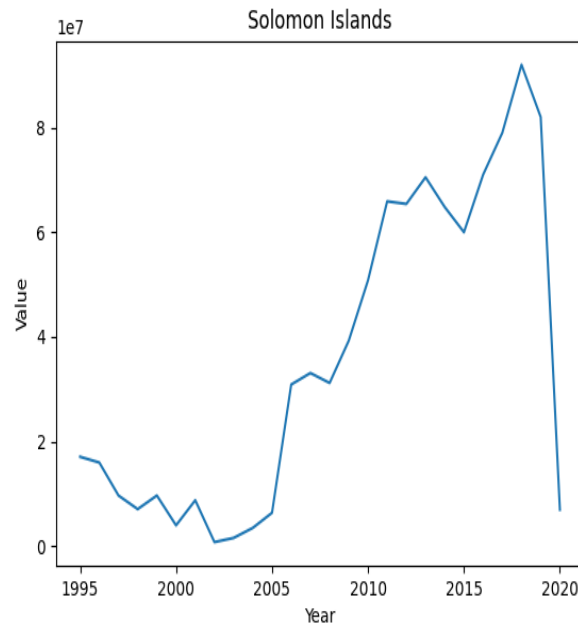
All the above mentioned values are in USD

The largest fall in income stands at -1935100097.65625

The deviation in income for every year is valued at 857418213.9163302

The variance stands at 7.351659935554698e+17

Tourism Report for Solomon Islands



The stats for Solomon Islands is as follows:

* The average income from Tourism from 1995 to 2020 is : 35677692.44771737

*The current population of this country is 581344

*The highest income from Tourism stands at 92000000.0

*The lowest income from Tourism stands at 800000.011920929

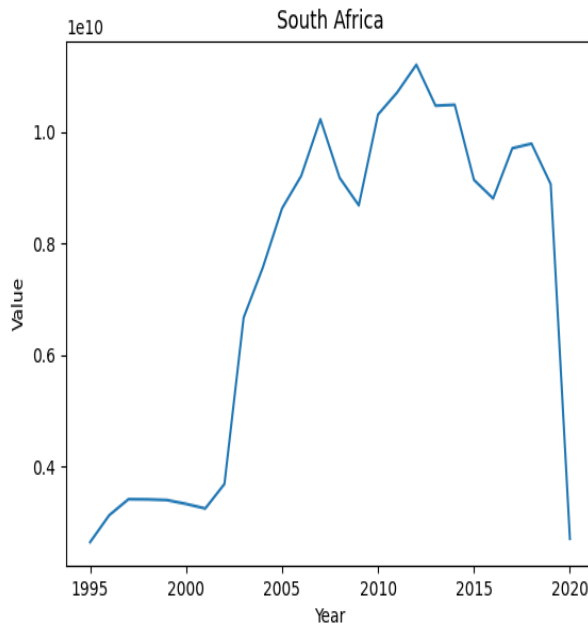
All the above mentioned values are in USD

The largest fall in income stands at -75000000.0

The deviation in income for every year is valued at 30264764.85441773

The variance stands at 915955991693198.8

Tourism Report for South Africa



The stats for South Africa is as follows:

* The average income from Tourism from 1995 to 2020 is : 7265076923.076923

*The current population of this country is 54002000

*The highest income from Tourism stands at 11202000000.0

*The lowest income from Tourism stands at 2654000000.0

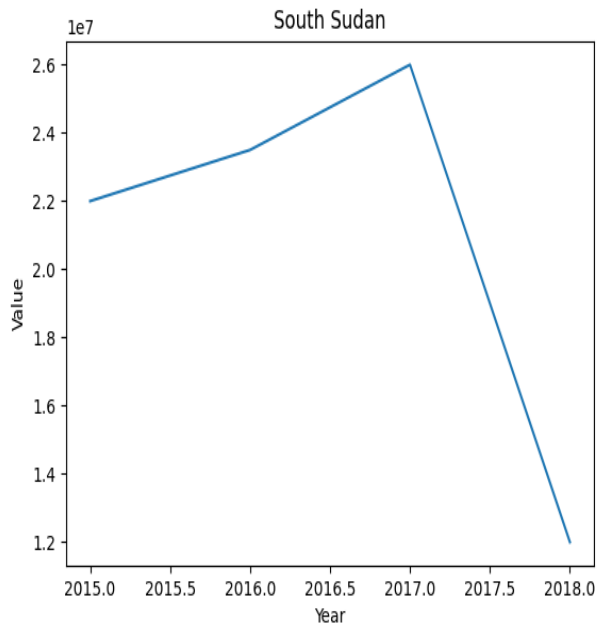
All the above mentioned values are in USD

The largest fall in income stands at -6348000000.0

The deviation in income for every year is valued at 3142580645.5596576

The variance stands at 9.875813113846153e+18

Tourism Report for South Sudan



The stats for South Sudan is as follows:

* The average income from Tourism from 2015 to 2018 is : 20875000.0

*The current population of this country is 11384393

*The highest income from Tourism stands at 26000000.0

*The lowest income from Tourism stands at 12000000.0

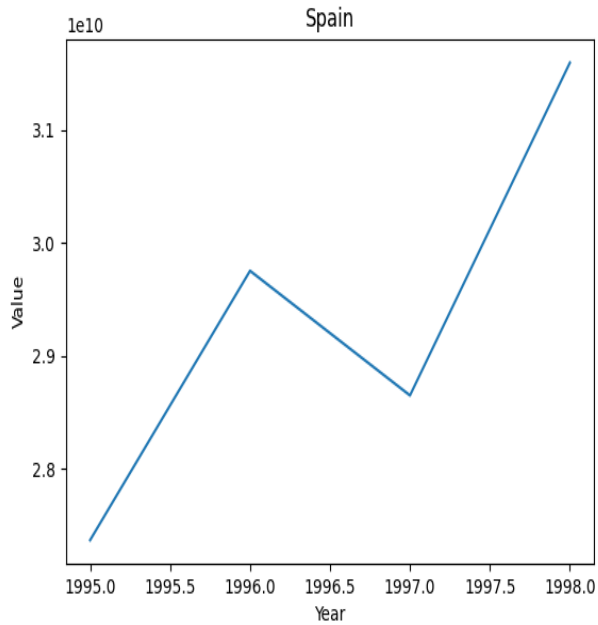
All the above mentioned values are in USD

The largest fall in income stands at -14000000.0

The deviation in income for every year is valued at 6142407.2371234605

The variance stands at 37729166666666.664

Tourism Report for Spain



The stats for Spain is as follows:

* The average income from Tourism from 1995 to 1998 is : 29340250000.0

*The current population of this country is 46507760

*The highest income from Tourism stands at 31592000000.0

*The lowest income from Tourism stands at 27369000000.0

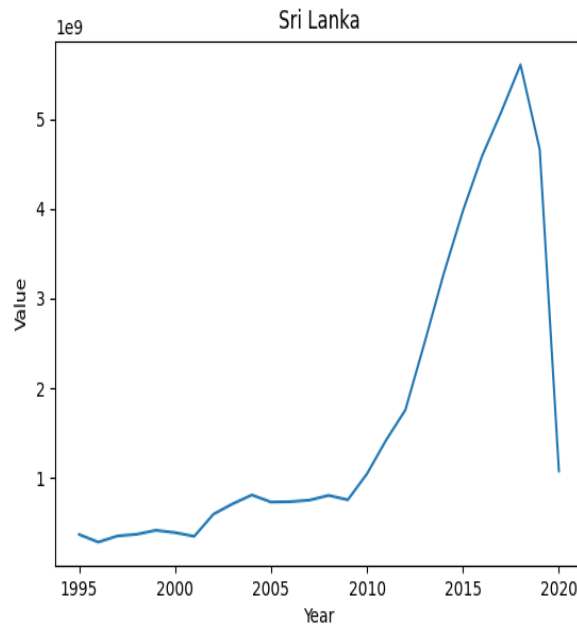
All the above mentioned values are in USD

The largest fall in income stands at -1102000000.0

The deviation in income for every year is valued at 1789110277.0185335

The variance stands at 3.2009155833333335e+18

Tourism Report for Sri Lanka



The stats for Sri Lanka is as follows:

* The average income from Tourism from 1995 to 2020 is : 1669307692.3076923

*The current population of this country is 20277597

*The highest income from Tourism stands at 5608000000.0

*The lowest income from Tourism stands at 282000000.0

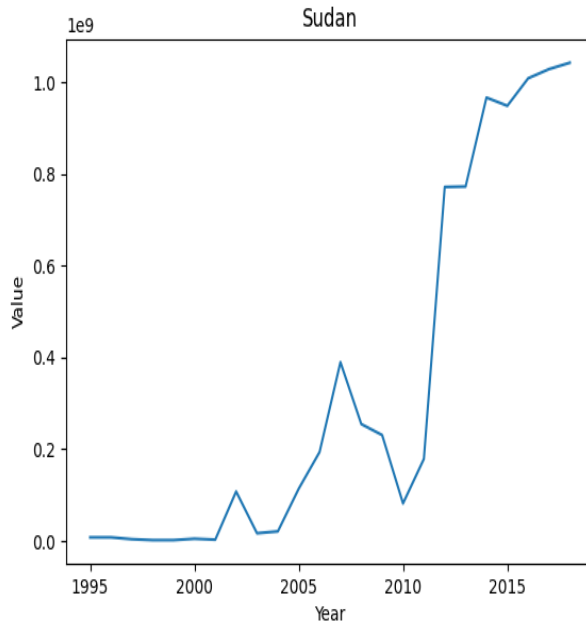
All the above mentioned values are in USD

The largest fall in income stands at -3587000000.0

The deviation in income for every year is valued at 1710266219.4928782

The variance stands at 2.9250105415384617e+18

Tourism Report for Sudan



The stats for Sudan is as follows:

* The average income from Tourism from 1995 to 2018 is : 340208333.3333333

*The current population of this country is 37289406

*The highest income from Tourism stands at 1043000000.0

*The lowest income from Tourism stands at 2000000.0

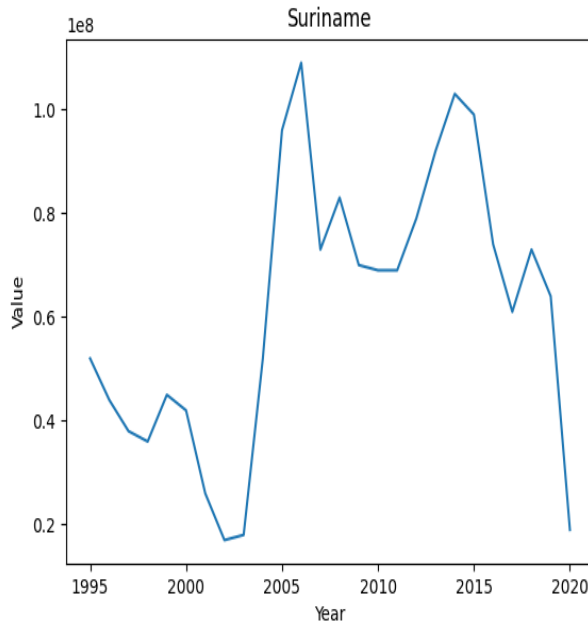
All the above mentioned values are in USD

The largest fall in income stands at -149000000.0

The deviation in income for every year is valued at 405861186.28939116

The variance stands at 1.6472330253623187e+17

Tourism Report for Suriname



The stats for Suriname is as follows:

* The average income from Tourism from 1995 to 2020 is : 61653846.15384615

*The current population of this country is 534189

*The highest income from Tourism stands at 109000000.0

*The lowest income from Tourism stands at 17000000.0

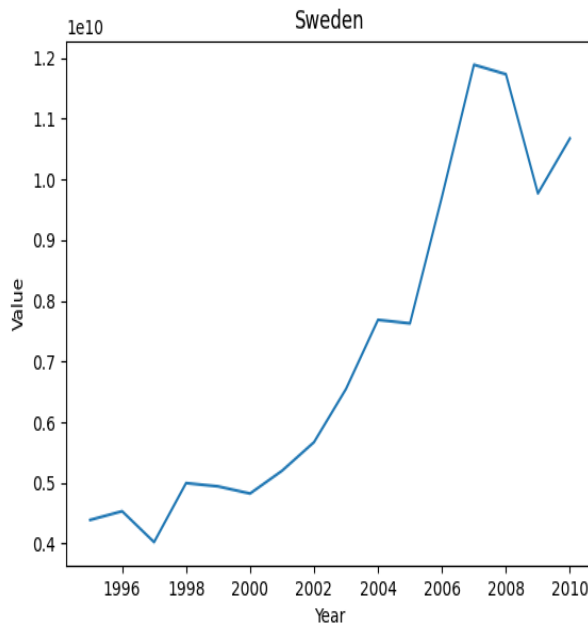
All the above mentioned values are in USD

The largest fall in income stands at -45000000.0

The deviation in income for every year is valued at 26956175.25939807

The variance stands at 726635384615384.6

Tourism Report for Sweden



The stats for Sweden is as follows:

* The average income from Tourism from 1995 to 2010 is : 7139062500.0

*The current population of this country is 9737521

*The highest income from Tourism stands at 11889000000.0

*The lowest income from Tourism stands at 4025000000.0

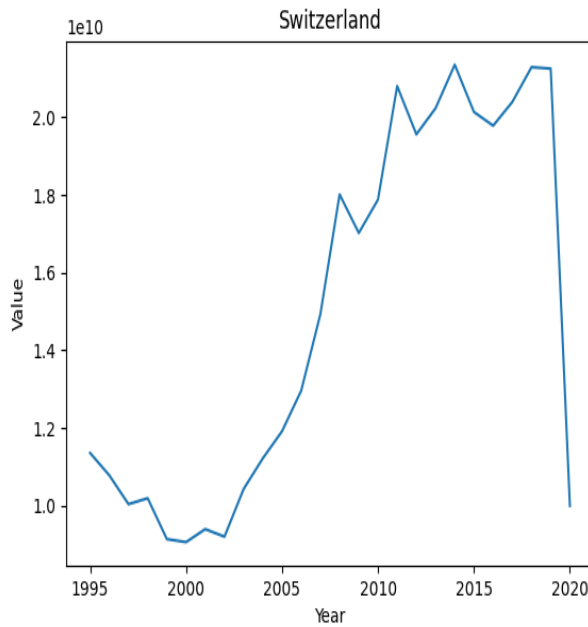
All the above mentioned values are in USD

The largest fall in income stands at -1963000000.0

The deviation in income for every year is valued at 2772597493.7772703

The variance stands at 7.6872968625e+18

Tourism Report for Switzerland



The stats for Switzerland is as follows:

* The average income from Tourism from 1995 to 2020 is : 14936653846.153847

*The current population of this country is 8183800

*The highest income from Tourism stands at 21358000000.0

*The lowest income from Tourism stands at 9058000000.0

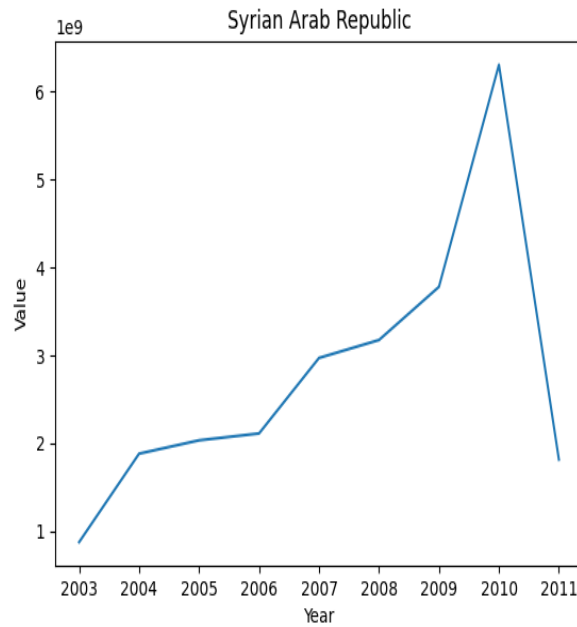
All the above mentioned values are in USD

The largest fall in income stands at -11263000000.0

The deviation in income for every year is valued at 4852847477.0370245

The variance stands at 2.3550128635384615e+19

Tourism Report for Svrian Arab Republic



The stats for Syrian Arab Republic is as follows:

* The average income from Tourism from 2003 to 2011 is : 2773444444.444447

*The current population of this country is 22964324

*The highest income from Tourism stands at 6308000000.0

*The lowest income from Tourism stands at 877000000.0

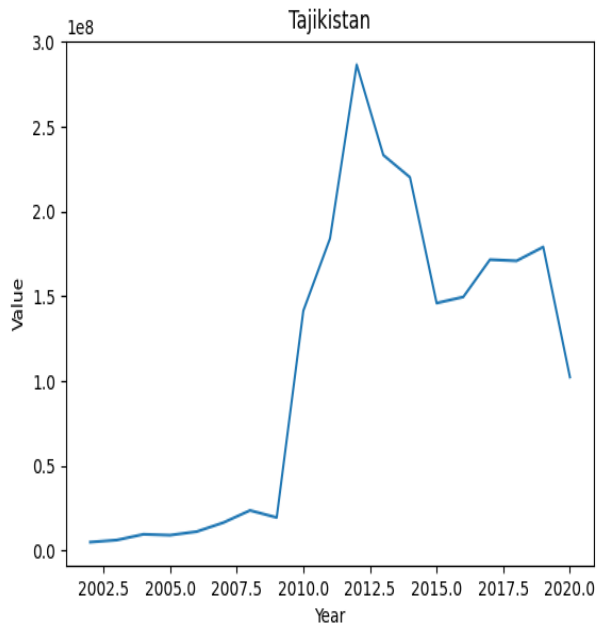
All the above mentioned values are in USD

The largest fall in income stands at -4492000000.0

The deviation in income for every year is valued at 1581032345.5823975

The variance stands at 2.499663277777777e+18

Tourism Report for Tajikistan



The stats for Tajikistan is as follows:

* The average income from Tourism from 2002 to 2020 is : 109794738.26759748

*The current population of this country is 8161000

*The highest income from Tourism stands at 286600006.103516

*The lowest income from Tourism stands at 5000000.0

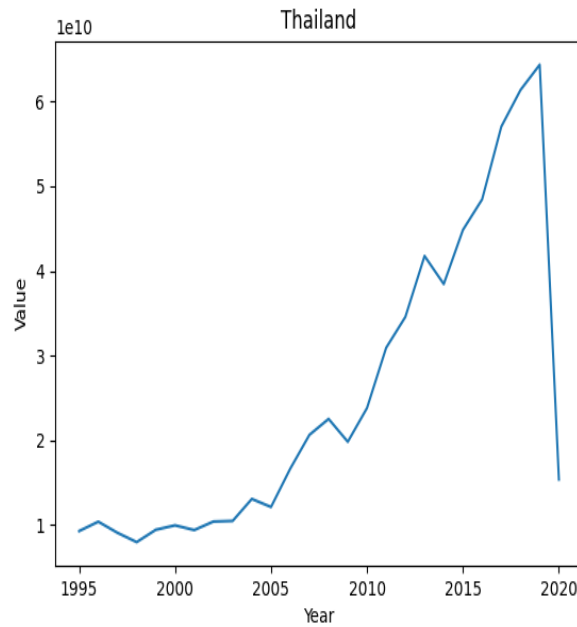
All the above mentioned values are in USD

The largest fall in income stands at -76700004.57763702

The deviation in income for every year is valued at 93219839.8438816

The variance stands at 8689938540518938.0

Tourism Report for Thailand



The stats for Thailand is as follows:

* The average income from Tourism from 1995 to 2020 is : 25073538461.53846

*The current population of this country is 64871000

*The highest income from Tourism stands at 64371000000.0

*The lowest income from Tourism stands at 7954000000.0

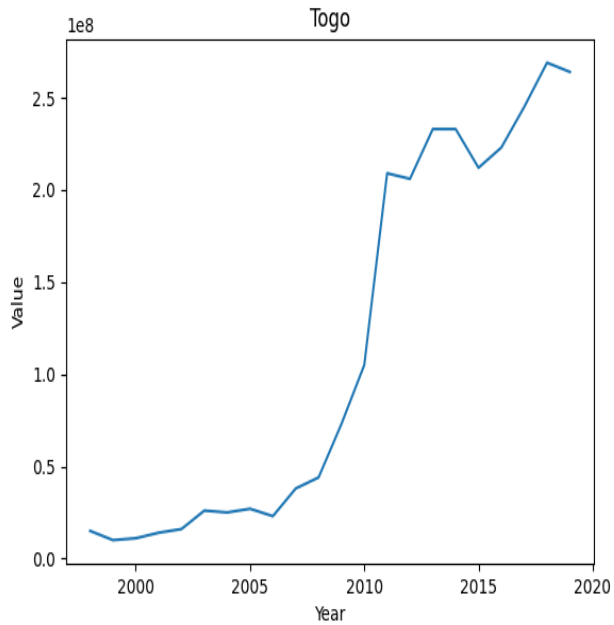
All the above mentioned values are in USD

The largest fall in income stands at -49011000000.0

The deviation in income for every year is valued at 18006541309.714687

The variance stands at 3.242355299384615e+20

Tourism Report for Toao



The stats for Togo is as follows:

* The average income from Tourism from 1998 to 2019 is : 114590909.0909091

*The current population of this country is 6993000

*The highest income from Tourism stands at 269000000.0

*The lowest income from Tourism stands at 10000000.0

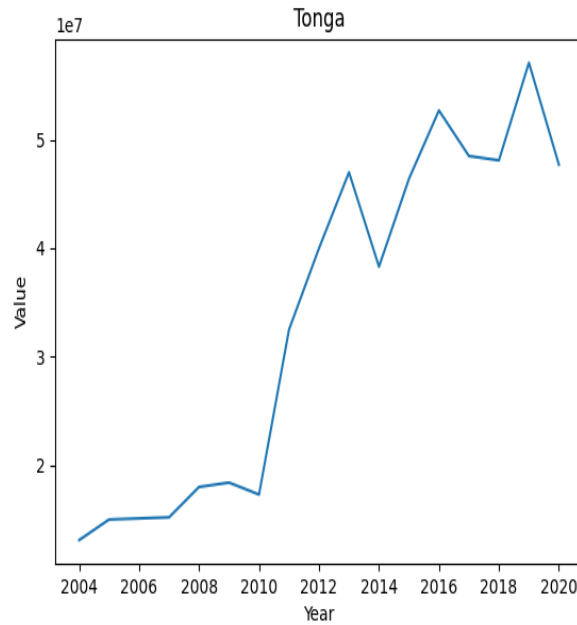
All the above mentioned values are in USD

The largest fall in income stands at -21000000.0

The deviation in income for every year is valued at 103683887.29618737

The variance stands at 1.07503484848484e+16

Tourism Report for Tonga



The stats for Tonga is as follows:

* The average income from Tourism from 2004 to 2020 is : 34706249.89271164

*The current population of this country is 103252

*The highest income from Tourism stands at 57099998.4741211

*The lowest income from Tourism stands at 13100000.3814697

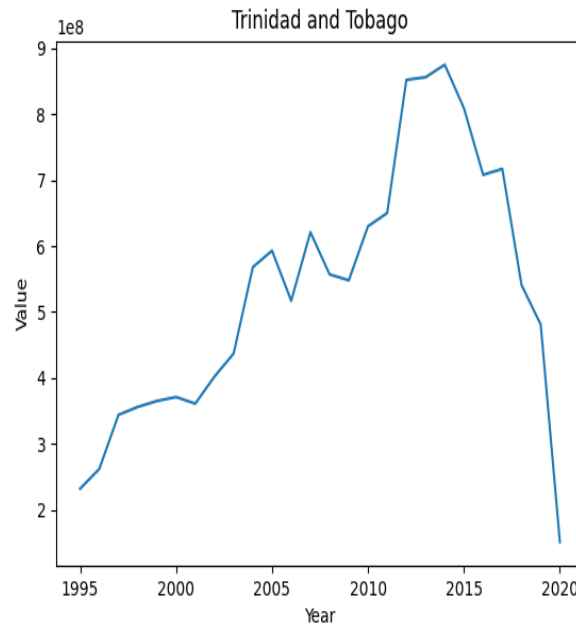
All the above mentioned values are in USD

The largest fall in income stands at -9399997.711181603

The deviation in income for every year is valued at 15876753.18031275

The variance stands at 252071291548571.03

Tourism Report for Trinidad and Tobago



The stats for Trinidad and Tobago is as follows:

* The average income from Tourism from 1995 to 2020 is : 530923076.9230769

*The current population of this country is 1328019

*The highest income from Tourism stands at 875000000.0

*The lowest income from Tourism stands at 151000000.0

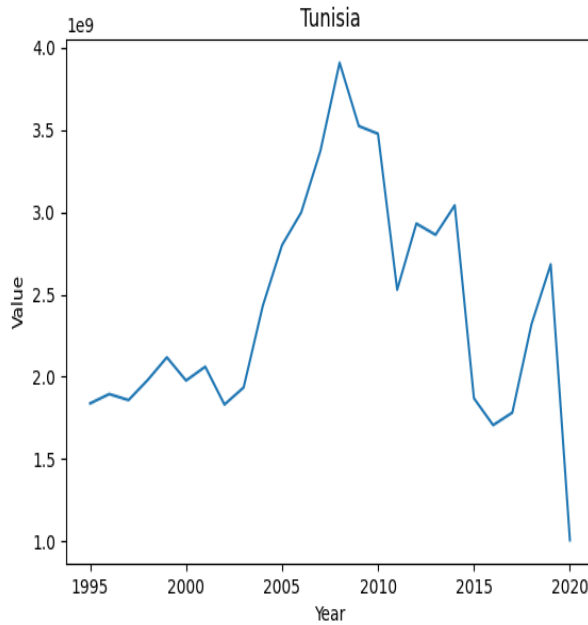
All the above mentioned values are in USD

The largest fall in income stands at -330000000.0

The deviation in income for every year is valued at 199051334.70075965

The variance stands at 3.962143384615385e+16

Tourism Report for Tunisia



The stats for Tunisia is as follows:

* The average income from Tourism from 1995 to 2020 is : 2413038461.5384617

*The current population of this country is 10982754

*The highest income from Tourism stands at 3909000000.0

*The lowest income from Tourism stands at 1007000000.0

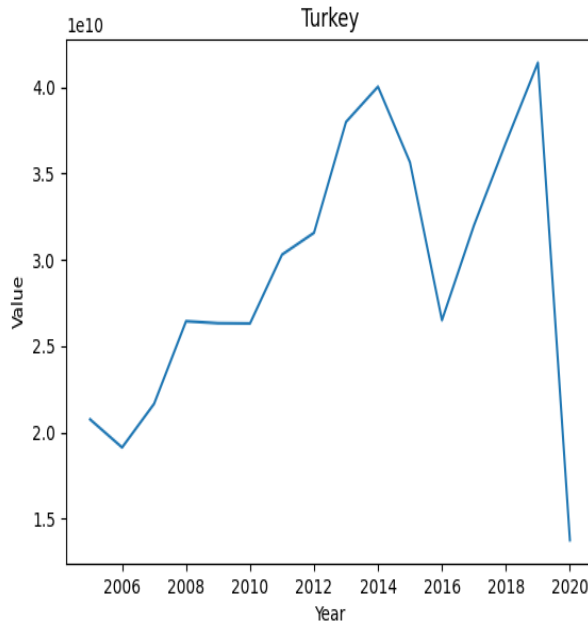
All the above mentioned values are in USD

The largest fall in income stands at -1676000000.0

The deviation in income for every year is valued at 698985177.5692661

The variance stands at 4.885802784615384e+17

Tourism Report for Turkey



The stats for Turkey is as follows:

* The average income from Tourism from 2005 to 2020 is : 29166062500.0

*The current population of this country is 76667864

*The highest income from Tourism stands at 41415000000.0

*The lowest income from Tourism stands at 13771000000.0

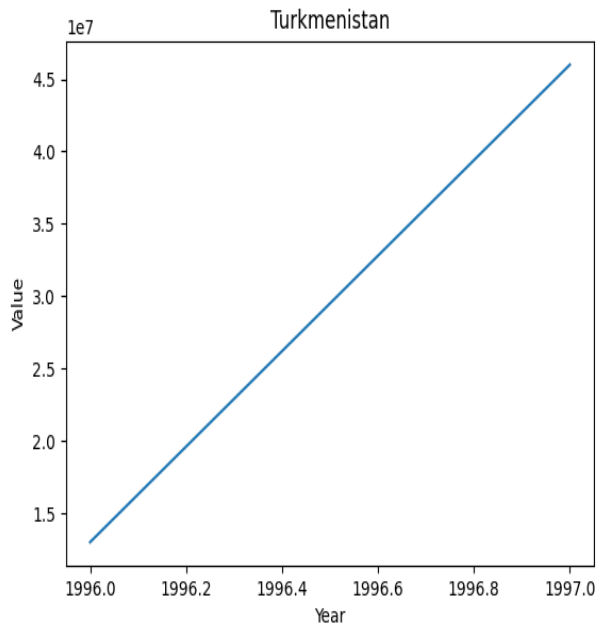
All the above mentioned values are in USD

The largest fall in income stands at -27644000000.0

The deviation in income for every year is valued at 7983996121.147605

The variance stands at 6.37441940625e+19

Tourism Report for Turkmenistan



The stats for Turkmenistan is as follows:

- * The average income from Tourism from 1996 to 1997 is : 29500000.0
- *The current population of this country is 5838064
- *The highest income from Tourism stands at 46000000.0
- *The lowest income from Tourism stands at 13000000.0

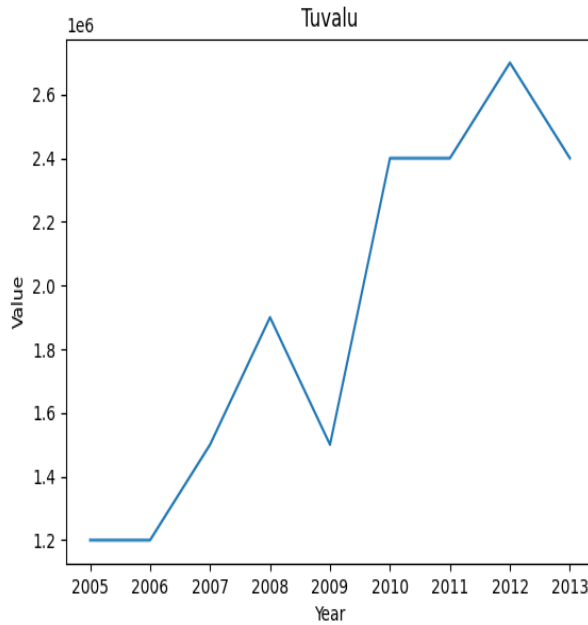
All the above mentioned values are in USD

The largest fall in income stands at 33000000.0

The deviation in income for every year is valued at 23334523.779156066

The variance stands at 544500000000000.0

Tourism Report for Tuvalu



The stats for Tuvalu is as follows:

* The average income from Tourism from 2005 to 2013 is : 1911111.1111111111

*The current population of this country is 11323

*The highest income from Tourism stands at 2700000.0

*The lowest income from Tourism stands at 1200000.0

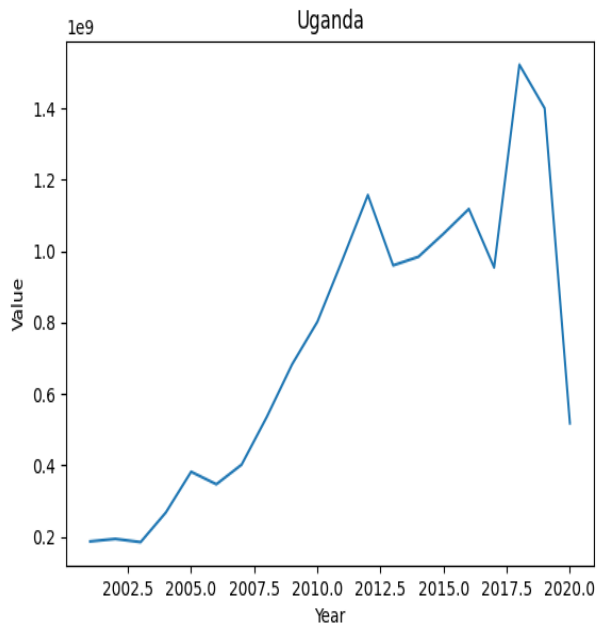
All the above mentioned values are in USD

The largest fall in income stands at -400000.0

The deviation in income for every year is valued at 579750.9043642029

The variance stands at 33611111111.1111

Tourism Report for Uganda



The stats for Uganda is as follows:

* The average income from Tourism from 2001 to 2020 is : 731250000.0

*The current population of this country is 34856813

*The highest income from Tourism stands at 1522000000.0

*The lowest income from Tourism stands at 185000000.0

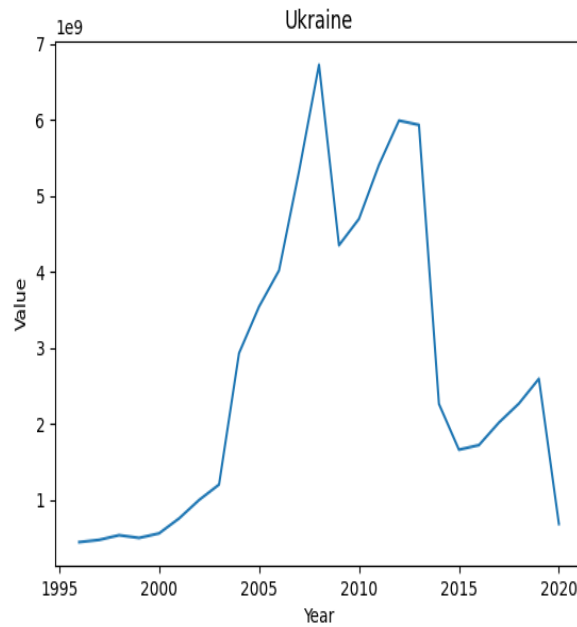
All the above mentioned values are in USD

The largest fall in income stands at -882000000.0

The deviation in income for every year is valued at 416585857.0760528

The variance stands at 1.7354377631578947e+17

Tourism Report for Ukraine



The stats for Ukraine is as follows:

* The average income from Tourism from 1996 to 2020 is : 2704640000.0

*The current population of this country is 42973696

*The highest income from Tourism stands at 6722000000.0

*The lowest income from Tourism stands at 448000000.0

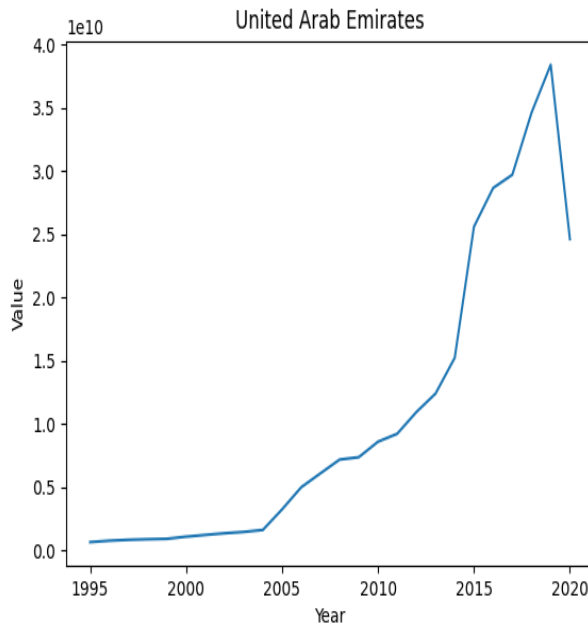
All the above mentioned values are in USD

The largest fall in income stands at -3667000000.0

The deviation in income for every year is valued at 2048570312.030645

The variance stands at 4.1966403233333335e+18

Tourism Report for United Arab Emirates



The stats for United Arab Emirates is as follows:

* The average income from Tourism from 1995 to 2020 is : 10663315429.6875

*The current population of this country is 9446000

*The highest income from Tourism stands at 38413300781.25

*The lowest income from Tourism stands at 632000000.0

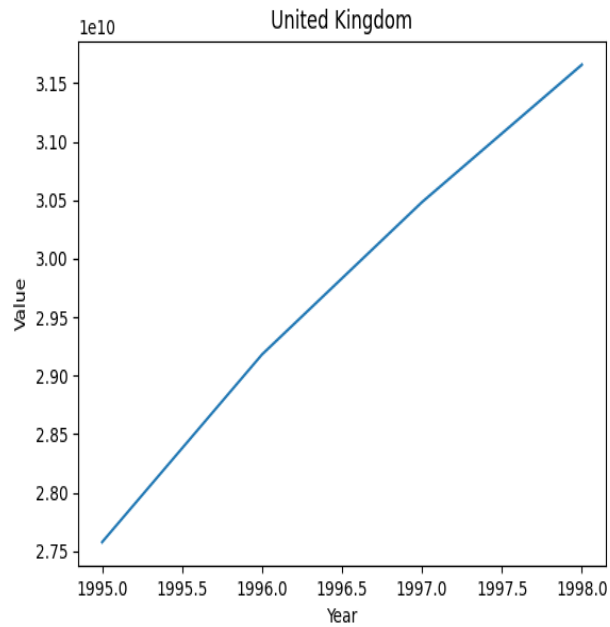
All the above mentioned values are in USD

The largest fall in income stands at -13797900390.625

The deviation in income for every year is valued at 11888625842.530222

The variance stands at 1.4133942442367744e+20

Tourism Report for United Kinadom



The stats for United Kingdom is as follows:

* The average income from Tourism from 1995 to 1998 is : 29724750000.0

*The current population of this country is 64105654

*The highest income from Tourism stands at 31658000000.0

*The lowest income from Tourism stands at 27577000000.0

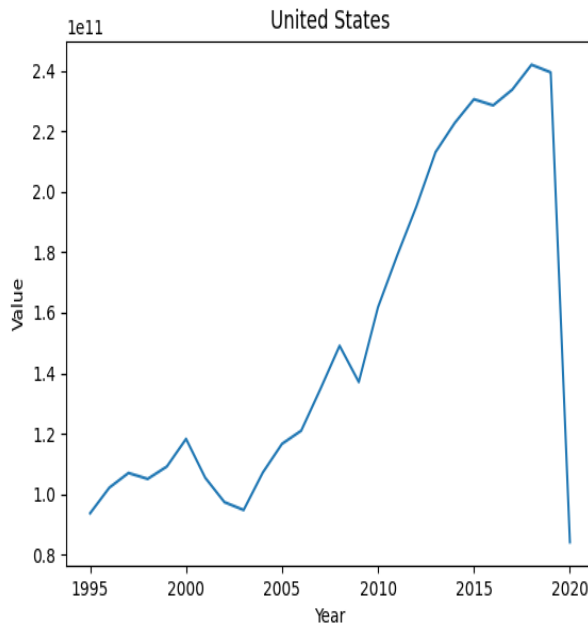
All the above mentioned values are in USD

The largest fall in income stands at 1175000000.0

The deviation in income for every year is valued at 1753177377.4112723

The variance stands at 3.0736309166666665e+18

Tourism Report for United States



The stats for United States is as follows:

* The average income from Tourism from 1995 to 2020 is : 151132000000.0

*The current population of this country is 319259000

*The highest income from Tourism stands at 241984000000.0

*The lowest income from Tourism stands at 84205000000.0

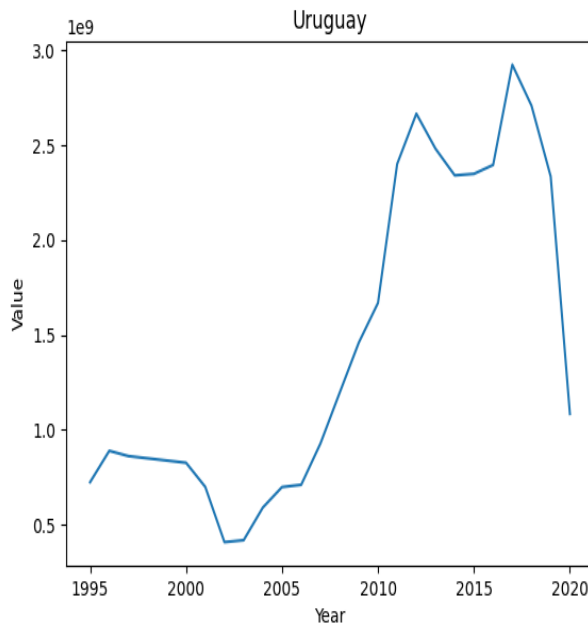
All the above mentioned values are in USD

The largest fall in income stands at -155242000000.0

The deviation in income for every year is valued at 55380758463.56747

The variance stands at 3.067028408e+21

Tourism Report for Uruguay



The stats for Uruguay is as follows:

* The average income from Tourism from 1995 to 2020 is : 1490458333.3333333

*The current population of this country is 3404189

*The highest income from Tourism stands at 2924000000.0

*The lowest income from Tourism stands at 409000000.0

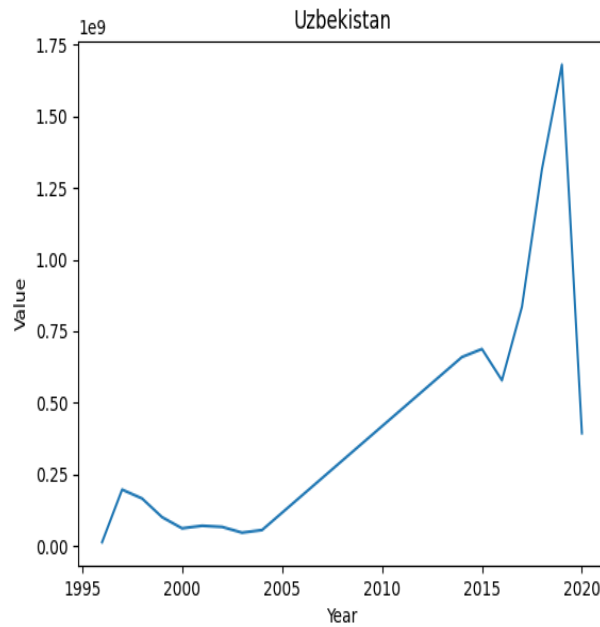
All the above mentioned values are in USD

The largest fall in income stands at -1250000000.0

The deviation in income for every year is valued at 862030816.515969

The variance stands at 7.430971286231884e+17

Tourism Report for Uzbekistan



The stats for Uzbekistan is as follows:

* The average income from Tourism from 1996 to 2020 is : 433750000.0

*The current population of this country is 30492800

*The highest income from Tourism stands at 1679000000.0

*The lowest income from Tourism stands at 15000000.0

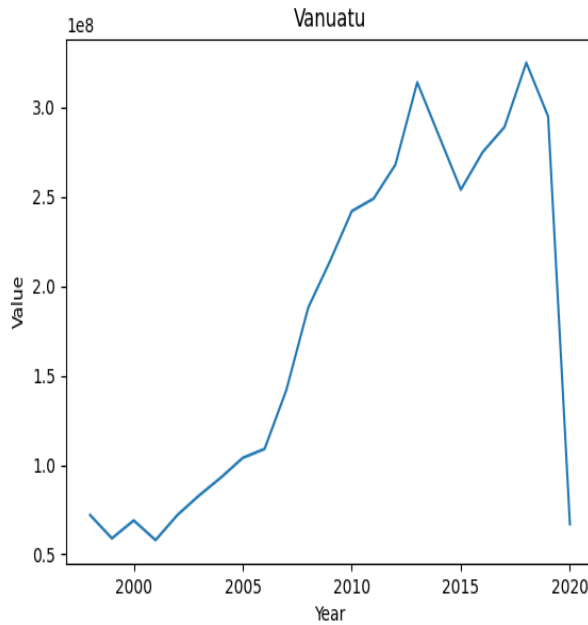
All the above mentioned values are in USD

The largest fall in income stands at -1284000000.0

The deviation in income for every year is valued at 498658132.725511

The variance stands at 2.4865993333333334e+17

Tourism Report for Vanuatu



The stats for Vanuatu is as follows:

* The average income from Tourism from 1998 to 2020 is : 179347826.08695653

*The current population of this country is 264652

*The highest income from Tourism stands at 325000000.0

*The lowest income from Tourism stands at 58000000.0

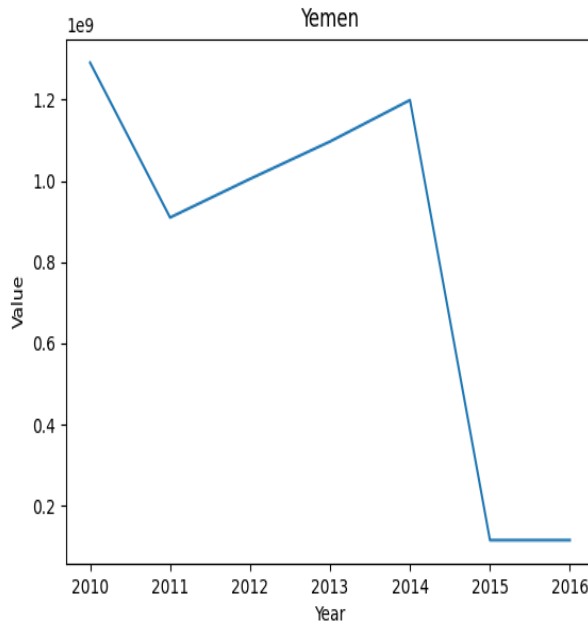
All the above mentioned values are in USD

The largest fall in income stands at -228000000.0

The deviation in income for every year is valued at 98660394.87953898

The variance stands at 9733873517786562.0

Tourism Report for Yemen



The stats for Yemen is as follows:

* The average income from Tourism from 2010 to 2016 is : 819142857.1428572

*The current population of this country is 25956000

*The highest income from Tourism stands at 1291000000.0

*The lowest income from Tourism stands at 116000000.0

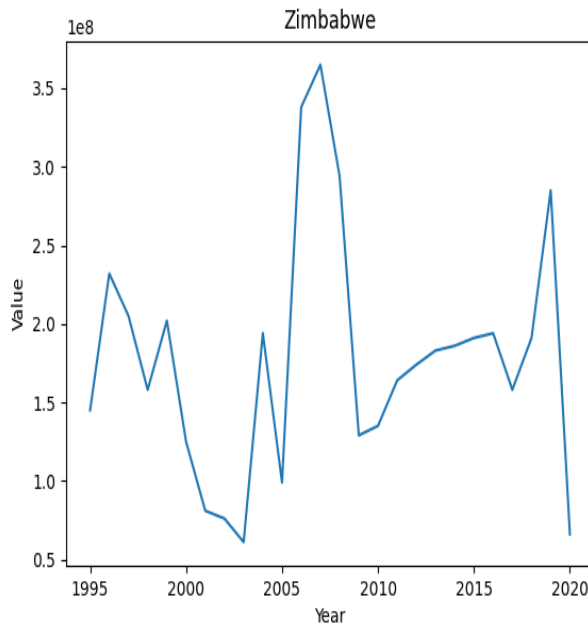
All the above mentioned values are in USD

The largest fall in income stands at -1083000000.0

The deviation in income for every year is valued at 495944025.2593796

The variance stands at 2.459604761904762e+17

Tourism Report for Zimbabwe



The stats for Zimbabwe is as follows:

* The average income from Tourism from 1995 to 2020 is : 178115384.6153846

*The current population of this country is 13061239

*The highest income from Tourism stands at 365000000.0

*The lowest income from Tourism stands at 61000000.0

All the above mentioned values are in USD

The largest fall in income stands at -219000000.0

The deviation in income for every year is valued at 77995039.28998403

The variance stands at 6083226153846154.0

Country names not processed

- *Andorra
- *Bahamas
- *Bolivia, Plurinational State of
- *Brunei Darussalam
- *Cabo Verde
- *Congo
- *Congo, The Democratic Republic of the
- *Curaçao
- *Czechia
- *Côte d'Ivoire
- *Eswatini
- *Gambia
- *Iran, Islamic Republic of
- *Korea, Republic of
- *Macao
- *Micronesia, Federated States of
- *Moldova, Republic of
- *Montenegro
- *Myanmar
- *North Macedonia
- *Northern Mariana Islands
- *Palestine, State of
- *Sao Tome and Principe
- *Sint Maarten (Dutch part)
- *Tanzania, United Republic of
- *Timor-Leste
- *Turks and Caicos Islands

***Venezuela, Bolivarian Republic of**

***Viet Nam**

***Virgin Islands, British**

***Virgin Islands, U.S.**