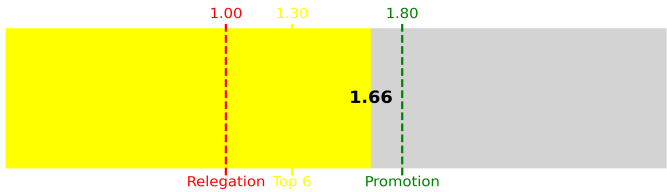


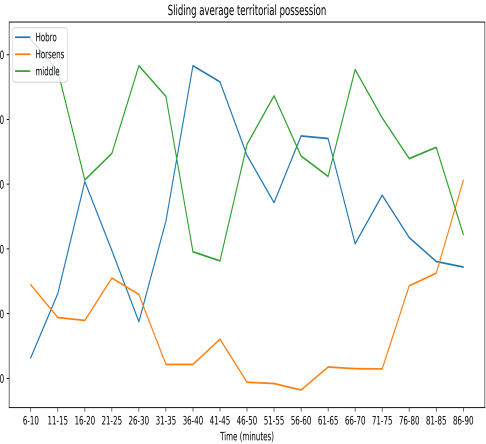
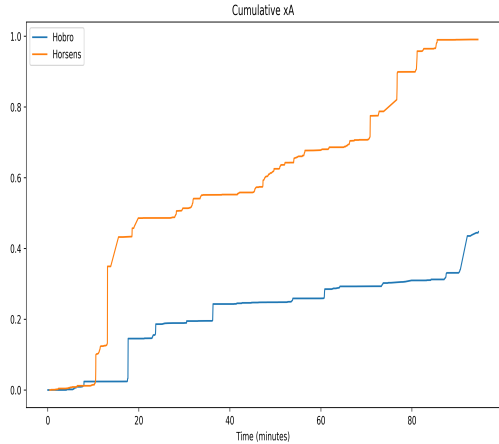
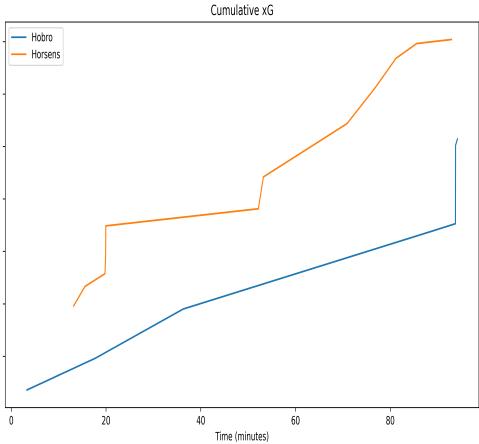

Match Report: Hobro vs Horsens 2025-08-20



Expected Points



Win/Draw/Loss Probabilities



Summary

Team	xA	xG	Cleaned xG	Post shot xG	Terr. possession	Assist zone	Dangerzone	Rec own third	Rec mid third	Rec. last third	PPDA	Duels (%)
Hobro	0.45	0.61	0.43	0.44	33.82	26	7	14 (56%)	9 (36%)	2 (8%)	20.45	0.53
Horsens	0.99	0.80	0.40	0.93	19.19	44	8	22 (40%)	26 (47%)	7 (13%)	9.60	0.45

Position Report: Central defender

playerName	minsPlayed	Defending_	Possession_value_added	Passing_	Total score
F. Roslyng	90	10	4	7	8.71
C. Tape	90	9	3	6	7.71
A. Saine	50	8	1	2	5.62

Position Report: Wingback

playerName	minsPlayed	Defending_	Passing_	Chance_creation	Possession_value_added	Total score
I. Milicevic	45	10	5	7	4	7.08
J. Madsen	45	6	6	7	5	6.33
S. Doua	90	7	8	6	4	6.08

Position Report: Number 6

playerName	minsPlayed	Defending_	Passing_	Progressive_ball_movement	Possession_value_added	Total score
P. Olsen	90.0	9	6	9	6	8.0
A. Moro	59.0	7	9	9	7	7.89

Position Report: Number 8

playerName	minsPlayed	Defending_	Passing_	Progressive_ball_movement	Possession_value	Total score
P. Olsen	90	9	9	10	7	8.92
A. Moro	59	4	10	7	7	8.5

Position Report: Number 10

playerName	minsPlayed	Passing_	Chance_creation	Goalscoring_	Possession_value	Total score
K. Kirkegaard	90	7	8	7	7	7.36
F. Brandhof	90	10	6	1	4	6.08

Position Report: Winger

playerName	minsPlayed	Passing_	Chance_creation	Goalscoring_	Possession_value	Total score
------------	------------	----------	-----------------	--------------	------------------	-------------

Position Report: Striker

playerName	minsPlayed	Linkup play	Chance creation	Goalscoring	Possession value	Total score
F. Sene	60	4	1	1	1	1.43