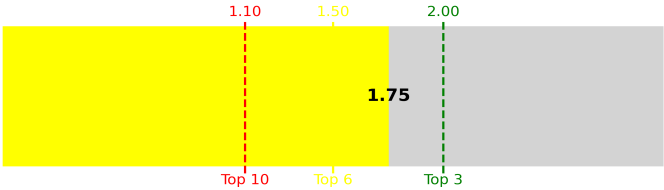


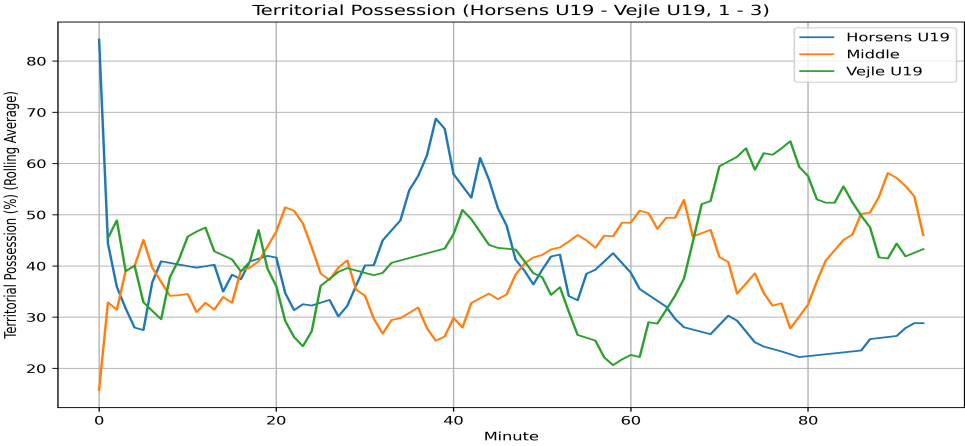
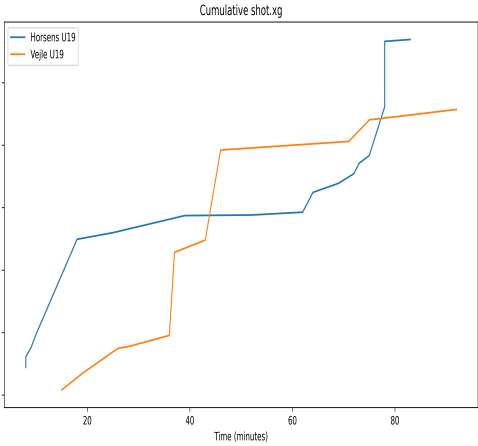
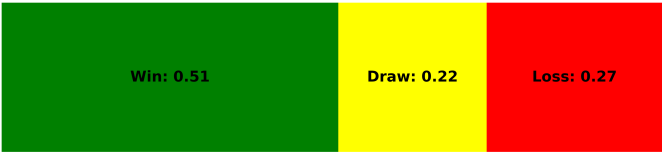
Match Report: Horsens U19 - Vejle U19, 1 - 3



Expected Points



Win/Draw/Loss Probabilities



Summary

Team	xG	Territorial possession	Penalty area entries	Touches in box	PPDA
Horsens U19	2.85	25.83	42	17	10.75
Vejle U19	2.29	34.11	34	14	14.38

Position Report: Central defender

player.name	total_minutesOnField	Defending	Possession value added	Passing	Total score
S. Gindeberg	61	6.6	8.25	10.0	8.28
V. Laursen Hegelund	97	6.0	7.25	8.33	7.19

Position Report: Fullbacks

player.name	total_minutesOnField	Defending_	Passing_	Chance_creation	Possession_value_added	Total score
A. Nehme	97	4	8	6	9	6.62
J. Kirkel	97	7	4	5	6	5.77
N. Klausen	76	6	3	1	1	2.85

Position Report: Number 6

player.name	total_minutesOnField	Defending_	Passing_	Progressive_ball_movement	Possession_value_added	Total score
-------------	----------------------	------------	----------	---------------------------	------------------------	-------------

Position Report: Number 8

player.name	total_minutesOnField	Defending_	Passing_	Progressive_ball_movement	Possession_value	Total score
H. Toftegaard	97	8	9	4	9	7.62
Z. Hussein	61	7	5	3	4	4.38

Position Report: Number 10

player.name	total_minutesOnField	Passing_	Chance_creation	Goalscoring_	Possession_value	Total score
-------------	----------------------	----------	-----------------	--------------	------------------	-------------

Position Report: Winger

player.name	total_minutesOnField	Passing_	Chance_creation	Goalscoring_	Possession_value	Total score
A. Nehme	97	9	6	9	6	7.15
N. Vestergaard	61	8	6	9	2	5.85
O. Bjørnskov	85	1	1	8	1	3.15

Position Report: Classic striker

player.name	total_minutesOnField	Linkup play	Chance creation	Goalscoring	Possession value	Total score
O. Bjørnskov	85	1	1	8	1	2.75