

# Sales Dashboard

Overview

Region

Producers



Calendar Months

All

Country

All

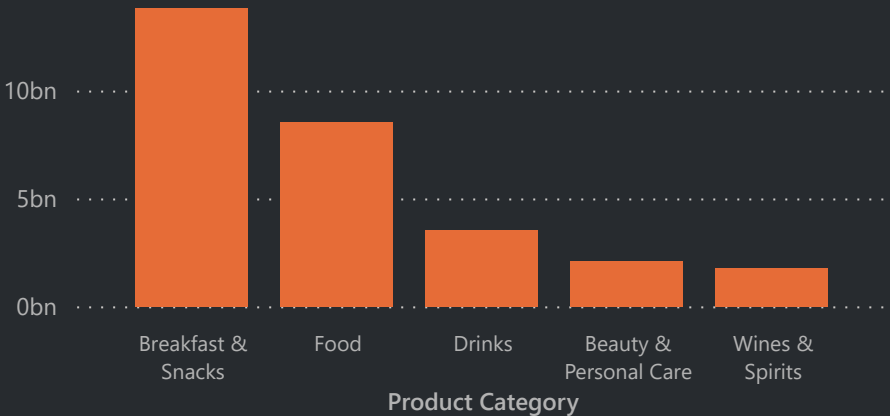
Producer

All

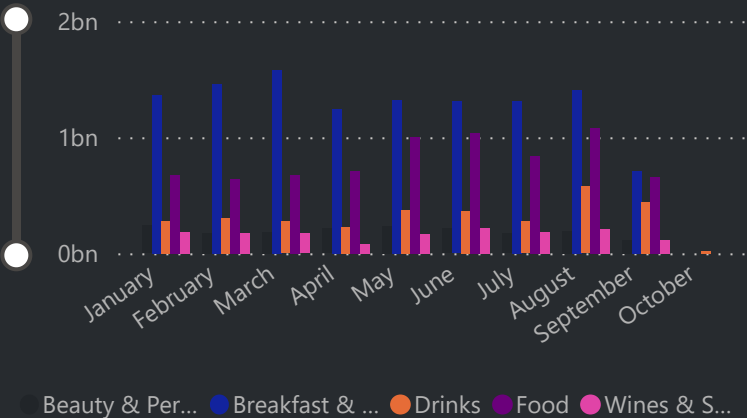
Distributors

All

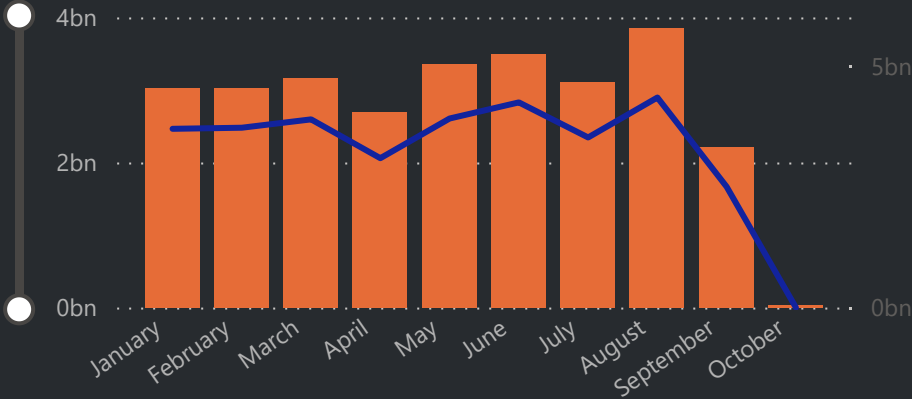
Net Sales Categories



Quantity Sold by Products



Sales by Months



Total Order Delivered



Average Orders

31.39K

Quantity Sold

5.710M

Unique Products

1599



Calendar Months

All

States

All

Producer

All

Distributors

All

Sales Dashboard

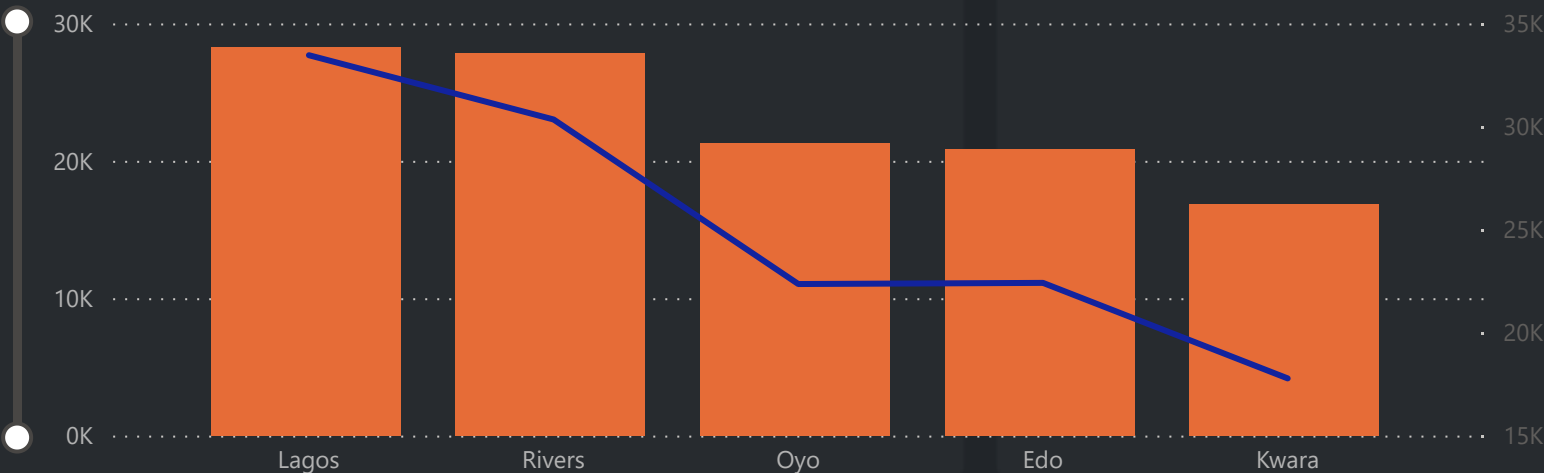
Overview

Region

Producers



Average Sales by Region (Top 5 states)



States	Quantity	Total Amount
+	1234	8054092
Edo	54671	298826308
Baby	1115	12559990
Beauty & Personal Care	1398	18594000
Breakfast & Snacks	13913	124001930
Drinks	20058	54042158
Food	13466	67554290
Home Care	3435	11613460
Wines & Spirits	1286	10460480
Federal Capital Territory	36600	86793788
Baby	5172	36158050
Beauty & Personal Care	20	228400
Breakfast & Snacks	35	375790
Drinks	31337	49689658
Food	20	250690
Home Care	16	91200
Greater Accra Region	209664	15445198
Kwara	53951	175137182
Lagos	4998767	26027235343
	3955	34438373
Baby	96057	1040016721
Beauty & Personal Care	207502	1716034666
Breakfast & Snacks	1468081	11001456712
Drinks	1462739	2504330647
Food	1227669	7039369044
Home Care	418288	1345053442
Wines & Spirits	114476	1346535738
Ogun	8766	79378090
Baby	30	559000
Beauty & Personal Care	31	791550
Breakfast & Snacks	5562	69699500
Food	3143	8328040
Oyo	148541	499440281
Total	5710031	27960096162

Calendar Months

All

Country

All

Producer

All

States

All

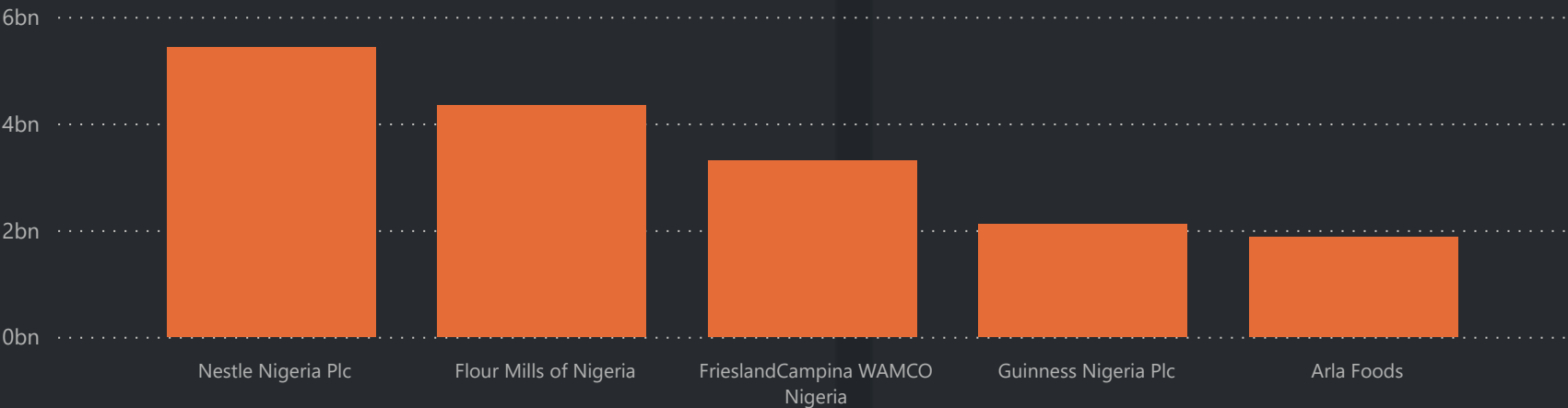
# Sales Dashboard

Overview

Region

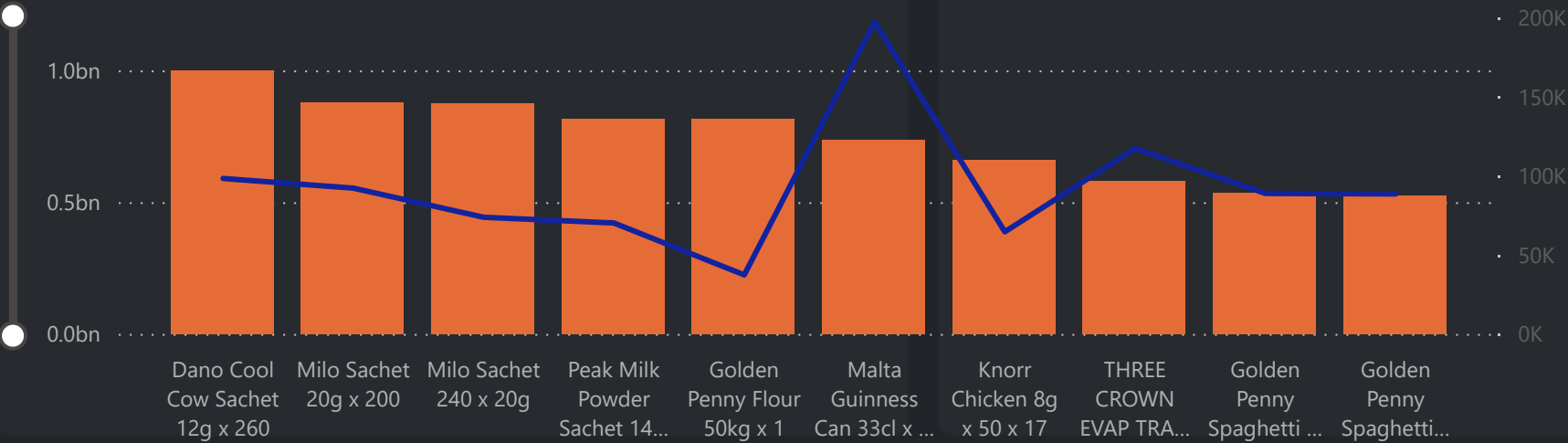
Producers

Net Sales by Producers



Product Category

Top 10 Most Purchased product



Average Case per Order

5.45

Average Price

13.187K

Unique Variants

53