

Credit Card Customer Report

Q4

Q3

Q2

Q1

Week_Start_Date

All

Revenue

55M

Income

576M

Interest

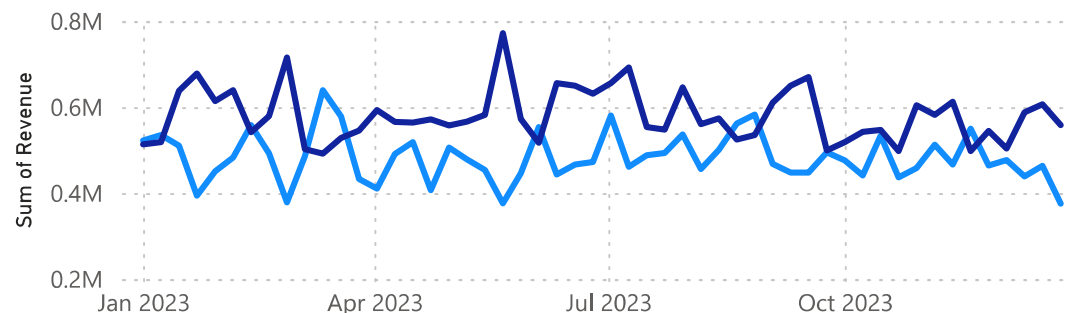
8M

CSS

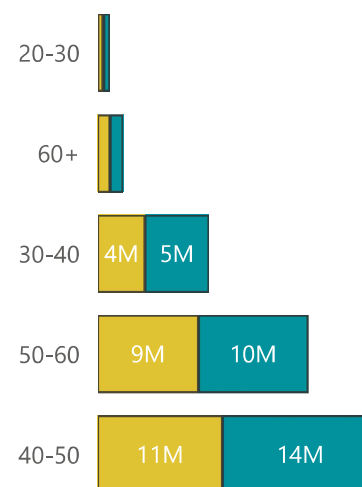
32K

Revenue by Week

Gender ● F ● M



Revenue by Age Group



F

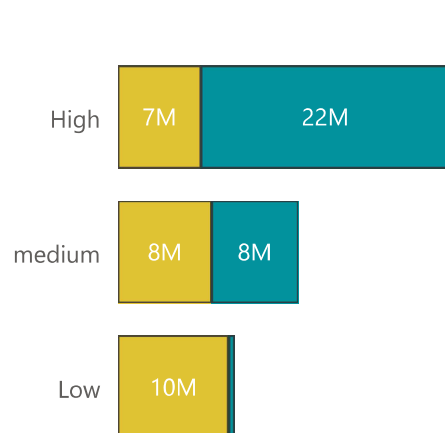
739.07M

M

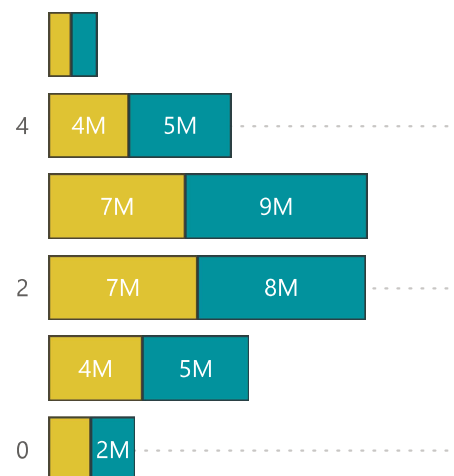
738.93M

Customer_Job	Sum of Revenue	Sum of Revenue
Blue-collar	6904279	722
Businessman	17387832	1869
Govt	8111701	887
Retirees	4535184	486
Self-employed	8261758	752
Total	55315410	5759

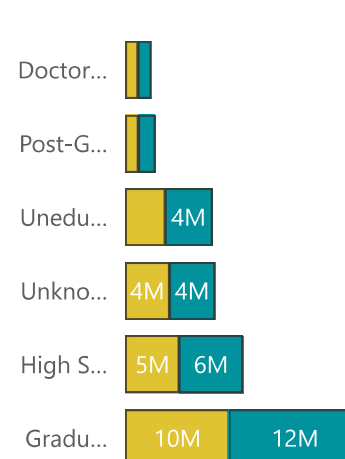
Revenue by Income



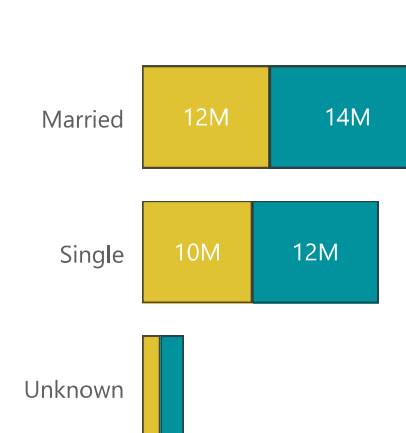
Revenue by Dependent Count



Revenue by Education



Revenue by Marital States



Revenue by State

