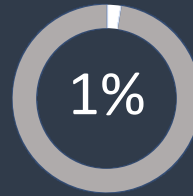


# ROAD ACCIDENT DATA



## Fatal Casualties

147



## Serious Casualties

873

## Total Casualties By The Vehicle Type



333485



33472



12798



1032

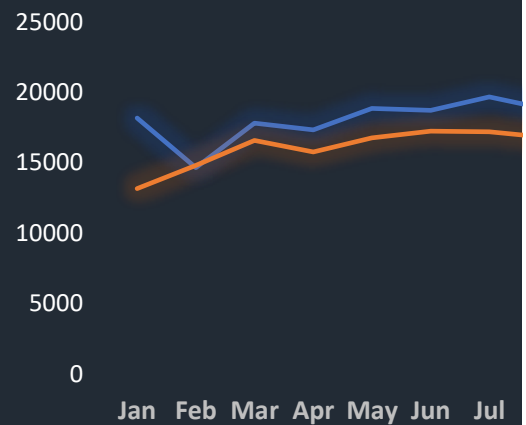


33672

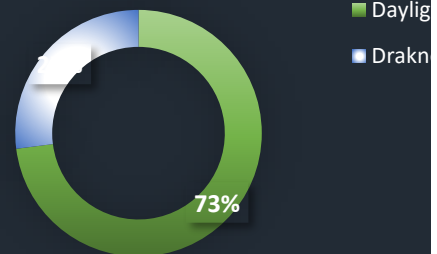


2824

## Year Vs Casualties

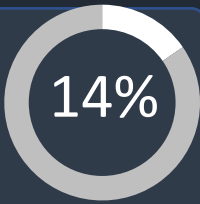


## Casualties by Days/Night



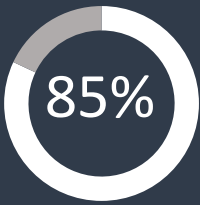
# DASHBOARD

Casualties



Slight Casualties

4642



Casualties 2022 Casualties



Aug Sep Oct Nov Dec

Slip road

Single  
carriageway

Roundabout

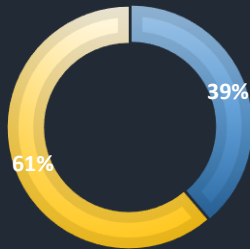
One way  
street

Dual  
carriageway

Road By Casualties

## CASUALTIES BY LOCATION

ht  
ess



Rural  
Urban

## Accident Date

Feb 2022

2021

2022

AUG

SEP

OCT

NOV

DEC

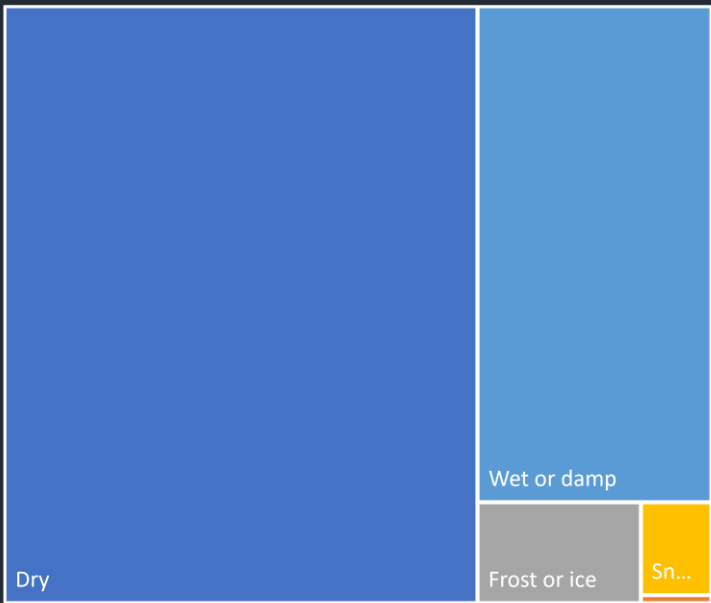
JAN



Total Casualties 417883

Sum of Number\_of\_Casualties

- Dry
- Flood over 3cm. deep
- Frost or ice
- Snow
- Wet or damp



MONTHS ▾

FEB MAR APR MAY JUN JUL AUG

