



Overview

Time Analysis

Details



Uber Analysis | Overview

103.7K

Total Booking



\$1.6M

Total Booking Fare



\$14.98

Avg Booking Fare



349K miles

Total Trip Distance



3.4 miles

Avg Trip Distance



16 min

Avg Trip Time



Date

01-11-2024



30-11-2024



County

All

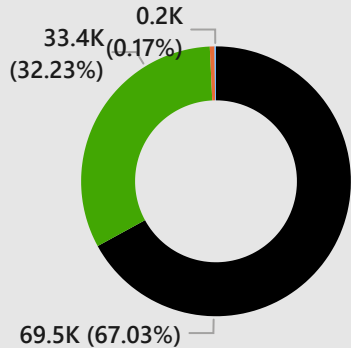


Total Booking

Total Booking Fare

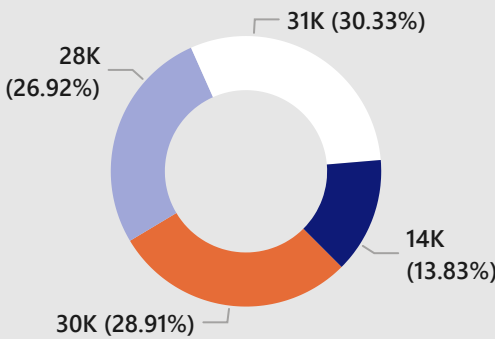
Total Trip Distance

Payment Type



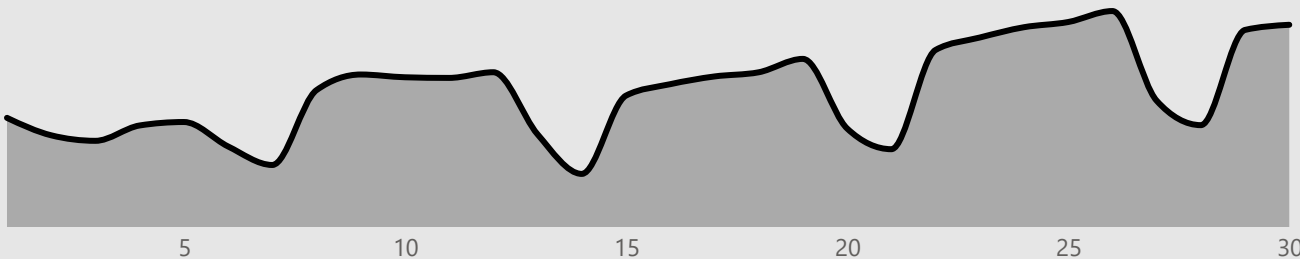
- Uber Pay
- Cash
- Amazon Pay
- Google Pay

Time of Day



- Afternoon
- Evening
- Morning
- Night

Total Booking by Day



Most Frequent Pickup Point
Penn Station/Madison Sq West

Most Frequent Dropoff Point
Upper East Side North

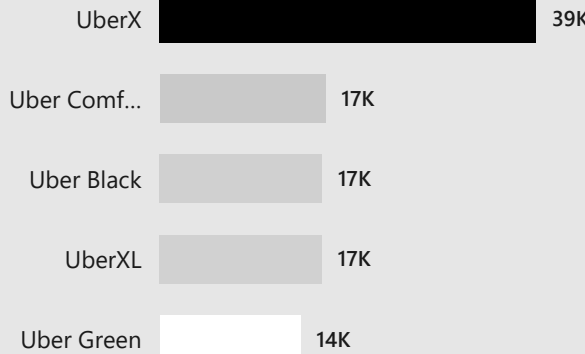
Fartherest Distance

Pickup: Lower East Side → Drop-off: Crown Heights North (144.1) miles

Total Booking by Location



Preferred Vehicle by Location



Vehicle Type Analysis

	Vehicle	Total Booking	Total Booking Fare	Avg Booking Fare	Total Trip Distance
	UberXL	16698	\$2,49,424	\$14.9	55,721
	UberX	38744	\$5,83,880	\$15.1	1,31,496
	Uber Green	14498	\$2,16,181	\$14.9	48,778
	Uber Comfort	17078	\$2,53,995	\$14.9	56,790
	Uber Black	16710	\$2,50,192	\$15.0	56,149



Uber Analysis | Time View

Date

01-11-2024

30-11-2024

County

All

103.7K

Total Booking

\$1.6M

Total Booking Fare

\$14.98

Avg Booking Fare

349K miles

Total Trip Distance

3.4 miles

Avg Trip Distance

16 min

Avg Trip Time

Overview

Time Analysis

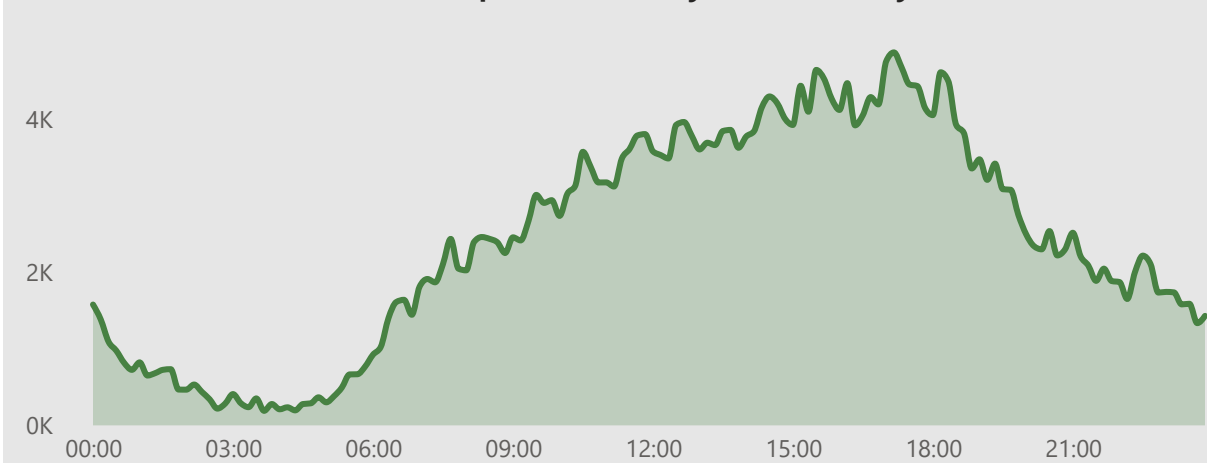
Details

Total Booking

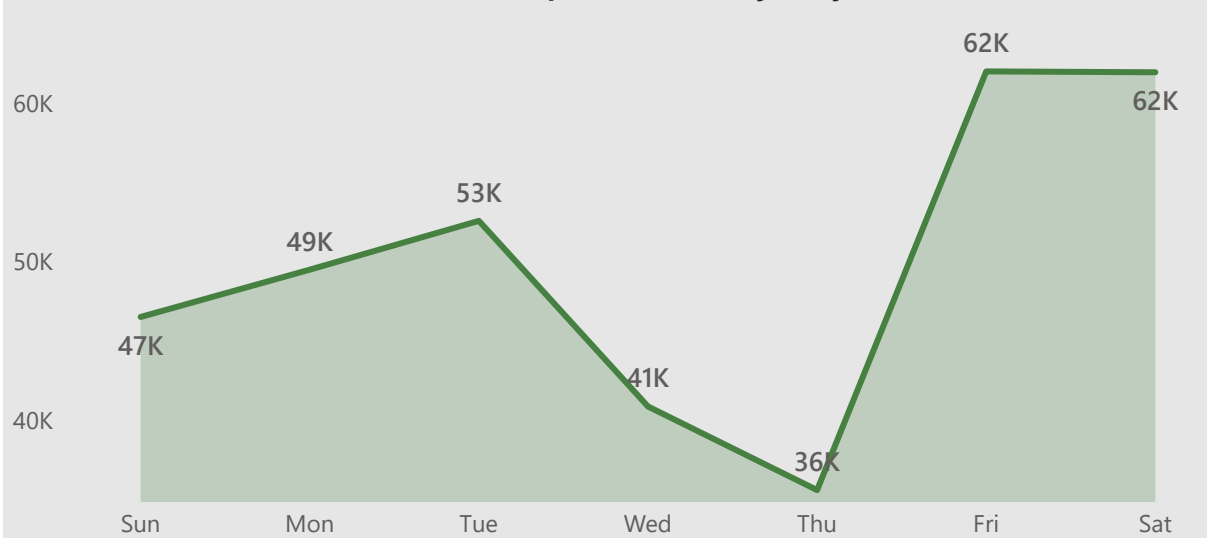
Total Booking Fare

Total Trip Distance

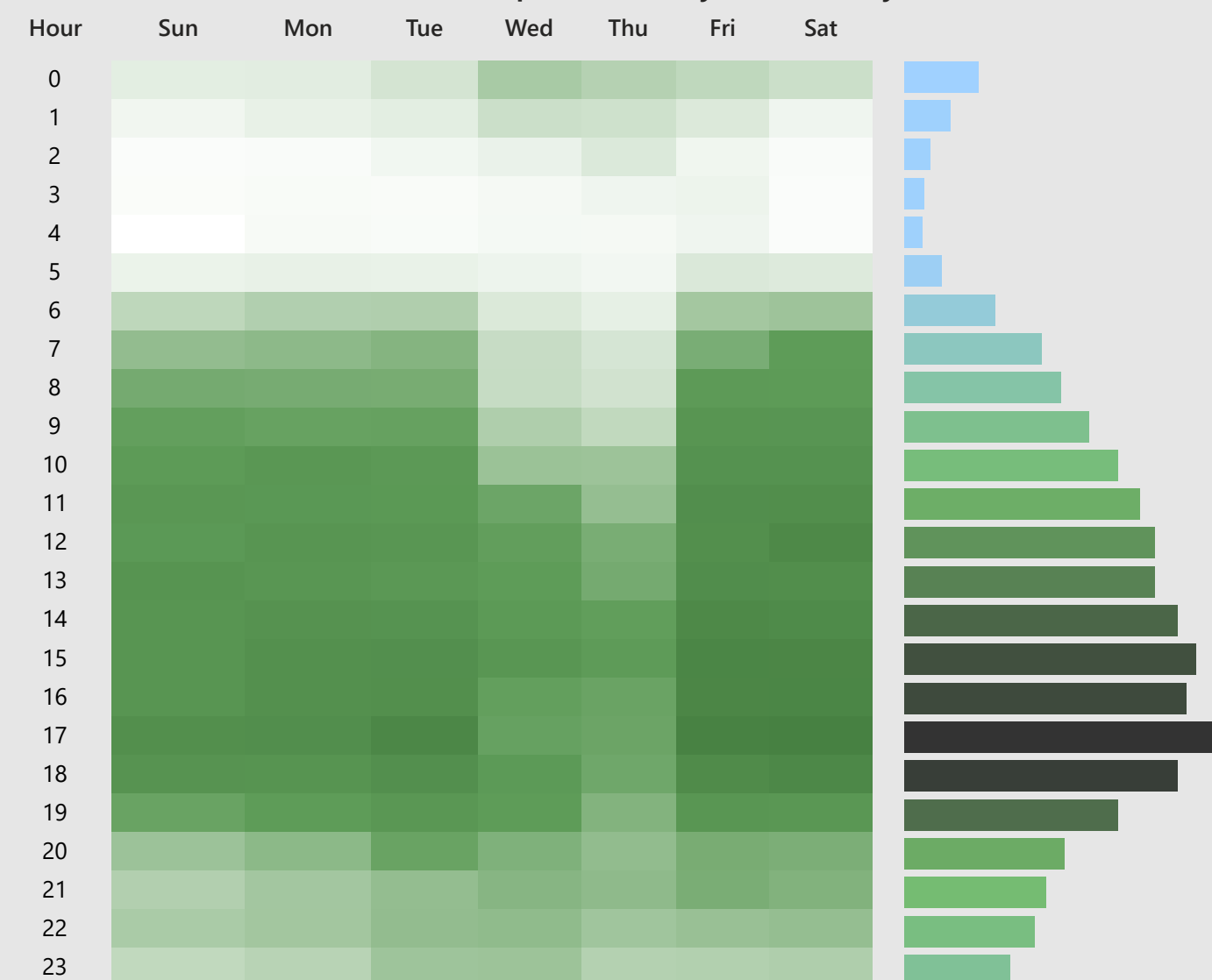
Total Trip Distance by Hour & Day



Total Trip Distance by Day



Total Trip Distance by Hour & Day





Overview

Time Analysis

Details



Uber Analysis | Detailed View



Trip ID	Pickup Date	Pickup Time	Vehicle	Payment_type	Passengers	Trip Distance	Booking Fare	Pickup Location	Total Booking
1	01 November 2024	00:42:50	UberX	Uber Pay	1	5.60	\$21.5	East Village	1.0
2	01 November 2024	00:06:29	Uber Black	Cash	1	1.72	\$8.0	Lincoln Square East	1.0
3	01 November 2024	00:08:05	Uber Black	Cash	1	3.41	\$13.0	Sutton Place/Turtle Bay North	1.0
4	01 November 2024	00:28:20	UberX	Cash	1	1.81	\$9.0	Prospect-Lefferts Gardens	1.0
5	01 November 2024	00:38:05	Uber Black	Cash	1	1.89	\$8.0	Garment District	1.0
6	01 November 2024	00:06:00	UberX	Cash	6	3.29	\$14.0	Central Harlem	1.0
7	01 November 2024	00:40:41	UberX	Cash	2	2.05	\$8.5	Lincoln Square East	1.0
8	01 November 2024	00:32:01	Uber Comfort	Cash	2	3.54	\$12.5	Clinton East	1.0
9	01 November 2024	00:20:27	Uber Green	Cash	1	1.10	\$5.5	Clinton East	1.0
10	01 November 2024	00:54:40	UberX	Uber Pay	2	1.90	\$11.6	Lenox Hill East	1.0
11	01 November 2024	00:18:51	UberXL	Uber Pay	1	6.66	\$28.5	Clinton East	1.0
12	01 November 2024	00:17:18	Uber Comfort	Uber Pay	2	13.12	\$36.5	Kips Bay	1.0
13	01 November 2024	00:00:31	Uber Green	Cash	1	12.59	\$37.0	JFK Airport	1.0
14	01 November 2024	00:21:51	UberXL	Cash	1	1.10	\$5.5	Clinton East	1.0
15	01 November 2024	00:29:31	UberX	Cash	1	9.00	\$27.0	Morningside Heights	1.0
16	01 November 2024	00:46:55	Uber Black	Uber Pay	1	2.12	\$10.4	Kips Bay	1.0
17	01 November 2024	00:46:26	UberXL	Uber Pay	1	3.00	\$13.0	Midtown North	1.0
18	01 November 2024	00:14:47	Uber Comfort	Uber Pay	1	3.10	\$14.6	Greenwich Village South	1.0
19	01 November 2024	00:42:52	UberXL	Uber Pay	1	5.63	\$21.3	East Williamsburg	1.0
20	01 November 2024	00:20:49	Uber Green	Uber Pay	1	1.53	\$8.6	Clinton East	1.0
21	01 November 2024	00:44:00	Uber Comfort	Cash	1	1.70	\$8.5	Fort Greene	1.0
22	01 November 2024	00:04:52	UberXL	Uber Pay	1	5.80	\$25.5	Penn Station/Madison Sq West	1.0
23	01 November 2024	00:50:26	Uber Comfort	Uber Pay	1	2.50	\$10.5	Penn Station/Madison Sq West	1.0
Total						3,48,933.81	\$15,53,672.8		103728.0