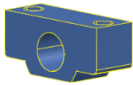














Image of STL models	Description	Qty	weight
	BSC Bearing support caps	12	27.6
	CB Circuit board holder	1	24.7
	CS Corner supports	12	264
	DBB Dremel bottom bracket	1	23.7
	DG Drive gear (58 tooth gear and 22 gear)	2	18.4
	DTBA Dremel holder top bracket adjuster	1	3
	DTBB Dremel holder top bracket back	1	25.3
	DTBF Dremel holder top bracket front	1	16
	GH Gear housing	2	33
	LST Limit switch toggle	2	3.2

	M&BS motor and bearing support	1	9.4
	PCL Panel clip left	1	18.7
	PCR Panel clip right	1	18.7
	PS power socket support long	1	7.3
	SGS Corner safety guard supports	2	83.4
	SGSL Rear left safety guard bracket short	1	21.6
	SGSR Rear right safety guard bracket short	1	21.6
	Vi Vacuum inner fitting	1	18
	VO Vacuum outer fitting	1	22
	XAR 'X' axis rack	1	8.8
	YAR 'Y' axis rack	1	9.8

	<p>ZASL</p> <p>'Z' axis support left</p>	<p>1</p>	<p>60</p>
	<p>ZASR</p> <p>'Z' axis support right</p>	<p>1</p>	<p>60</p>
	<p>ZBSH</p> <p>'Z' axis ball screw holder</p>	<p>1</p>	<p>13.8</p>
	<p>ZK</p> <p>'Z' axis knob</p>	<p>1</p>	<p>6.6</p>