

HR ANALYTICS DASHBOARD

Total Employee's



1470

Attrition Count



237

Attrition Rate



16.1%

Active Employee's



1233

Average Age



37

Gender

Female

Male

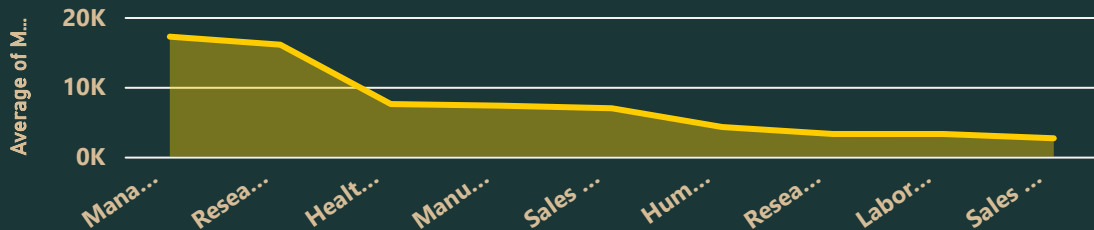
Marital Status

Divorced

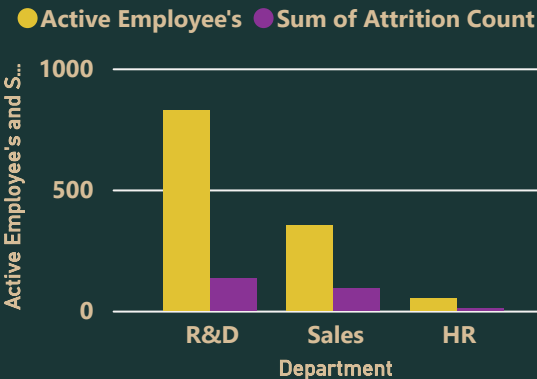
Married

Single

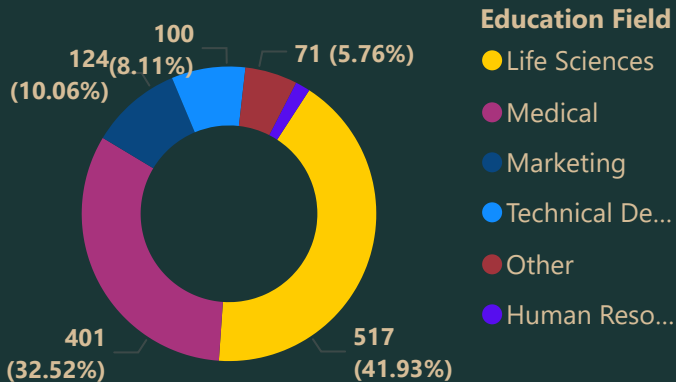
Average of Monthly Income by Job Role



Active Employee's and Sum of Attrition Count by Department



Active Employee's by Education Field

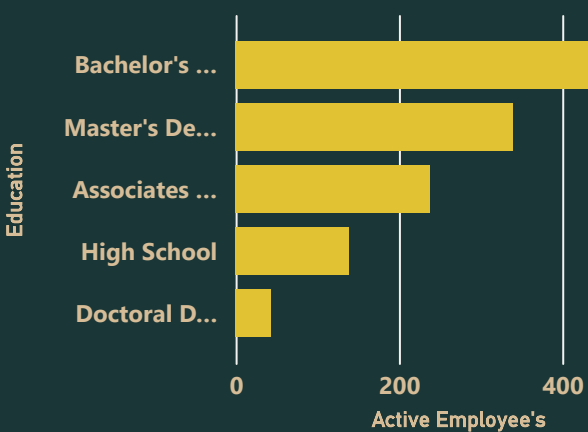


Sum of Performance Rating by Department

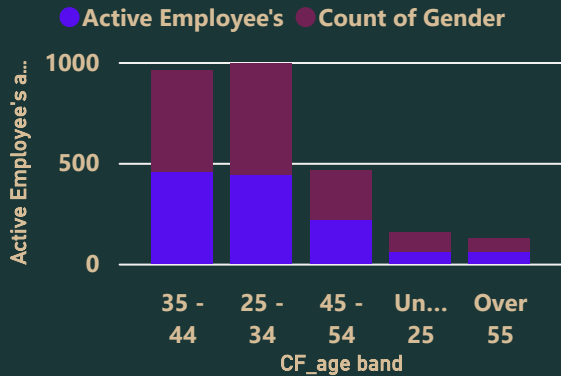
R&D Sales HR



Active Employee's by Education



Active Employee's and Count of Gender by CF_age band



Job Satisfaction Rating

Job Role	1	2	3	4	Total
Healthcare Representative	24	17	42	39	122
Human Resources	5	14	10	11	40
Laboratory Technician	36	40	54	67	197
Manager	20	19	26	32	97
Manufacturing Director	24	30	45	36	135
Research Director	15	15	26	22	78
Research Scientist	41	43	75	86	245
Sales Executive	53	45	73	98	269
Total	223	234	369	407	1233