

### FILTER PANEL

Outlet Location T...  
All

Outlet Size  
All

Item Type  
All

Developed by  
**ADITYA GUPTA**

**\$1.20M**  
TOTAL SALES



**\$141**  
AVG SALES



**3.9**  
AVG RATINGS

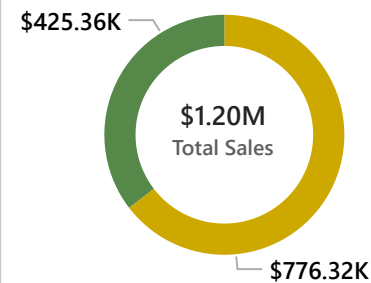


**8523**  
NO OF ITEMS



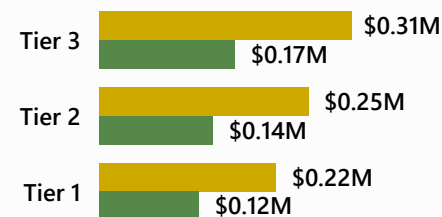
### FAT CONTENT

Low Fat Regular

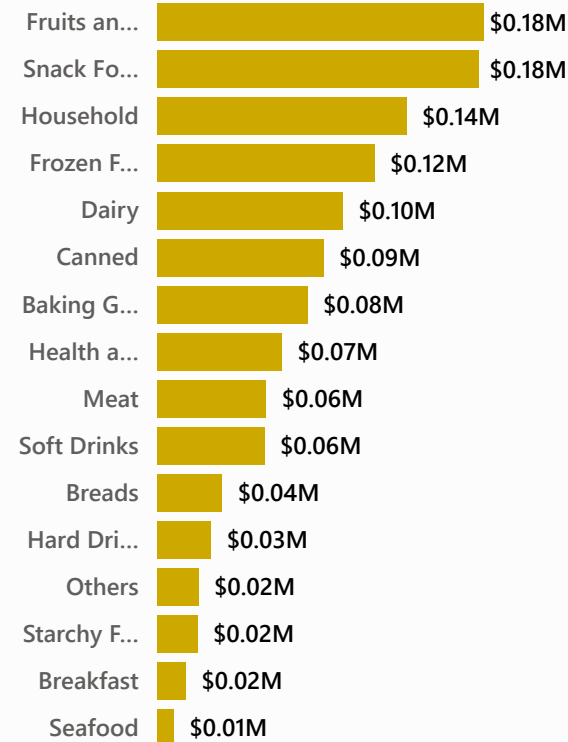


### FAT BY OUTLET

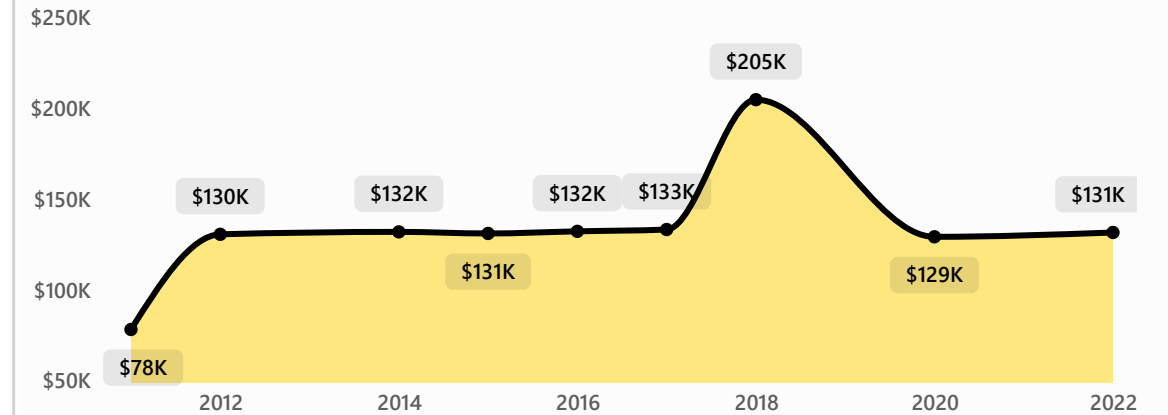
Low Fat Regular



### ITEM TYPE

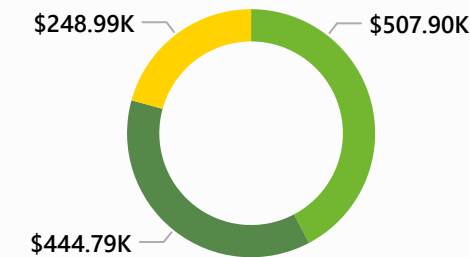


### OUTLET ESTABLISHMENT

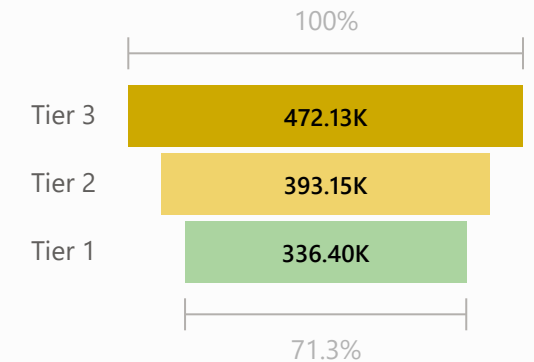


### OUTLET SIZE

Medium Small High



### OUTLET LOCATION



### OUTLET TYPE

Outlet Type	Total Sales	No of Items	Avg Sales	Avg Rating	Item Visibility
Grocery Store	\$151.94K	1083	\$140	4	0.10
Supermarket Type2	\$131.48K	928	\$142	4	0.06
Supermarket Type1	\$787.55K	5577	\$141	4	0.06
Supermarket Type3	\$130.71K	935	\$140	4	0.06

## Build visuals with your data

Select or drag fields from the **Data** pane onto the report canvas.

