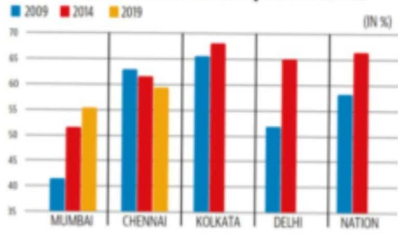


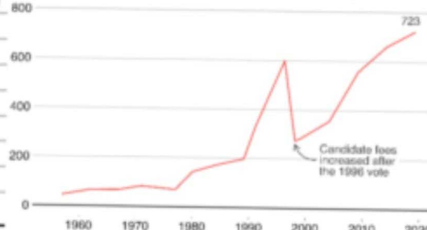
Political Juggernauts: A Quantitative Analysis of Candidates in the 2019 Lok Sabha Elections

Voter turnout in four metropolitan cities

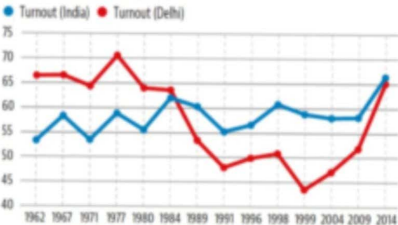


2019 had the most women candidates

Female participation has been increasing since independence



Delhi and all-India voter turnout in general elections over time



INC and BJP seat shares in the Hindi Belt in general elections, 1962-2019

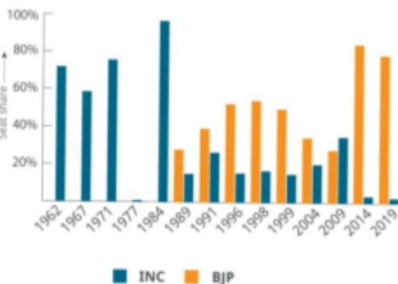
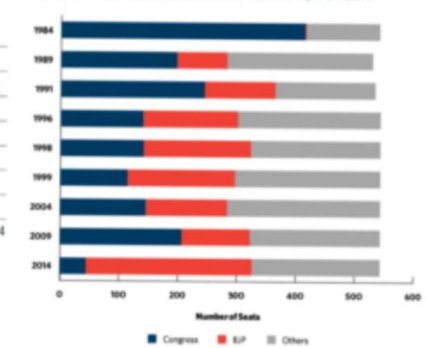


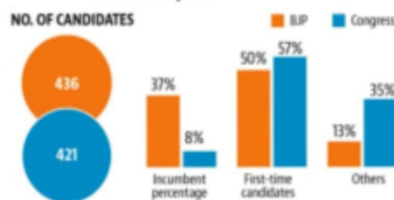
Figure 1. Distribution of Seats in Lok Sabha Elections, 1984-2014



Source: Author's calculations based on data from the Election Commission of India (ECI)

© 2018 Carnegie Endowment for International Peace

Breakup of candidates contesting 2019 Lok Sabha polls



Number of Reported Fatalities by State and Event Type During the Indian General Elections (10 March - 25 May 2019)



Political Parties Involved in Mob Violence Events During the Indian General Elections (10 March - 25 May 2019)



Most respondents said centre than state like to change immediately, more respondents said centre than state

