




260,096  
Transactions

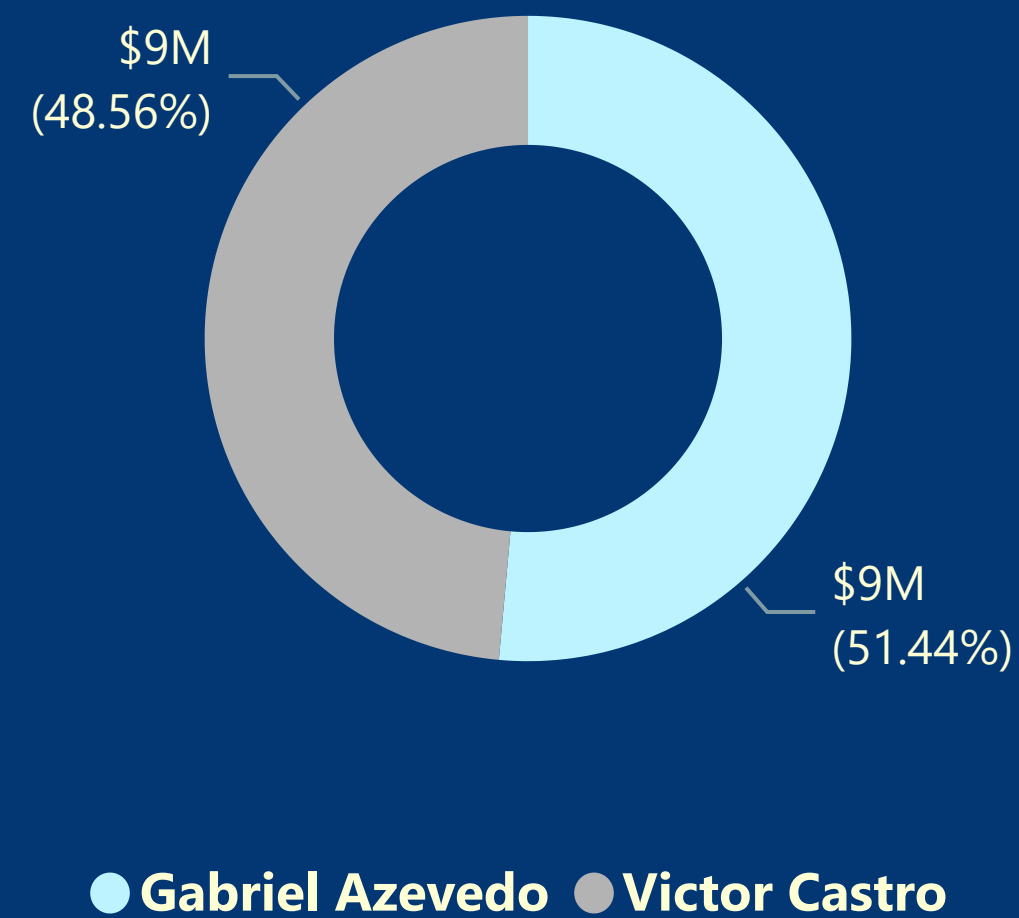


\$17,909,232  
Total Revenue



6,381,172  
Total Qty Sold

Total Revenue by Manager

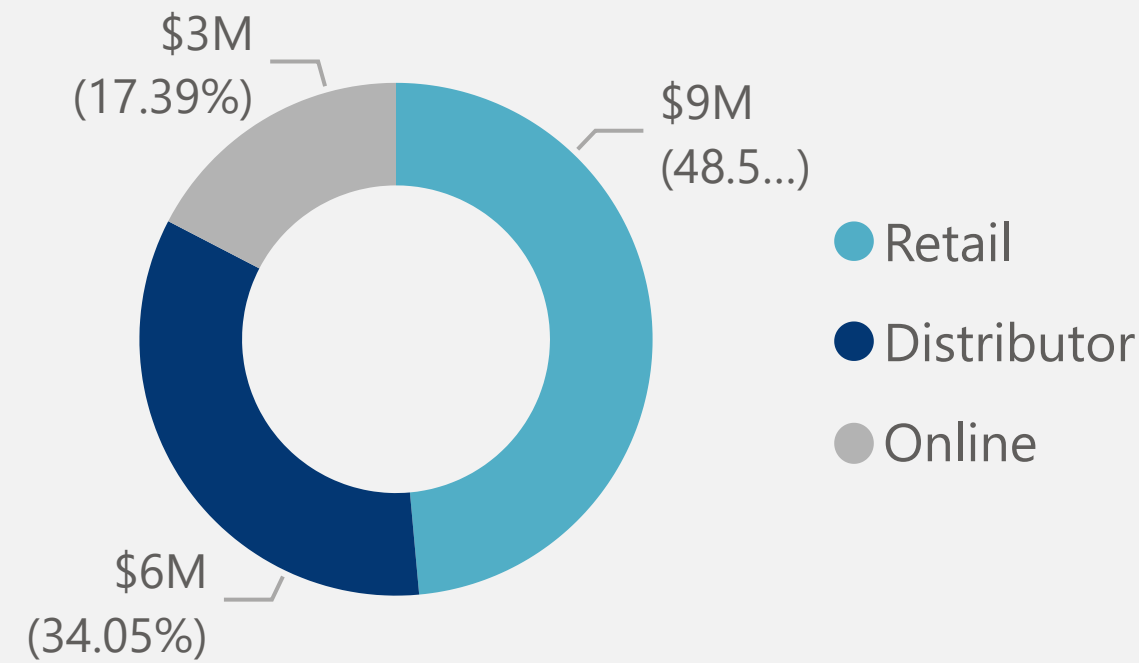


## Sales Dashboard

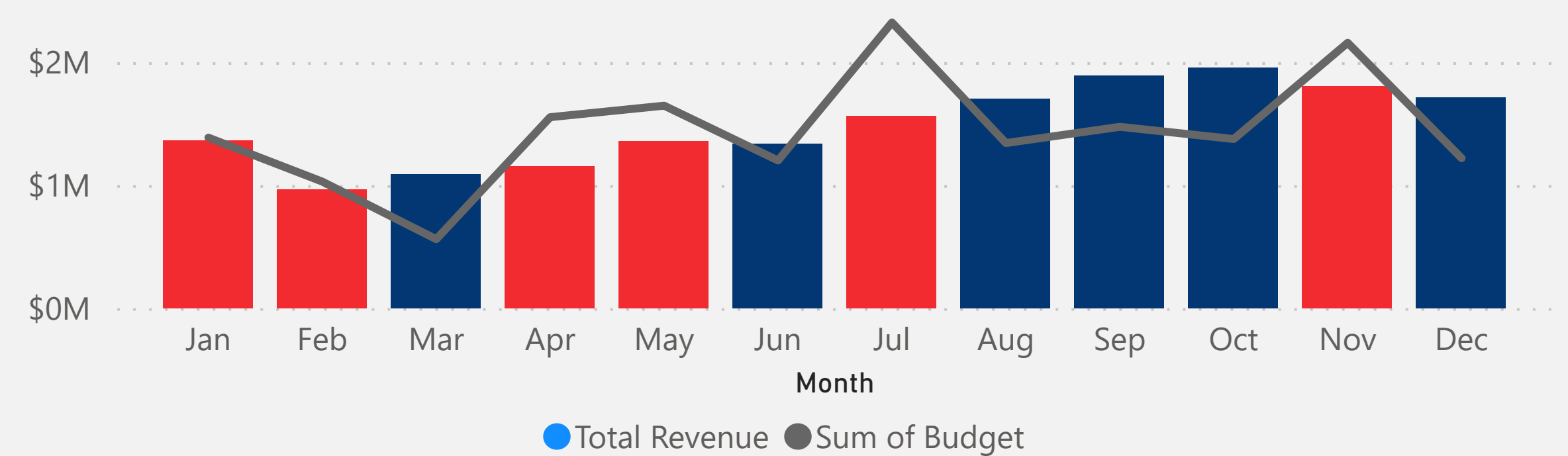
Dashboard

Sales person Details

Total Revenue by Channel



Revenue vs Total budget



Select

5

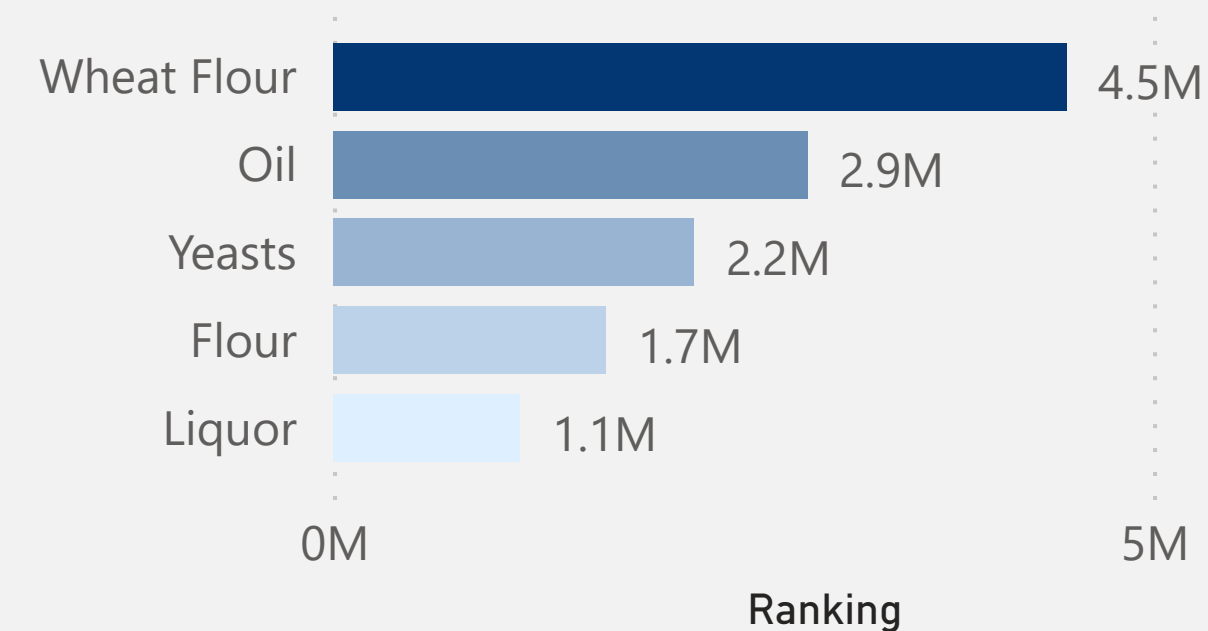


Choose

- ☐ Bottom ☐ ProductName  
☒ Top ☒ ProductGroup  
☐ Salesperson

Dynamic Ranking

Top-5 ProductGroup Selected



Supervisor

Total Revenue %

Total Qty Sold %

[-] Diego Araujo	\$6,315,114	35.26%	2,338,878	36.65%
Carla Ferreira	\$4,707,403	26.28%	1,641,630	25.73%
Leonardo Cardoso	\$1,607,712	8.98%	697,248	10.93%
[-] Diogo Carvalho	\$6,098,516	34.05%	2,116,049	33.16%
Julio Lima	\$3,301,482	18.43%	1,167,999	18.30%
Gustavo Gomes	\$2,447,136	13.66%	793,217	12.43%
Estevan Souza	\$349,897	1.95%	154,833	2.43%
[+] Sofia Ribeiro	\$3,113,650	17.39%	1,446,501	22.67%
[-] Emily Rocha	\$1,560,528	8.71%	430,123	6.74%
Isabella Sousa	\$870,302	4.86%	117,568	1.84%
Gustavo Barros	\$664,172	3.71%	311,120	4.88%
Julieta Gomes	\$26,054	0.15%	1,435	0.02%
Total	\$17,909,232	100.00%	6,381,172	100.00%

By Joshua Agada