



BANK LOAN REPORT | SUMMARY

Summary

Overview

Details

State

All

Grade

All

Purpose

All

Total Loan Applications

38.6K

MTD

4.3K

MOM

6.9%

Total Funded Amount

\$435.8M

MTD

\$54M

MOM

13.0%

Total Amount Recived

\$473.1M

MTD

\$58M

MOM

15.8%

Total Funded Amount

12.0%

MTD

12.4%

MOM

3.5%

Average DTI

13.3%

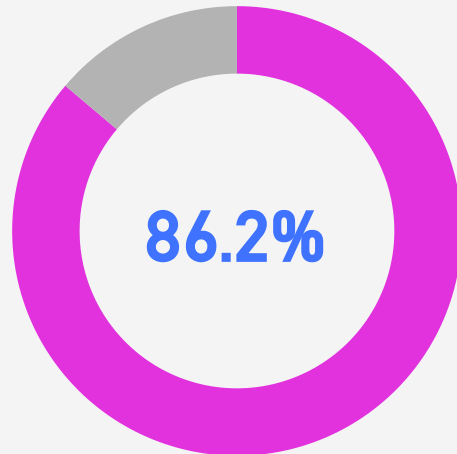
MTD

13.7%

MOM

2.7%

GOOD LOAN ISSUED



Good Loan Applications

33.2K

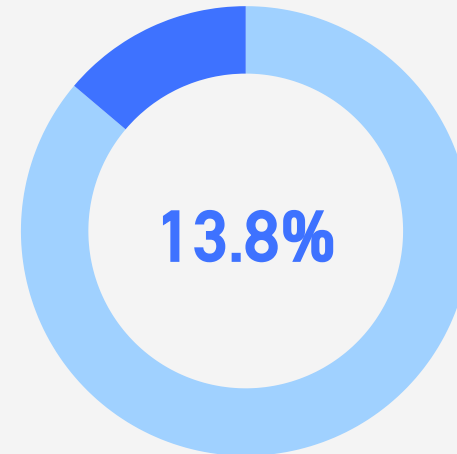
Good Loan Funded Amount

\$370.2M

Good Loan Recived Amount

\$435.8M

BAD LOAN ISSUED



Bad Loan Applications

5.3K

Bad Loan Funded Amount

\$65.5M

Bad Loan Recived Amount

\$37.3M

Loan Status

Loan Status	Total Loan Applications	Total Funded amount	Total amount recived	MTD Funded Amount	MTD Amount Recived	Average int rate	Average dti
Current	1098	\$18,866,500	\$24,199,914	\$3,946,625	\$4,934,318	15.10%	14.72%
Charged Off	5333	\$65,532,225	\$37,284,763	\$8,732,775	\$5,324,211	13.88%	14.00%
Fully Paid	32145	\$351,358,350	\$411,586,256	\$41,302,025	\$47,815,851	11.64%	13.17%
Grand Total	38576	\$435,757,075	\$473,070,933	\$53,981,425	\$58,074,380	12.05%	13.33%



BANK LOAN REPORT | SUMMARY

Summary

Overview

Details

Select Measure

Total Loan Applications

State

All

Grade

All

Good vs Bad Loan

All

Total Loan Applications

38.6K

MTD

4.3K

MOM

6.9%

Total Funded Amount

\$435.8M

MTD

\$54M

MOM

13.0%

Total Amount Recived

\$473.1M

MTD

\$58M

MOM

15.8%

Total Funded Amount

12.0%

MTD

12.4%

MOM

3.5%

Average DTI

13.3%

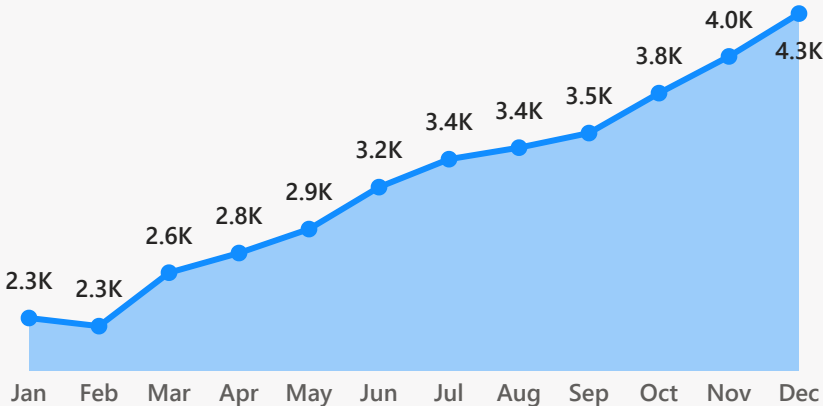
MTD

13.7%

MOM

2.7%

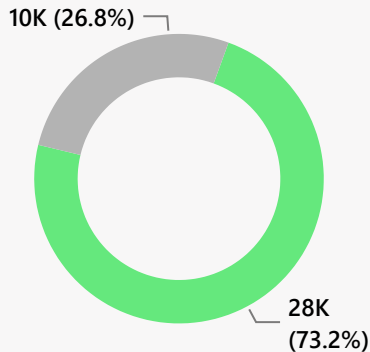
Total Loan Applications by Month



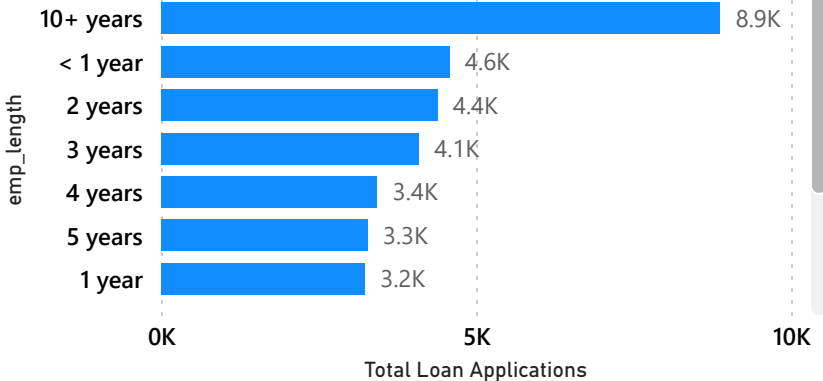
Total Loan Applications by State

Total Loan Applications by Term

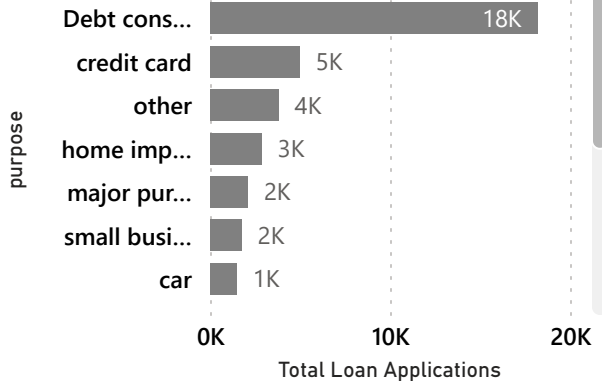
Term 36 months 60 months



Total Loan Applications by emp_length



Total Loan Applications by purpose



Total Loan Applications by Home Ownership





BANK LOAN REPORT | DETAILS

Total Loan Applications

38.6K

MTD

4.3K

MOM

6.9%

Total Funded Amount

\$435.8M

MTD

\$54M

MOM

13.0%

Total Amount Recived

\$473.1M

MTD

\$58M

MOM

15.8%

Total Funded Amount

12.0%

MTD

12.4%

MOM

3.5%

Average DTI

13.3%

MTD

13.7%

MOM

2.7%

Summary

Overview

Details

Select Measure

Total Loan Applications



State

All



Grade

All



Good vs Bad Loan

All



id	Purpose	Home ownership	Grade	Sub Grade	Issue Date	Funded Amount	Int Rate	Installment	Amount Recived
779386	other	MORTGAGE	G	G5	Friday, June 11, 2021	\$25,000	0.25	556.03	\$32,724
774690	renewable_energy	RENT	G	G4	Friday, June 11, 2021	\$12,000	0.24	348.01	\$4,778
976164	Debt consolidation	RENT	G	G5	Monday, October 11, 2021	\$21,250	0.24	612.68	\$10,259
1045885	credit card	MORTGAGE	G	G5	Saturday, December 11, 2021	\$25,000	0.24	720.80	\$31,602
1047612	credit card	MORTGAGE	G	G5	Saturday, December 11, 2021	\$24,250	0.24	699.18	\$35,627
882097	home improvement	MORTGAGE	G	G4	Saturday, September 11, 2021	\$18,000	0.24	516.89	\$28,347
968447	Debt consolidation	MORTGAGE	G	G4	Monday, October 11, 2021	\$29,700	0.24	852.86	\$37,473
977981	other	MORTGAGE	G	G4	Monday, October 11, 2021	\$17,625	0.24	506.12	\$20,896
987992	Debt consolidation	MORTGAGE	G	G4	Monday, October 11, 2021	\$20,000	0.24	574.32	\$23,086
998792	Debt consolidation	MORTGAGE	G	G4	Thursday, November 11, 2021	\$20,000	0.24	574.32	\$31,530
1003497	Debt consolidation	RENT	G	G4	Thursday, November 11, 2021	\$25,000	0.24	717.90	\$41,470
1034059	Debt consolidation	RENT	G	G4	Saturday, December 11, 2021	\$35,000	0.24	1,005.06	\$26,028