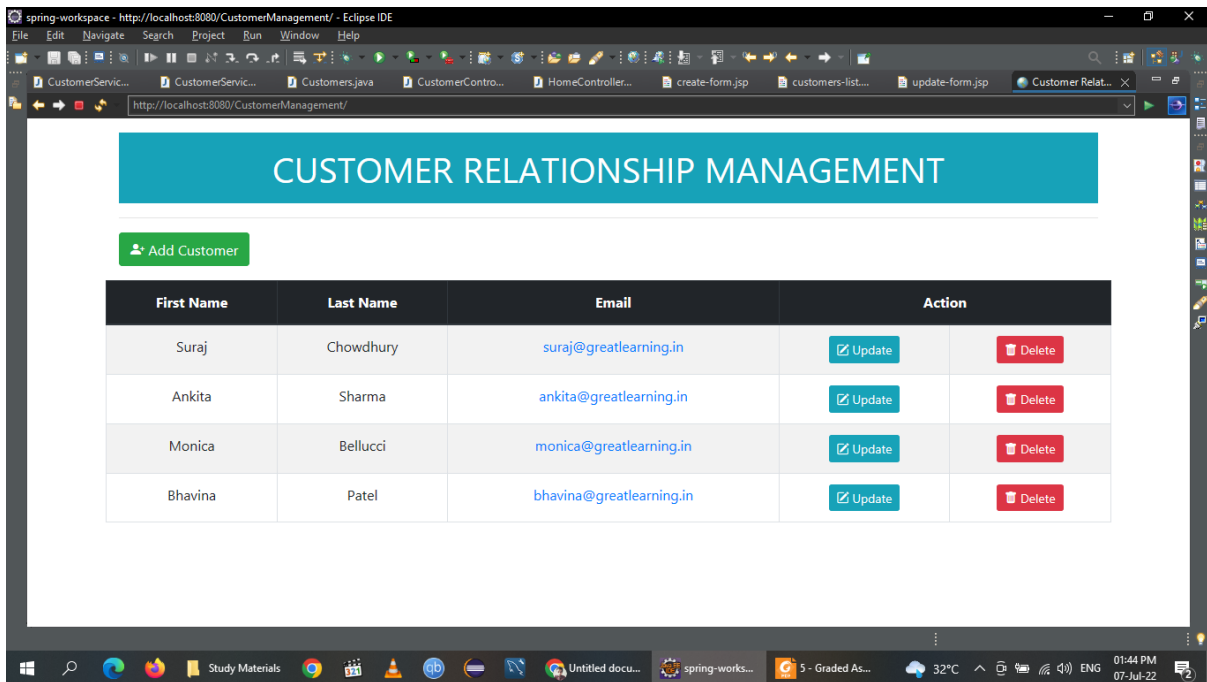
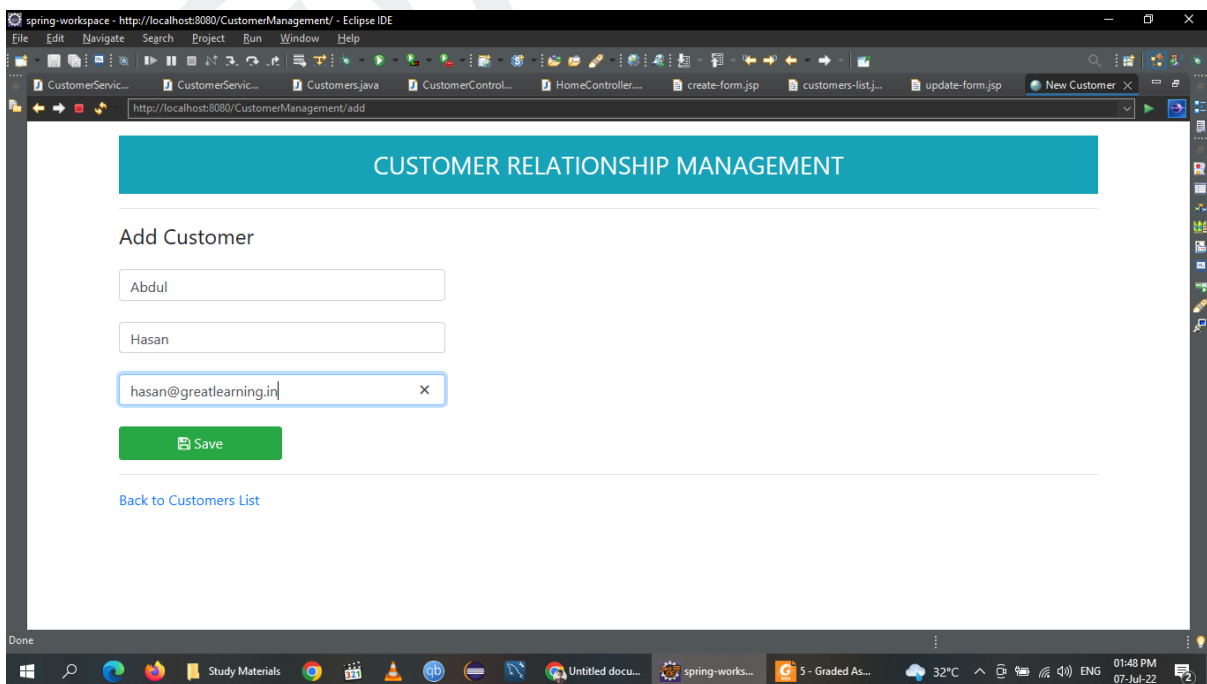


# Screenshots of Operations

1. The main page displays all the customers present in the database



2. 'Add Customer' button redirects to a new page which consists of a form to add the customer details



### 3. Updated list of customers after adding a new customer **Abdul Hasan**

The screenshot shows the 'CUSTOMER RELATIONSHIP MANAGEMENT' application interface. At the top, there is a teal header with the title. Below it is a green 'Add Customer' button. A table lists the customers with columns for First Name, Last Name, Email, and Action. The table contains five rows of customer data. The 'Action' column for each row has two buttons: 'Update' (teal) and 'Delete' (red). The bottom row shows the newly added customer, Abdul Hasan, with the email hasan@greatlearning.in.

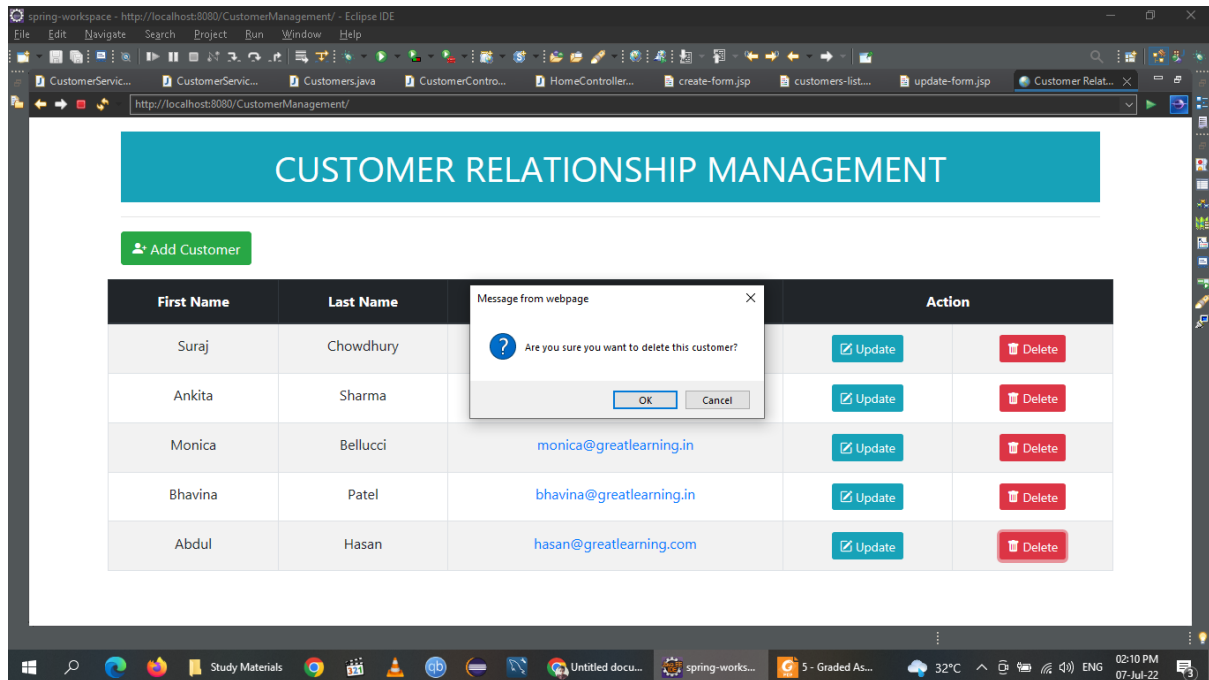
First Name	Last Name	Email	Action
Suraj	Chowdhury	suraj@greatlearning.in	<a href="#">Update</a> <a href="#">Delete</a>
Ankita	Sharma	ankita@greatlearning.in	<a href="#">Update</a> <a href="#">Delete</a>
Monica	Bellucci	monica@greatlearning.in	<a href="#">Update</a> <a href="#">Delete</a>
Bhavina	Patel	bhavina@greatlearning.in	<a href="#">Update</a> <a href="#">Delete</a>
Abdul	Hasan	hasan@greatlearning.in	<a href="#">Update</a> <a href="#">Delete</a>

4. Clicking the 'Update' button takes the user to a form with pre populated data. After updating the email address for customer **Abdul Hasan** with new domain '@greatleaning.com' and clicking the 'Save' button, user is redirected to the updated list of customers where new data persists in the database.

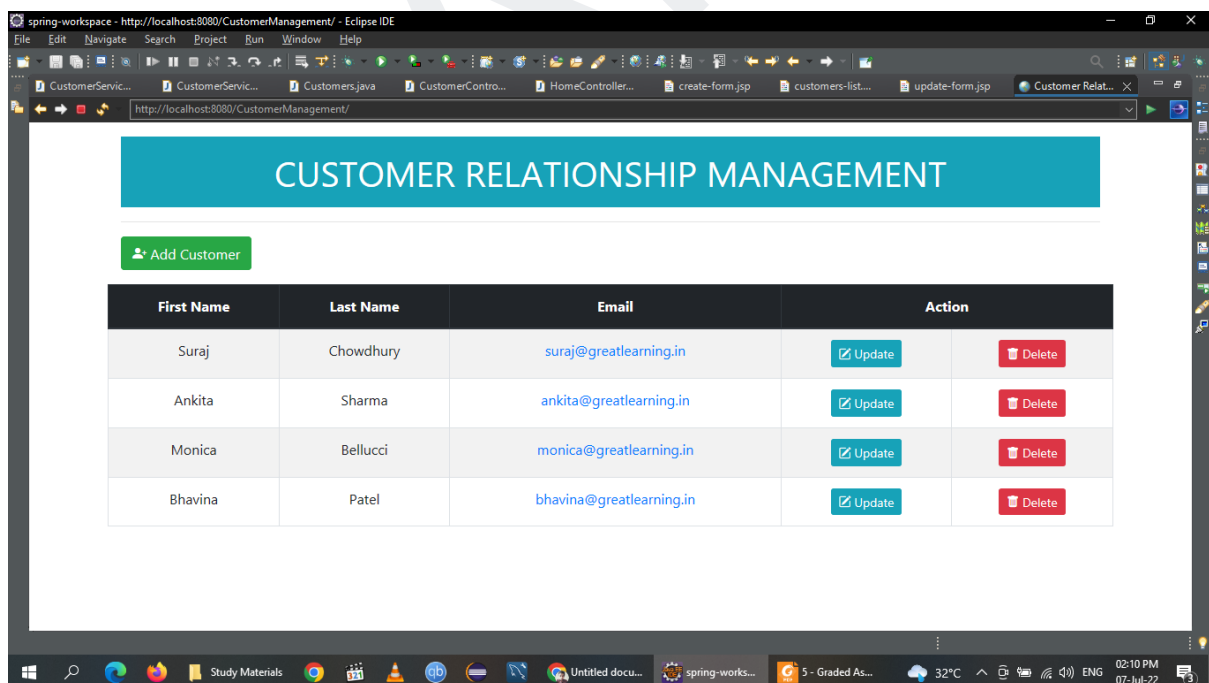
The screenshot shows the 'CUSTOMER RELATIONSHIP MANAGEMENT' application interface after the update. The table now shows the updated email address for Abdul Hasan as hasan@greatleaning.com. The other customers remain the same.

First Name	Last Name	Email	Action
Suraj	Chowdhury	suraj@greatlearning.in	<a href="#">Update</a> <a href="#">Delete</a>
Ankita	Sharma	ankita@greatlearning.in	<a href="#">Update</a> <a href="#">Delete</a>
Monica	Bellucci	monica@greatlearning.in	<a href="#">Update</a> <a href="#">Delete</a>
Bhavina	Patel	bhavina@greatlearning.in	<a href="#">Update</a> <a href="#">Delete</a>
Abdul	Hasan	hasan@greatleaning.com	<a href="#">Update</a> <a href="#">Delete</a>

5. On clicking the 'Delete' button, a pop-up warning message is generated.



6. When the user confirms, the customer entry **Abdul Hasan** gets deleted from the database, and the user is again redirected to the updated list of customers.



\*\*\*\*\*