

## Current Reservations

New Reservation

You currently have the following normal reservations:

	Environment	Starting	Ending	Initially requested
<a href="#">Connect!</a>	ECMM6000	Wednesday, Oct 25, 2017, 8:26 pm	Thursday, Oct 26, 2017, 12:30 am	Wednesday, Oct 25, 2017, 8:26 pm
<a href="#">Delete Reservation</a>				
<a href="#">More Options...</a>				

Click the **Connect!** button to get further information about connecting to the reserved system. You must click the button from a web browser running on the same computer from which you will be co

Copyright © 2004-2017 by Apache Software Founda

### Connect

#### Notes on using this environment:

Connect with ssh to IP listed, and username listed.

#### Connect to reservation using SSH for Linux & Unix

You will need to have an X server running on your local computer and use an SSH client to connect to the system. If you did not click on the **Connect!** button from the computer you will be using to access the VCL system, you will need to return to the **Current Reservations** page and click the **Connect!** button from a web browser running on the same computer from which you will be connecting to the VCL system. Otherwise, you may be denied access to the remote computer.

Use the following information when you are ready to connect:

- **Remote Computer:** 134.190.5.116
- **User ID:** tvo
- **Password:** Mg7eDW

**NOTE:** The given password is for *this reservation only*. You will be given a different password for any other reservations.

**NOTE:** You cannot use the Windows Remote Desktop Connection to connect to this computer. You must use an ssh client.

Close

STEP 1 - Create a CARET session, IP is 134.190.5.116

The screenshot shows a web browser window with the Google Analytics interface. The browser's address bar displays the URL: <https://analytics.google.com/analytics/web/?authuser=5#management/Settings/a108637324w162274439p163289440/%3Fm.page%3DPro...>. The browser's tab bar shows several open tabs, including 'Johnny', 'H', 'Vc', 'Di', 'Vc', 'Er', 'se', 'H', 'H', 'Er', 'L', 'Er', 'cb', 'Er', 'EI', 'SLB', 'Er', 'CE', 'Er', 'JPT', 'JF', 'O', 'V', 'A', and 'x'.

The Google Analytics interface is titled 'Scotian Scout' and 'All Web Site Data'. The left sidebar contains a search icon, a home icon, a plus icon, a clock icon, a person icon, a share icon, a calendar icon, a folder icon, a lightbulb icon, a gear icon, and a right arrow icon. The main content area is titled 'Administration > Property Settings' and 'Scotian Scout / Scotian Scout'. The left sidebar of the main content area contains a 'PROPERTY' dropdown menu with 'Scotian Scout' selected, a 'Property Settings' link, a 'User Management' link, a 'Tracking Info' link, a 'PRODUCT LINKING' section with 'AdWords Linking', 'AdSense Linking', 'Ad Exchange Linking', and 'All Products' links, and a 'Postbacks' link. The right sidebar contains a 'Property Settings' section with 'Basic Settings' and 'Advanced Settings' sections. The 'Basic Settings' section includes 'Tracking Id' (UA-108637324-1), 'Property Name' (Scotian Scout), 'Default URL' (http:// 134.190.5.116/scotian-scout/), 'Default View' (All Web Site Data), and 'Industry Category' (Shopping). The 'Advanced Settings' section includes a checkbox for 'Allow manual tagging (UTM values) to override auto-tagging (GCLID values) for Adwords and DoubleClick Search integration'.

STEP 2 - Create Google Analytics property with address from 134.190.5.116/scotian-scout/



This page is used to test the proper operation of the Apache HTTP server after it has been installed. If you can reach this page, it means that the web server installed at this site is working properly, but has not yet been configured.

### If you are a member of the general public:

The fact that you are seeing this page indicates that the website you just visited is either experiencing problems or is undergoing routine maintenance.

If you would like to let the administrators of this website know that you've seen this page instead of the page expected, you should send them e-mail. In general, the e-mail should be sent to the name "webmaster" and directed to the website's domain should reach the appropriate person.

### If you are the website administrator:

You may now add content to the directory `/var/www`. Note that until you do so, people visiting your web site will see this page.

```
tvo@vcl1-1-10:~  
login as: tvo  
tvo@134.190.5.116's password:  
[tvo@vcl1-1-10 ~]$ ls -la  
..  .bash_logout  .bash_profile  .bashrc  
[tvo@vcl1-1-10 ~]$ sudo systemctl start httpd.service  
[tvo@vcl1-1-10 ~]$ sudo firewall-cmd --add-service=http  
success  
[tvo@vcl1-1-10 ~]$
```

```
tvo@vcl1-1-10:~  
libwayland-server.x86_64 1.12.0-1.fc25  
libwebp.x86_64 0.5.2-1.fc25  
libwmf-lite.x86_64 0.2.8.4-53.fc25  
libxcb.x86_64 1.12-1.fc25  
libxshmfence.x86_64 1.2-3.fc24  
ml7n-db.noarch 1.7.0-7.fc25  
ml7n-lib.x86_64 1.7.0-5.fc24  
mesa-libEGL.x86_64 17.0.5-3.fc25  
mesa-libGL.x86_64 17.0.5-3.fc25  
mesa-libgbm.x86_64 17.0.5-3.fc25  
mesa-libglapi.x86_64 17.0.5-3.fc25  
mesa-libwayland-egl.x86_64 17.0.5-3.fc25  
openjpeg2.x86_64 2.2.0-3.fc25  
opus.x86_64 1.1.5-1.fc25  
orc.x86_64 0.4.26-1.fc25  
pango.x86_64 1.40.9-1.fc25  
poppler-data.noarch 0.4.7-6.fc25  
psmisc.x86_64 22.21-8.fc24  
rest.x86_64 0.8.0-1.fc25  
urw-fonts.noarch 3:2.4-22.fc24  
webkitgtk4.x86_64 2.16.6-1.fc25  
webkitgtk4-jsc.x86_64 2.16.6-1.fc25  
webkitgtk4-plugin-process-gtk2.x86_64 2.16.6-1.fc25  
xml-common.noarch 0.6.3-44.fc24  
xorg-x11-font-utils.x86_64 1:7.5-32.fc25  
  
Upgraded:  
  emacs-filesystem.noarch 1:25.3-3.fc25      gdk-pixbuf2.x86_64 2.36.9-1.fc25  
  
Complete!  
[tvo@vcl1-1-10 ~]$
```

#### STEP 4 – Install EMACS

```
tvo@vcl1-1-10:~/scotian-scout
-rw-r--r--. 1 tvo vcl 18 Sep 30 2016 .bash_logout
-rw-r--r--. 1 tvo vcl 193 Sep 30 2016 .bash_profile
-rw-r--r--. 1 tvo vcl 231 Sep 30 2016 .bashrc
drwxr----- 3 tvo vcl 19 Oct 25 20:31 .pki
drwxr-xr-x. 5 tvo vcl 78 Oct 25 20:31 scotian-scout
[tvo@vcl1-1-10 ~]$ cd scotian-scout
[tvo@vcl1-1-10 scotian-scout]$ git branch -a
* master
  remotes/origin/HEAD -> origin/master
  remotes/origin/master
[tvo@vcl1-1-10 scotian-scout]$ git branch ecmm6000-a2
[tvo@vcl1-1-10 scotian-scout]$ git branch -a
  ecmm6000-a2
* master
  remotes/origin/HEAD -> origin/master
  remotes/origin/master
[tvo@vcl1-1-10 scotian-scout]$ checkout ecmm6000-a2
-bash: checkout: command not found
[tvo@vcl1-1-10 scotian-scout]$ git branch -a
  ecmm6000-a2
* master
  remotes/origin/HEAD -> origin/master
  remotes/origin/master
[tvo@vcl1-1-10 scotian-scout]$ git checkout ecmm6000-a2
Switched to branch 'ecmm6000-a2'
[tvo@vcl1-1-10 scotian-scout]$ git branch -a
* ecmm6000-a2
  master
  remotes/origin/HEAD -> origin/master
  remotes/origin/master
[tvo@vcl1-1-10 scotian-scout]$
```

STEP 5 – Prepare Git, create branch ecmm6000-a2, checkout

```
tvo@vcl1-1-10:/var
File Edit Options Buffers Tools HTML SGML Text Help
<!--Scotian Souvenirs for ECMM 6000 Assignment 2-->
<html>
  <head>
    <!-- Global site tag (gtag.js) - Google Analytics -->
    <script async src="https://www.googletagmanager.com/gtag/js?id=UA-108637324-1">\
    </script>
    <script>
      window.dataLayer = window.dataLayer || [];
      function gtag(){dataLayer.push(arguments);}
      gtag('js', new Date());

      gtag('config', 'UA-108637324-1');
    </script>

    <script src="https://code.jquery.com/jquery-3.1.1.min.js"></script>
    <script src="http://maxcdn.bootstrapcdn.com/bootstrap/3.3.7/js/bootstrap.min.js"></script>
    <link href="https://maxcdn.bootstrapcdn.com/bootstrap/3.3.7/css/bootstrap.min.css" rel="stylesheet">
    <link href="https://maxcdn.bootstrapcdn.com/font-awesome/4.7.0/css/font-awesome.min.css" rel="stylesheet">
    <link href="https://fonts.googleapis.com/css?family=Lobster" rel="stylesheet">
    <link href="https://fonts.googleapis.com/css?family=Arimo" rel="stylesheet">
    <link href="css/style.css" rel="stylesheet">
    <link href="css/ribbon.css" rel="stylesheet">
  </head>
</html>
-UU-:----F1 index.html Top L1 Git-master (HTML) -----
For information about GNU Emacs and the GNU system, type C-h C-a.
```

STEP 6 – Added Google Analytics scrips

```
File Edit Options Buffers Tools HTML SGML Text Help
<form method="post" action="https://poll.pollcode.com/63968692"><div class = "survey" style="background-color:#4A9CEE;padding:2px;width:254px;font-family:Aria\
1;font-size:small;color:#000000;box-shadow: 0px 0px 5px #888;background-image: \
url('https://images.boardhost.com/bg/clouds.gif');margin:0 auto;"><div style="padding:2px 0px 4px 2px;"><strong>How did you hear about Scotian Scout?</strong>\
</div><input type="checkbox" name="answer" value="1" id="answer639686921" style=\
="float:left;" /><label for="answer639686921" style="float:left;width:229px;">Search engine</label><div style="clear:both;height:2px;"></div><input type="checkbox" name="answer" value="2" id="answer639686922" style="float:left;" /><label\
for="answer639686922" style="float:left;width:229px;">University events</label>\
<div style="clear:both;height:2px;"></div><input type="checkbox" name="answer" value="3" id="answer639686923" style="float:left;" /><label for="answer6396869\
23" style="float:left;width:229px;">Nova Scotia Immigration Services</label><div style="clear:both;height:2px;"></div><input type="checkbox" name="answer" value="4" id="answer639686924" style="float:left;" /><label for="answer639686924" \
style="float:left;width:229px;">Friends</label><div style="clear:both;height:2px;"></div><input type="checkbox" name="answer" value="5" id="answer639686925" style="float:left;" /><label for="answer639686925" style="float:left;width:229px;">Others</label><div style="clear:both;height:2px;"></div><div align="center" \
style="padding:3px;"><input type="submit" value=" Submit " /></div><div align="right" style="font-size:10px">pollcode.com <a href="https://pollcode.com/">free polls</a></div></div></form>
</div>
<div class="mainbody">
  <div class="container">
    <div id="selection" class="row">
      <div class="col-sm-6 feature-image">
-UU-:----F1 index.html 34% L36 Git-master (HTML) -----
```

STEP 7 – Add the Customer Survey codes

```
tvo@vcl1-1-10:~/scotian-scout
Nothing specified, nothing added.
Maybe you wanted to say 'git add .'
[tvo@vcl1-1-10 scotian-scout]$ git add *
[tvo@vcl1-1-10 scotian-scout]$ git status
On branch ecmm6000-a2
Changes to be committed:
  (use "git reset HEAD <file>..." to unstage)

        modified:   index.html

[tvo@vcl1-1-10 scotian-scout]$ git add .
[tvo@vcl1-1-10 scotian-scout]$ git status
On branch ecmm6000-a2
Changes to be committed:
  (use "git reset HEAD <file>..." to unstage)

        modified:   index.html

[tvo@vcl1-1-10 scotian-scout]$ git remote add origin https://github.com/thuyvokavi/addingGA
fatal: remote origin already exists.
[tvo@vcl1-1-10 scotian-scout]$ git remote -v
origin  https://github.com/cdconrad/scotian-scout (fetch)
origin  https://github.com/cdconrad/scotian-scout (push)
[tvo@vcl1-1-10 scotian-scout]$ git config remote.origin.url
https://github.com/cdconrad/scotian-scout
[tvo@vcl1-1-10 scotian-scout]$ git config remote.origin.url https://github.com/thuyvokavi/scotian-scout.git
[tvo@vcl1-1-10 scotian-scout]$ git config remote.origin.url
https://github.com/thuyvokavi/scotian-scout.git
[tvo@vcl1-1-10 scotian-scout]$
```

STEP 8 – Change remote repository to **thuyvokavi**



```

[tvo@vcl1-1-10 scotian-scout]$ emacs index.html
[tvo@vcl1-1-10 scotian-scout]$ git add index.html
[tvo@vcl1-1-10 scotian-scout]$ git commit -m "Added survey codes, Thuy"
[ecmm6000-a2 03a5e0e] Added survey codes, Thuy
 1 file changed, 2 insertions(+), 1 deletion(-)
[tvo@vcl1-1-10 scotian-scout]$ git push
fatal: The current branch ecmm6000-a2 has no upstream branch.
To push the current branch and set the remote as upstream, use

    git push --set-upstream origin ecmm6000-a2

[tvo@vcl1-1-10 scotian-scout]$ git push --set-upstream origin ecmm6000-a2
Username for 'https://github.com': thuy.vo@dal.ca
Password for 'https://thuy.vo@dal.ca@github.com':
Counting objects: 3, done.
Compressing objects: 100% (3/3), done.
Writing objects: 100% (3/3), 905 bytes | 0 bytes/s, done.
Total 3 (delta 2), reused 0 (delta 0)
remote: Resolving deltas: 100% (2/2), completed with 2 local objects.
To https://github.com/thuyvokavi/scotian-scout.git
   cb38878..03a5e0e  ecmm6000-a2 -> ecmm6000-a2
Branch ecmm6000-a2 set up to track remote branch ecmm6000-a2 from origin.
[tvo@vcl1-1-10 scotian-scout]$

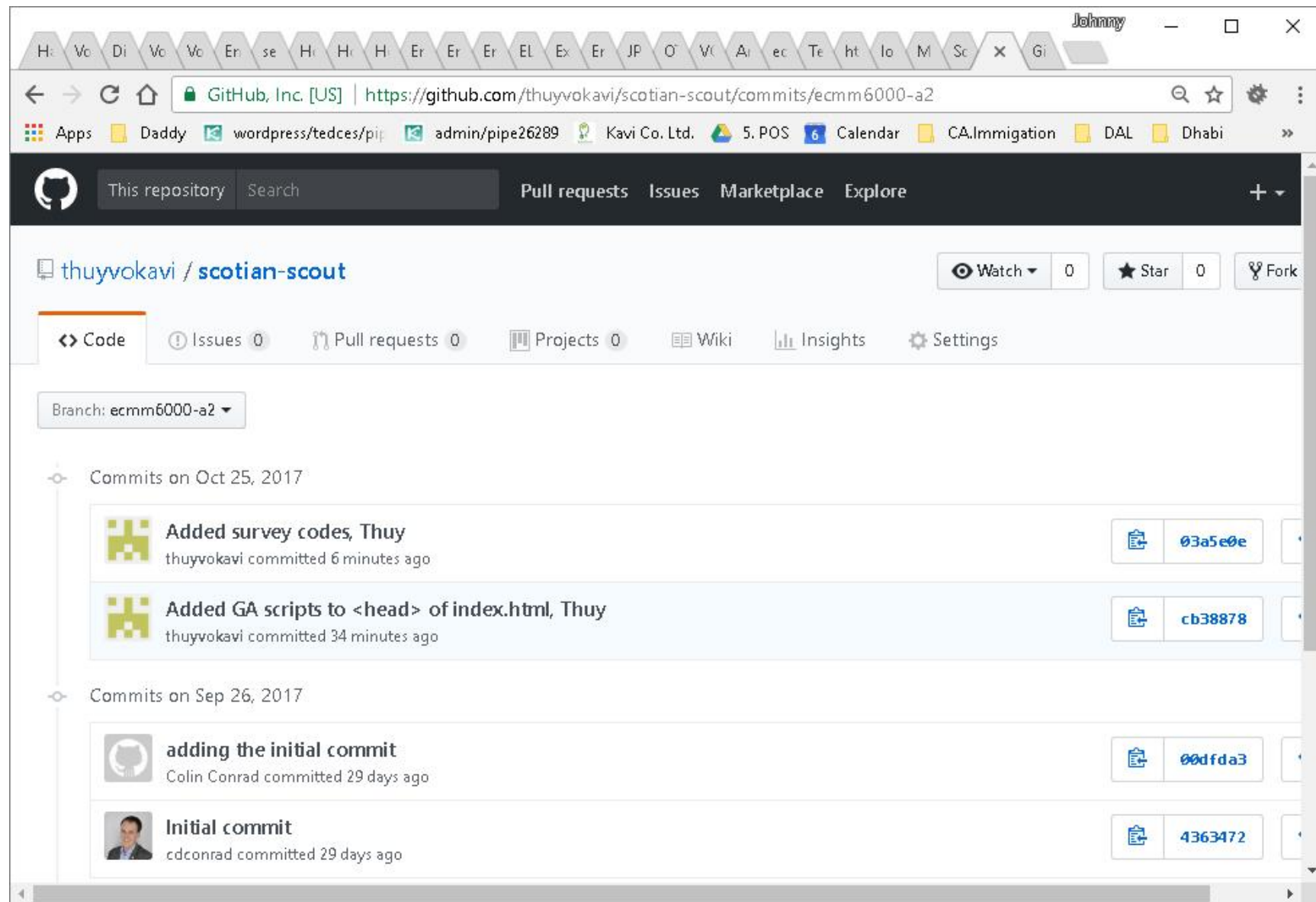
```

```

tvo@vcl1-1-10:/var
[tvo@vcl1-1-10 scotian-scout]$ git merge ecmm6000-a2
Updating 00dfda3..03a5e0e
Fast-forward
 index.html | 13 ++++++++
 1 file changed, 12 insertions(+), 1 deletion(-)

```

STEP 9 – Commit, push to <https://github.com/thuyvokavi/scotian-scout/> branch ecmm6000-a2, and merge to master



STEP 10 – Verify in GitHub.com

```
tvo@vcl1-1-10:/var/www/html
[tvo@vcl1-1-10 scotian-scout]$ ls
scotian-scout
[tvo@vcl1-1-10 scotian-scout]$ cd scotian-scout
[tvo@vcl1-1-10 scotian-scout]$ ls
css  images  index.html  README.md
[tvo@vcl1-1-10 scotian-scout]$ cd ..
[tvo@vcl1-1-10 scotian-scout]$ cd ..
[tvo@vcl1-1-10 html]$ ls
scotian-scout  tvo
[tvo@vcl1-1-10 html]$ rm -r -f tvo
rm: cannot remove 'tvo': Permission denied
[tvo@vcl1-1-10 html]$ sudo rm -r -f tvo
[tvo@vcl1-1-10 html]$ ls
scotian-scout
[tvo@vcl1-1-10 html]$ scotian-scout
-bash: scotian-scout: command not found
[tvo@vcl1-1-10 html]$ cd scotian-scout
[tvo@vcl1-1-10 scotian-scout]$ ls
scotian-scout
[tvo@vcl1-1-10 scotian-scout]$ sudo rm -r -f scotian-scout
[tvo@vcl1-1-10 scotian-scout]$ ls
[tvo@vcl1-1-10 scotian-scout]$ cd ..
[tvo@vcl1-1-10 html]$ ls
scotian-scout
[tvo@vcl1-1-10 html]$ sudo rm -r -f scotian-scout
[tvo@vcl1-1-10 html]$ sudo cp -r /home/tvo/scotian-scout .
[tvo@vcl1-1-10 html]$ ls
scotian-scout
[tvo@vcl1-1-10 html]$ ls scotian-scout
css  images  index.html  README.md
[tvo@vcl1-1-10 html]$
```

STEP 11: Copied scotian-scout to /var/www/html (APACHE's web root folder)

wordpress/tedces/pij admin/pipe26289 Kavi Co. Ltd. 5. POS 6 Calendar CA.Immigration DAL Dhabi CA.Startup NLP

coming soon to the Google Analytics UI. [Learn more.](#)

e Data ▾

Administration

## Scotian Scout / Scotian Scout

PROPERTY

Scotian Scout ▾

Property Settings

User Management

.js Tracking Info

**Tracking Code**

Data Collection

User-ID

Session Settings

Organic Search Sources

Referral Exclusion List

Search Term Exclusion List

PRODUCT LINKING

AdWords Linking

AdSense Linking

Ad Exchange Linking

All Products

Postbacks

Audience Definitions

Custom Definitions

**Tracking ID**

UA-108637324-1

**Status**

Receiving traffic in past 24 hours

2 active users right now

[Send test traffic](#)

**Website Tracking**

**Global Site Tag (gtag.js)**

This is the Global Site Tag (gtag.js) tracking code for this page, simply add the `config` line from the snippet below to the page.

```
<!-- Global site tag (gtag.js) - Google Analytics -->
<script async src="https://www.googletagmanager.com/gtag/js?id=UA-108637324-1"></script>
<script>
  window.dataLayer = window.dataLayer || [];
  function gtag(){dataLayer.push(arguments);}
  gtag('js', new Date());

  gtag('config', 'UA-108637324-1');
</script>
```

The Global Site Tag provides streamlined tagging across all pages of your website. By using gtag.js, you will be able to benefit from the latest dynamic tagging features.

**Google Tag Manager**

Our free tool Google Tag Manager can help you add tags to your website without the need for a developer.

- You use multiple analytics and ad performance tags
- Adding tags to your website slows down your ability to make changes

[Learn how to get started with Google Tag Manager.](#)

**Additional implementations**

Global Site Tag (gtag.js) and Google Tag Manager are the recommended way to implement Google Analytics on your website. Learn more about additional tracking methods.

Home Selection Coming Soon Contact

# Scotian Scout Store

Your local guide to everything and anything Nova Scotian.

How did you hear about Scotian Scout?

- ☐ Search engine
- ☐ University events
- ☐ Nova Scotia Immigration Services
- ☐ Friends
- ☐ Others

[Submit](#)

Over the years I've written a place, and I also book all of the tips are in one place, and I also searching for jobs.

pollcode.com free polls

```
<!--Scotian Souvenirs for ECMM 6000 Assignment 2-->
<html>
<head>
<!-- Global site tag (gtag.js) - Google Analytics -->
<script type="text/javascript" async src="https://www.google-analytics.com/analytics.js"></script>
<script async src="https://www.googletagmanager.com/gtag/js?id=UA-108637324-1"></script>
<script>...</script>
<script src="https://code.jquery.com/jquery-3.1.1.min.js"></script>
<script src="http://maxcdn.bootstrapcdn.com/
```

html head

Styles Computed >>

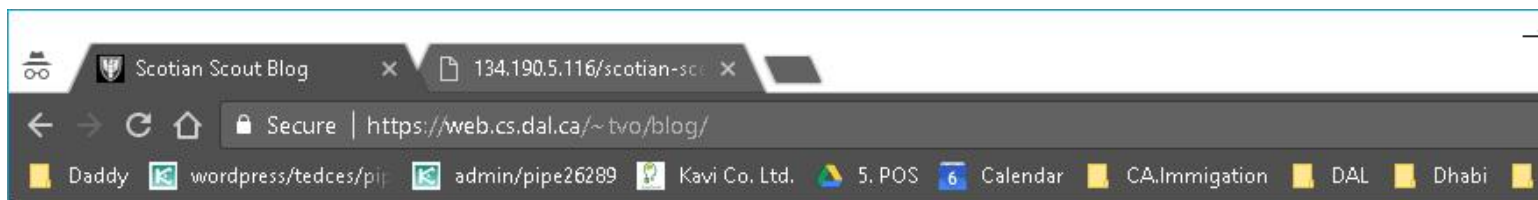
Filter :hov .cls +

element.style { }

```
* {
  bootstrap.css:1062
  -webkit-box-sizing: border-box;
  -moz-box-sizing: border-box;
  box-sizing: border-box;
}
head {
  user agent stylesheet
  display: none;
}
Inherited from html
html {
  scaffolding.less:27
  font-size: 10px;
  -webkit-tap-highlight-color:
  rgba(0,0,0,0);
```

STEP 12 - Verify the Scotian-Scout at 134.190.5.116/scotian-scout/





## Scotian Scout Blog

[About Us](#) [Our Store](#) [Services](#) [Contact](#) [Blog](#)



### SERVICES



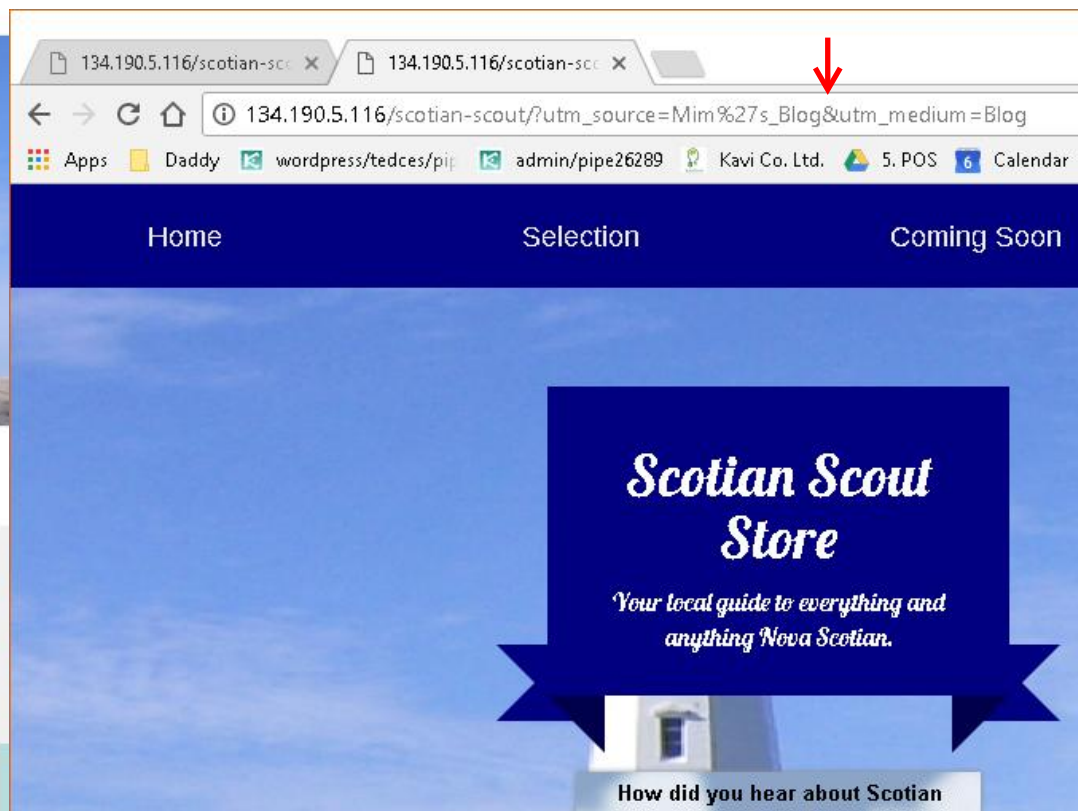
#### Books

Lorem ipsum dolor sit amet.

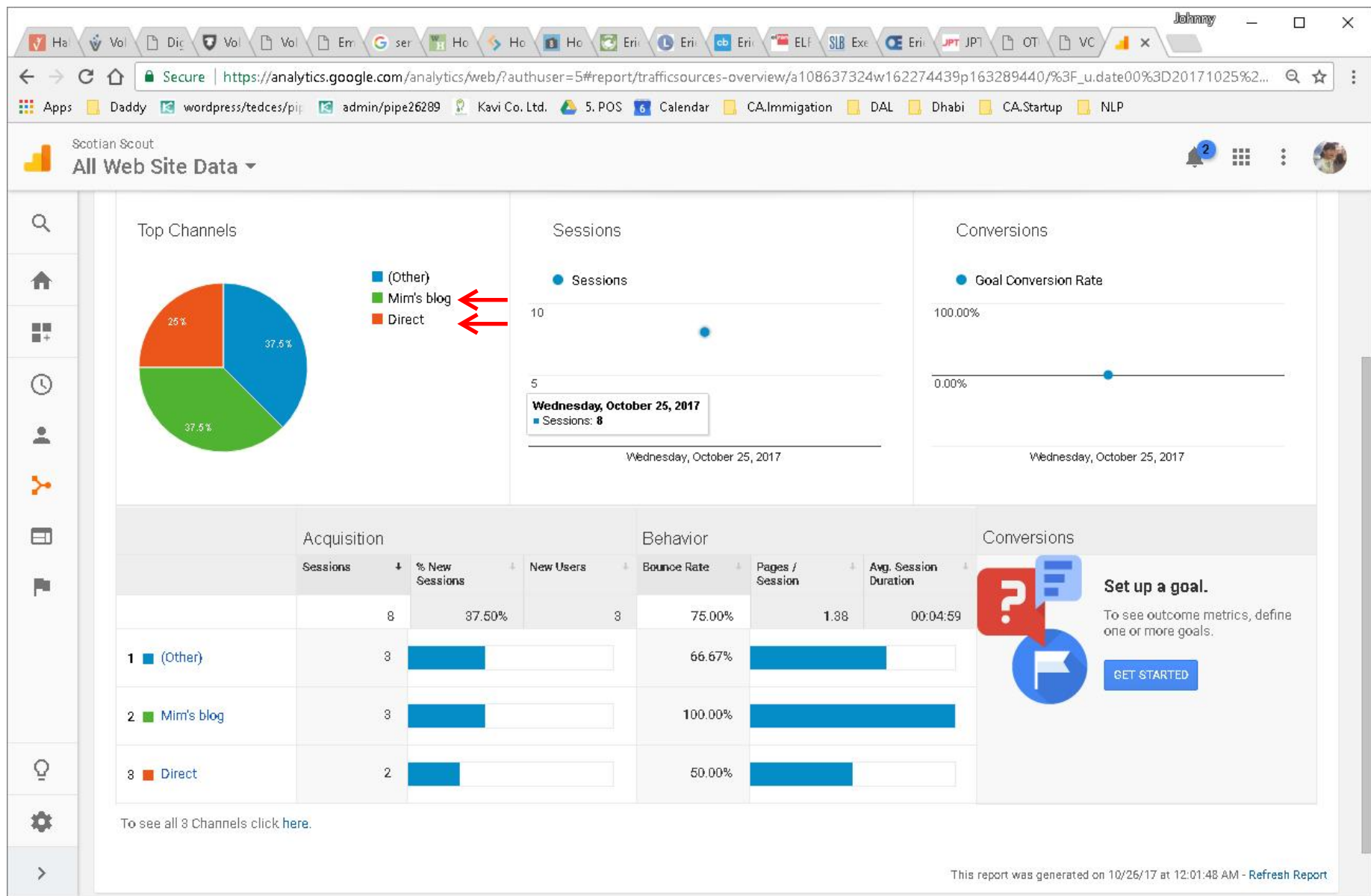


#### Services

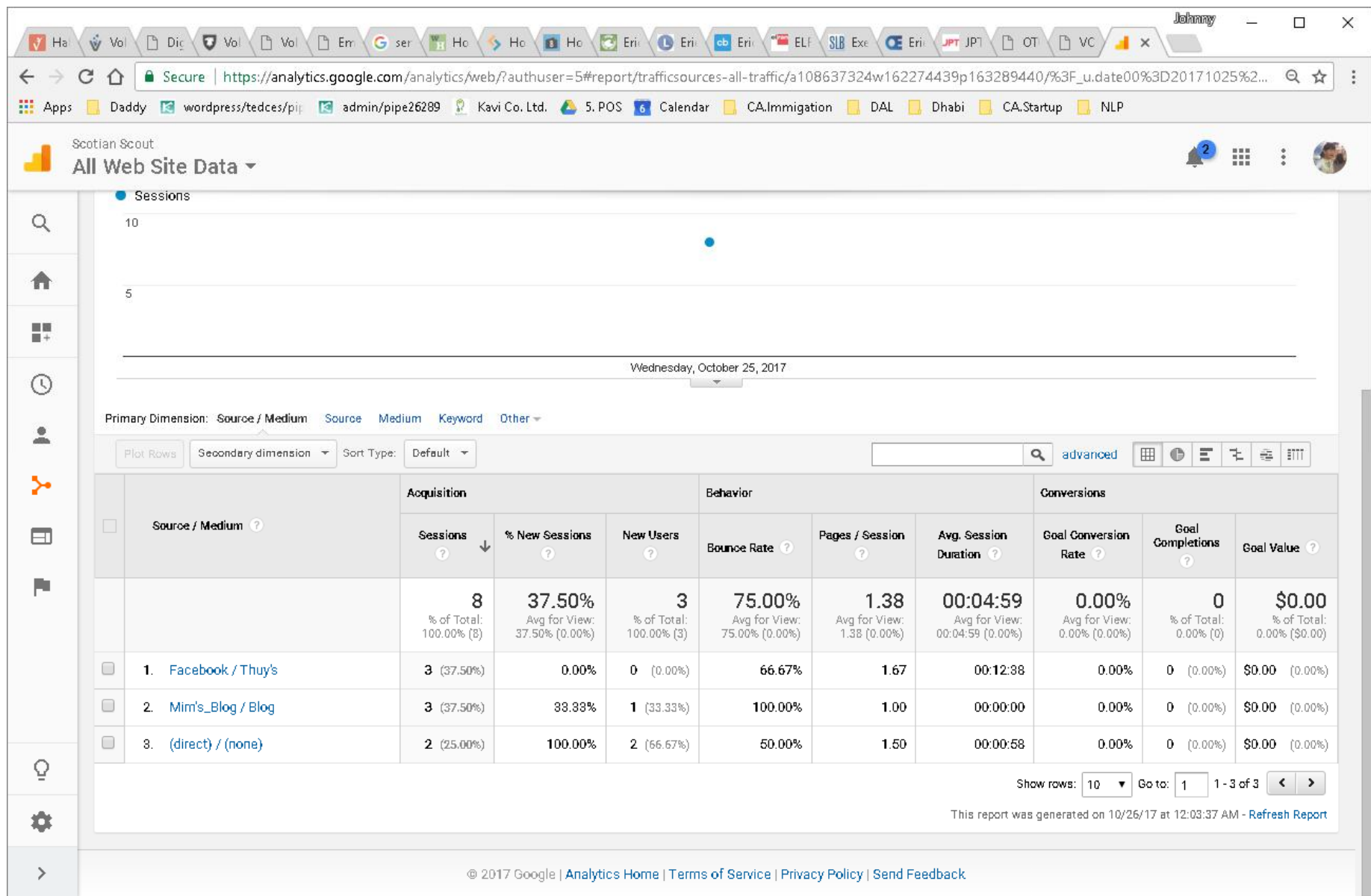
Donec pede justo, fringilla vel, nec, vulputate eget, arcu.



STEP 13 - Create Mim's blog with a link of **Our Store** to Scotian Scout, specifying UTM source and medium



Step 14 –Google Analytics Dashboard to find inbounds from Mim’s blogs versus from Direct / Facebook etc.



Step 14 –Google Analytics Dashboard to find inbounds from Mim’s blogs versus from Direct / Facebook etc.