

# Food & Beverage Sales Analysis Dashboard

Total Revenue

17.91M

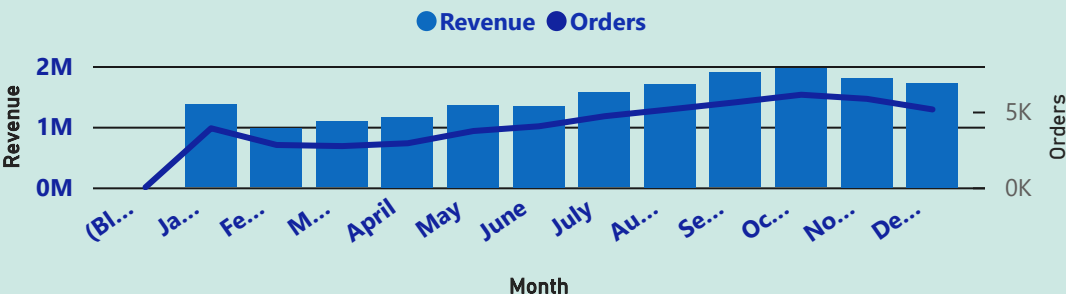
ATP

340.7

Total Orders

52.6K

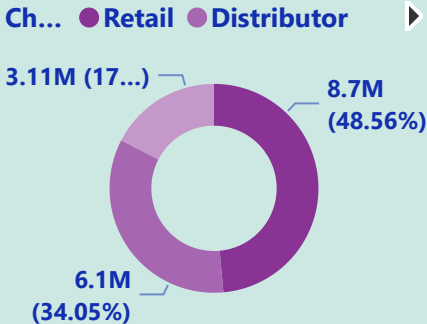
Revenue and Orders by Month



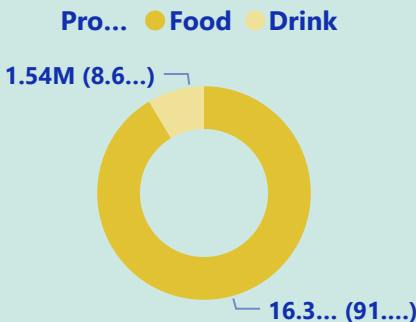
Revenue and Orders by Quarter



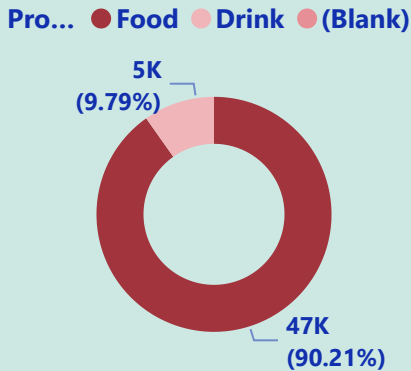
Revenue by Channel



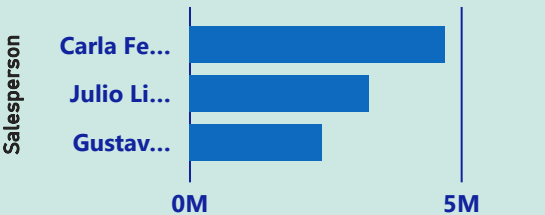
Revenue by ProductCategory



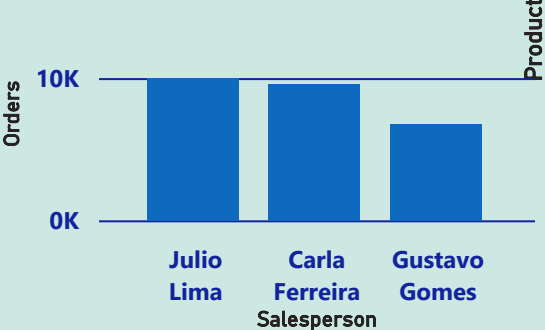
Orders by ProductCategory



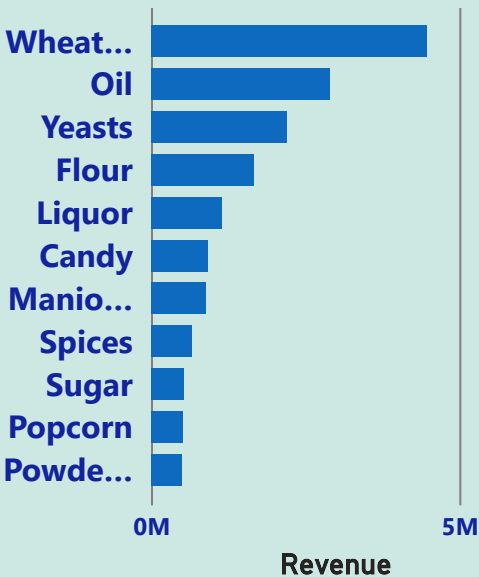
Revenue by Salesperson



Orders by Salesperson



Revenue by ProductGroup



Salesperson	Orders	ATP	Revenue
Carla Ferreira	9570	491.89	4,707,402.55
Julio Lima	10022	329.42	3,301,482.32
Gustavo Gomes	6790	360.40	2,447,136.24
Felipe Goncalves	6285	266.72	1,676,337.10
Leonardo Cardoso	5901	272.45	1,607,711.70
Isabella Sousa	1772	491.14	870,301.84
Kaua Araujo	2429	338.17	821,424.61
Mateus Costa	2767	283.79	785,240.57
Gustavo Barros	2497	265.99	664,172.30
Julia Silva	2973	219.33	652,072.53
Estevan Souza	1455	240.48	349,897.22
Julieta Gomes	99	263.17	26,053.51
Total	52560	340.74	17,909,232.49