

COVID-19 Dashboard (Continent)

by Josh Edwards

Continent Data

Country Data

Global Figures

8,042,792,231
Population

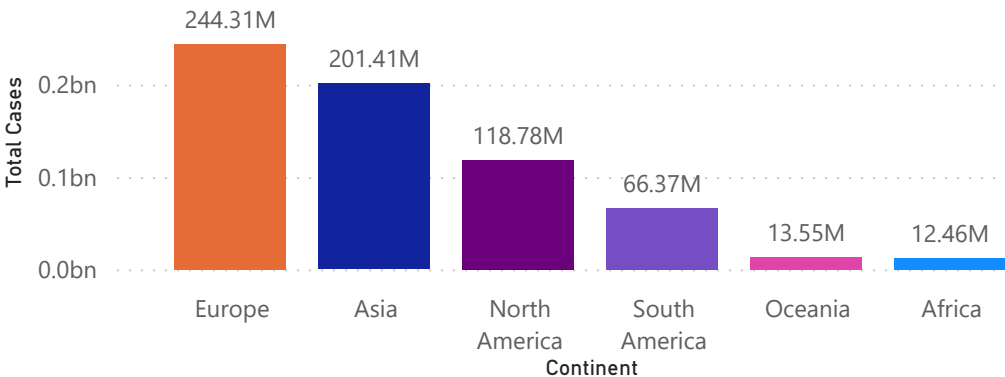
656,867,028
Total Cases

6,678,621
Total Deaths

8.17%
Infection Rate

1.02%
Mortality Rate

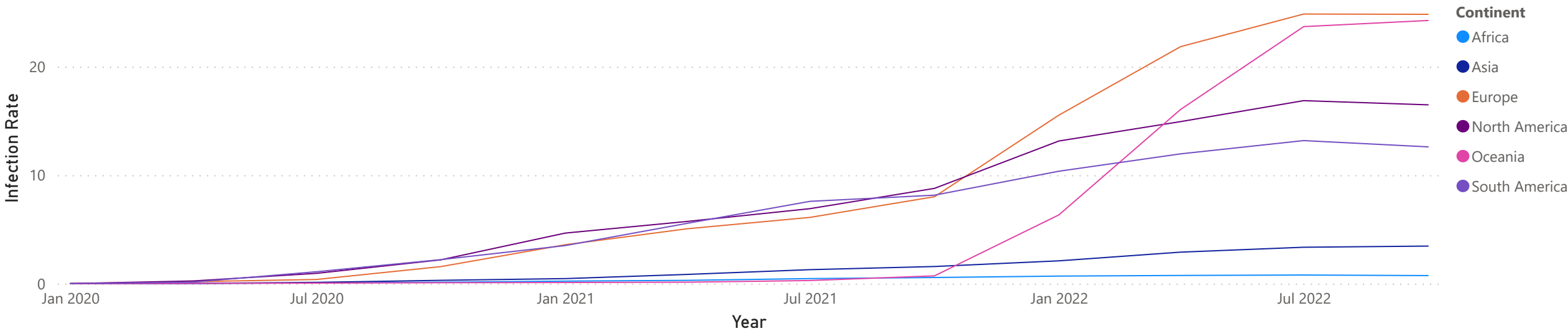
Total Cases by Continent



Total Cases by Continent

Continent	Population	TotalCases	TotalDeaths	Infection Rate	MortalityRate
Oceania	44,994,612	13,545,556	22,055	30.10%	0.16%
Europe	814,493,270	244,305,966	1,996,992	29.99%	0.82%
North America	599,517,573	118,779,252	1,549,094	19.81%	1.30%
South America	436,512,111	66,365,166	1,339,576	15.20%	2.02%
Asia	4,721,838,226	201,406,702	1,513,255	4.27%	0.75%
Africa	1,425,436,439	12,464,386	257,649	0.87%	2.07%

Percent Population Infected



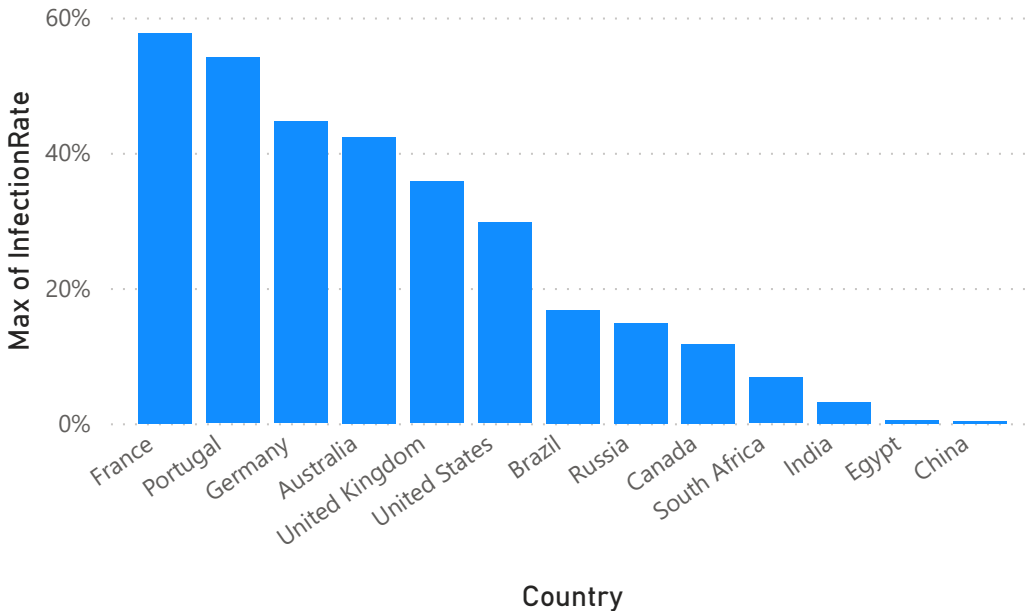
COVID-19 Dashboard (Continent)

by Josh Edwards

Continent Data

Country Data

Max of InfectionRate by Country



Country	Population	Total Cases	Total Deaths	Infection Rate	Mortality Rate
France	67,813,000	39,158,905	161,221	57.75%	0.41%
Portugal	10,270,857	5,554,058	25,714	54.08%	0.46%
Germany	83,369,840	37,211,951	160,768	44.63%	0.43%
Australia	26,177,410	11,077,191	16,940	42.32%	0.15%
United Kingdom	67,508,936	24,135,084	213,249	35.75%	0.88%
United States	338,289,856	100,371,552	1,090,204	29.67%	1.09%
Brazil	215,313,504	36,092,845	692,652	16.76%	1.92%
Russia	144,713,312	21,450,076	385,411	14.82%	1.80%
Canada	38,454,328	4,497,810	49,139	11.70%	1.09%
South Africa	59,893,884	4,048,047	102,568	6.76%	2.53%
India	1,417,173,120	44,678,330	530,693	3.15%	1.19%
Egypt	110,990,096	515,645	24,801	0.46%	4.81%
China	1,425,887,360	1,909,905	5,549	0.13%	0.29%

Total Cases by Country

