

Sales Analysis

Year
All

Sum of Revenue

85M

Month
All

Sub_Category

All

Country
All

Sum of Profit

32M

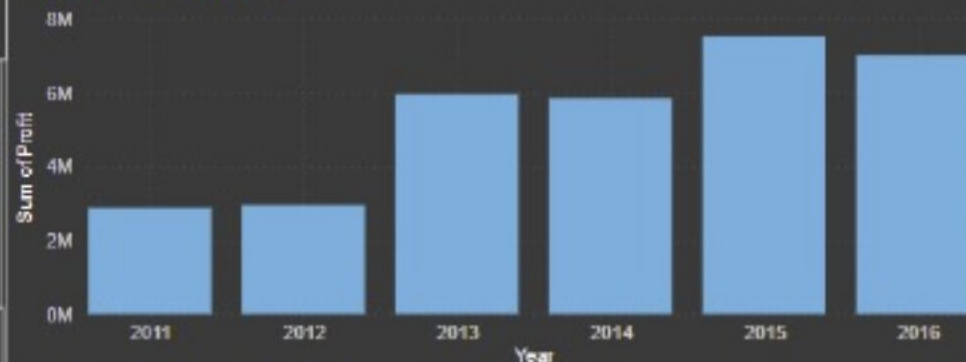
State
All

Product_Categ...
All

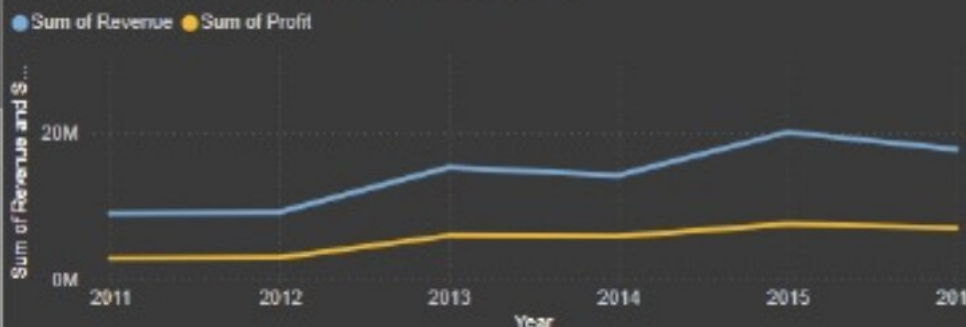
Sum of Cost

53M

Sum of Profit by Year

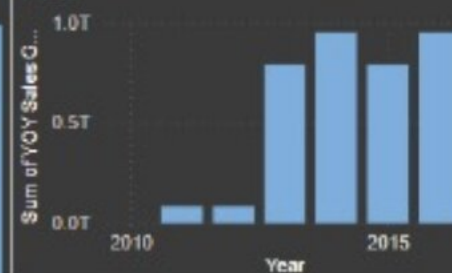


Sum of Revenue and Sum of Profit by Year

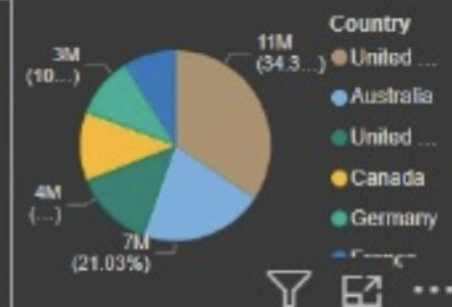


Product	Sum of Profit	Sum of Revenue	Sum of Cost	Sum of profit percent
All-Purpose Bike Stand	201064	342664	141600	6404
AWC Logo Cap	76008	549220	471212	7179
Bike Wash - Dissolver	116008	198745	82737	25396
Classic Vest, L	157319	268943	111624	4461
Classic Vest, M	161740	278764	117024	4484
Classic Vest, S	170581	289213	118632	4644
Fender Set - Mountain	749041	1245985	496944	60708
Half-Finger Gloves - L	168771	285008	116237	12452
Total	32221100	85271008	53049908	1207131

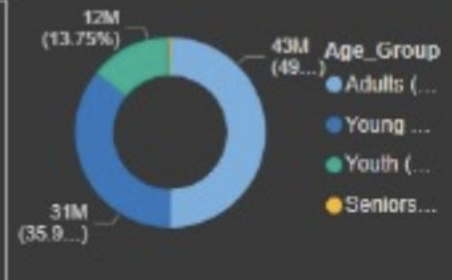
Sum of YOY Sales Growth by Year



Sum of Profit by Country



Sum of Revenue by Age_Group



Filters