

GLOBAL HEALTH EXPENDITURE

Select all

2018

2019

2020

LOWEST EXPENDITURE

Democratic Republic of the Congo

HIGHEST EXPENDITURE

Luxembourg

Average Annual Growth Rate of Health Expenditure

10.17%


Average Health Expenditure Per Capita

Country	Avg Expnd Per Capita
Afghanistan	0.00
Albania	0.56
Algeria	0.03
Andorra	201.74
Angola	0.02
Antigua and Barbuda	43.35
Total	0.15

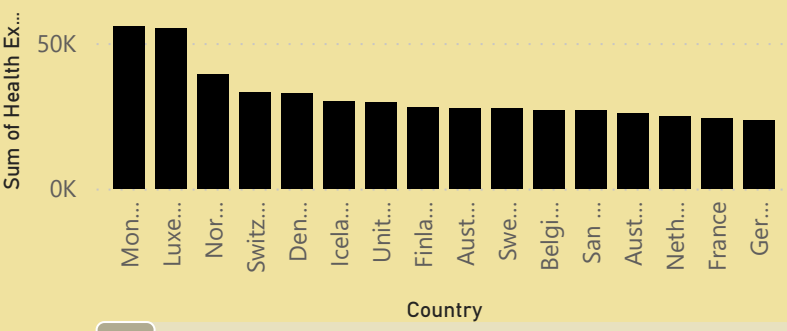
Percentage of Health Expenditure

Country	Expenditure_Percentage
Afghanistan	28.22%
Albania	30.19%
Algeria	37.56%
Andorra	38.15%
Angola	21.04%
Antigua and Barbuda	23.71%
Total	38.93%

Year-to-Year Percentage Change In Health Expenditure



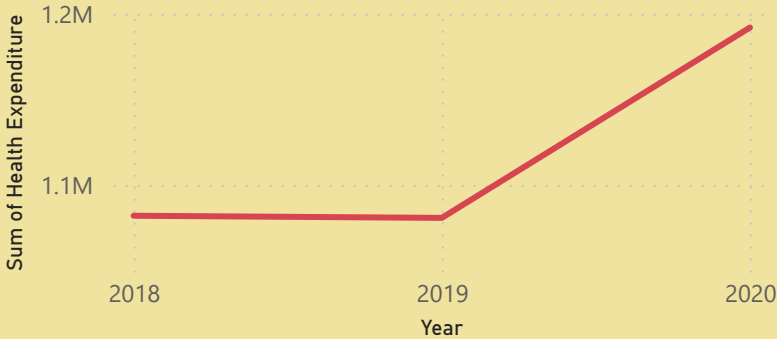
Health Expenditure Across Different Countries



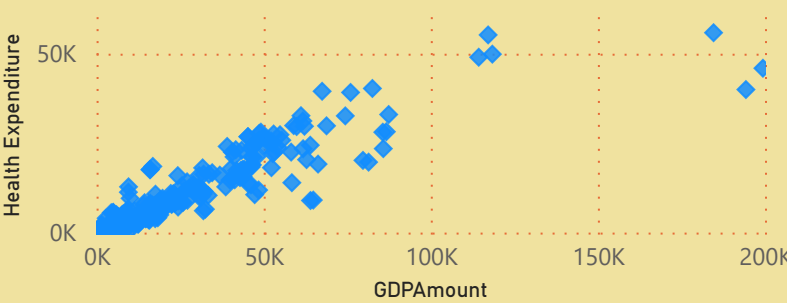
Health Expenditure Distribution Geographically



Trend of Health Expenditure by Year



Relationship Between Health Expenditure and GDP



SUMMARY:

At 1192096, 2020 had the highest Sum of Health Expenditure and was 10.30% higher than 2019, which had the lowest Sum of Health Expenditure at 1080762.

2020 had the highest Sum of Health Expenditure at 1192096, followed by 2018 at 1082020 and 2019 at 1080762.

2020 accounted for 35.53% of Sum of Health Expenditure.

2018 had 1082020 Sum of Health Expenditure, 2019 had 1080762,