

Summary

31-01-2018

31-03-2021

Case_Type

All

Specialty_Name

All

Average

Median

i

709K

lastest month wait list

640K

PY month wait list

Key Indicator - Patient Wait list (Average)

Top 5 Speciality

Paediatric Dermatology

167.89

Paediatric ENT

147.55

Paed Orthopaedic

114.50

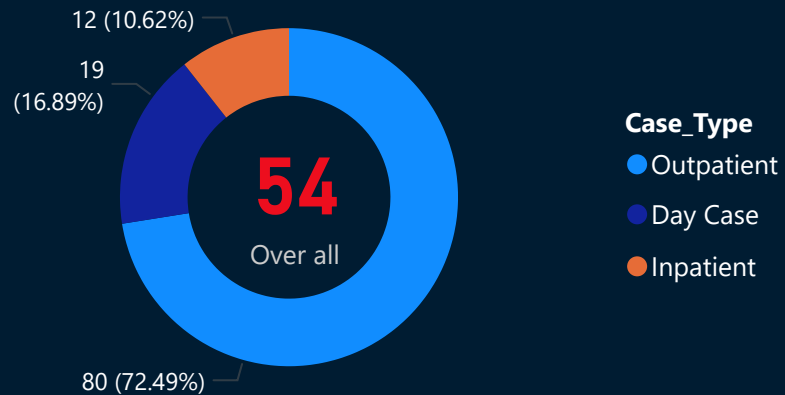
Accident & Emergency

111.19

Paed Cardiology

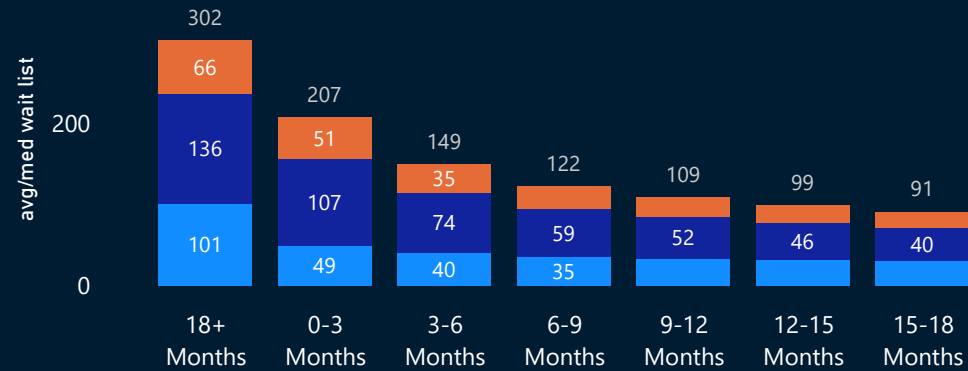
101.77

Case Type Split



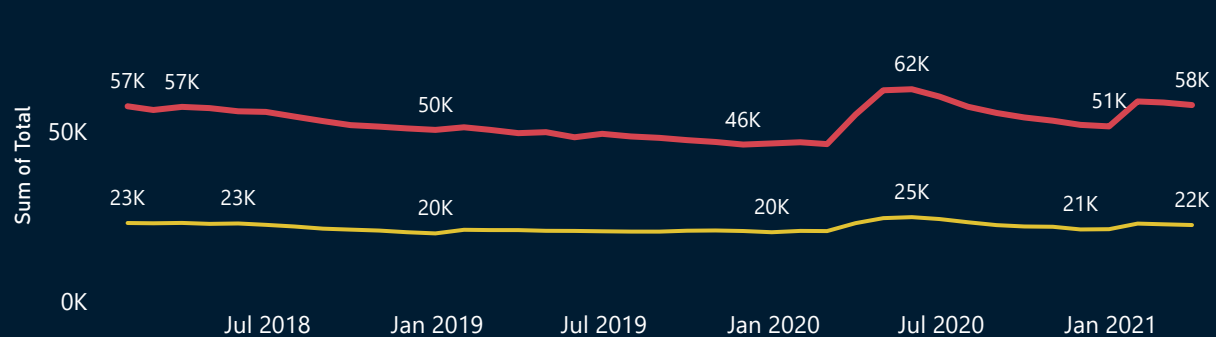
Time Band VS Age Profile

Age_Profile ● 0-15 ● 16-64 ● 65+



Monthly Trend Analysis - Day Case / Inpatient VS Outpatient

● Day Case ● Inpatient




Detailed View

Filter Criteria

31-01-2018



31-03-2021



Case_Type



All



Specialty_Name



All



Age_Profile



All



Time_Bands



All



Detailed Grid View



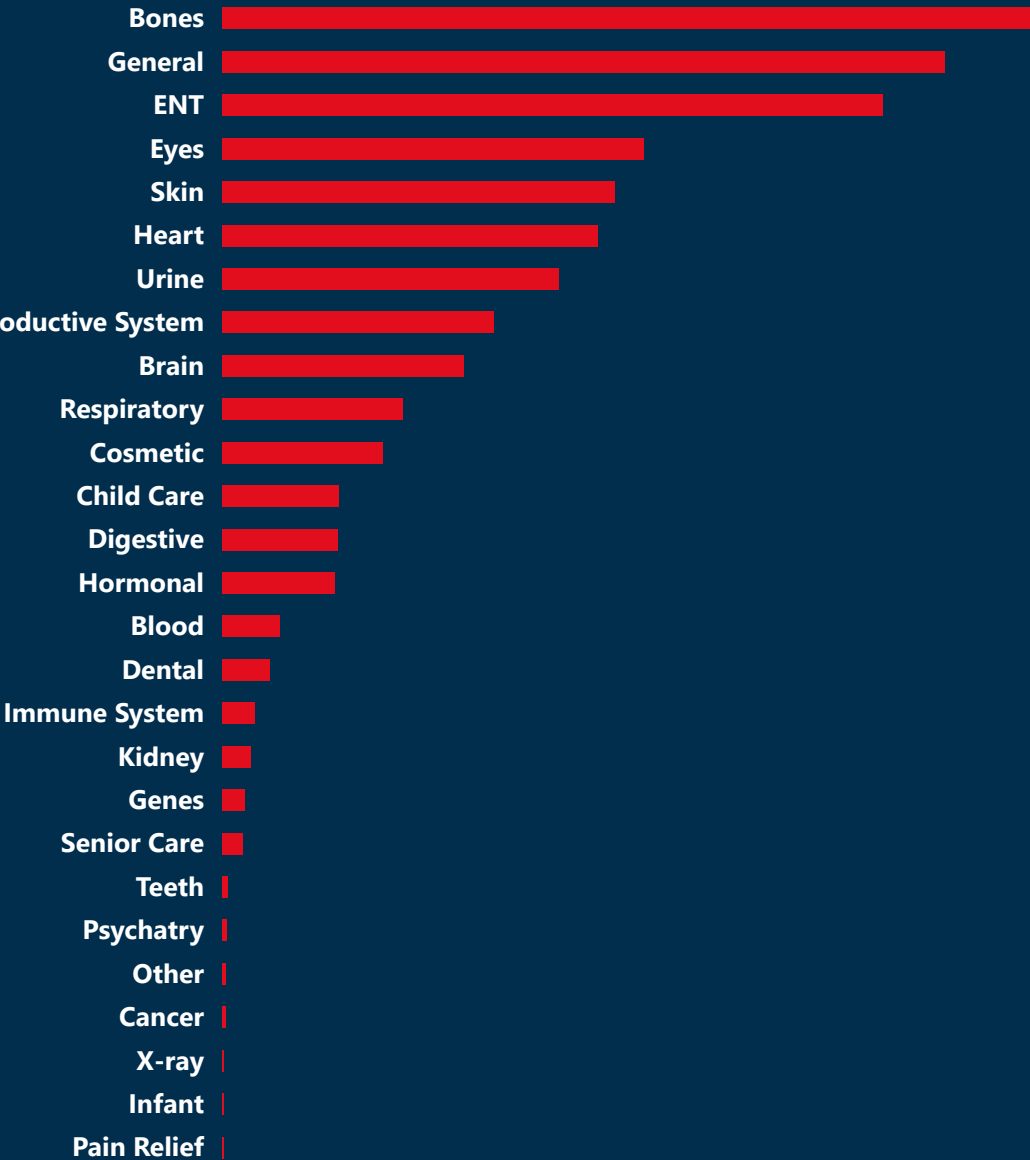
Archive_Date	Day Case	Inpatient	Outpatient	Total
31 January 2018	57267	22937	502482	582686
Anaesthetics	204		1949	2153
0-15			18	18
0-3 Months			5	5
12-15 Months			1	1
15-18 Months			1	1
3-6 Months			3	3
6-9 Months			3	3
9-12 Months			5	5
16-64	157		1458	1615
0-3 Months	57		442	499
12-15 Months			74	74
15-18 Months			73	73
18+ Months			419	419
3-6 Months	51		195	246
6-9 Months	43		150	193
9-12 Months	6		105	111
65+	47		473	520
0-3 Months	14		144	158
12-15 Months			16	16
15-18 Months			23	23
18+ Months			151	151
3-6 Months	15		64	79
Total	2059882	845348	21735739	24640969

Sum of Total

25M

Speciality Group Breakup (Total Wail list)

Speciality Group



0M 1M 2M 3M 4M