

Financial Performance Dashboard

1.13M

Total Unit Sold

16.89M

Total Profit

118.73M

Total Sales

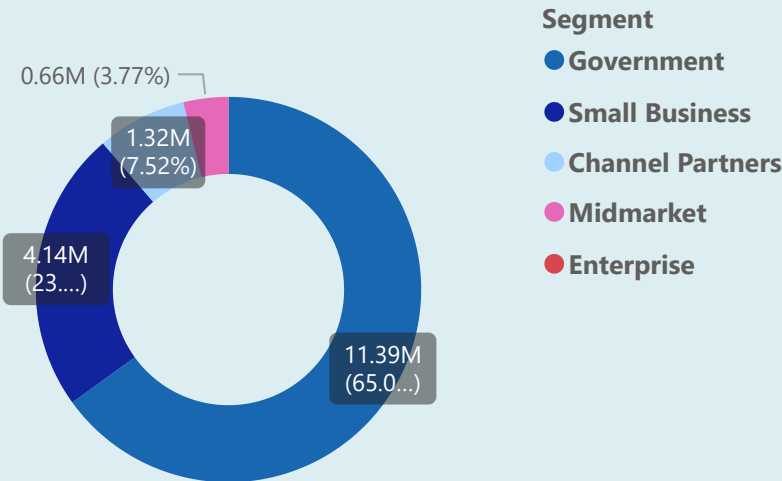
Paseo

Top sales Product

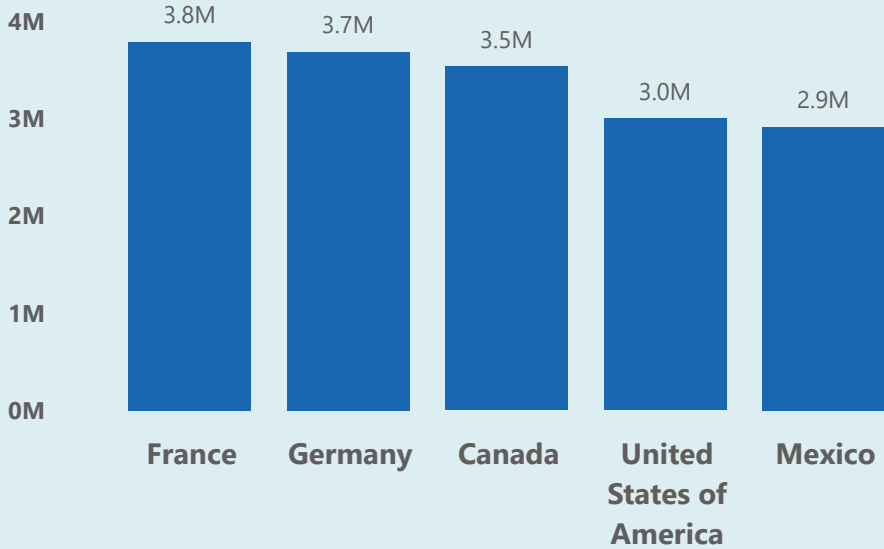
Segment, Product

- Channel Partners
- Enterprise
- Government
- Midmarket
- Small Business

Profit by Segment



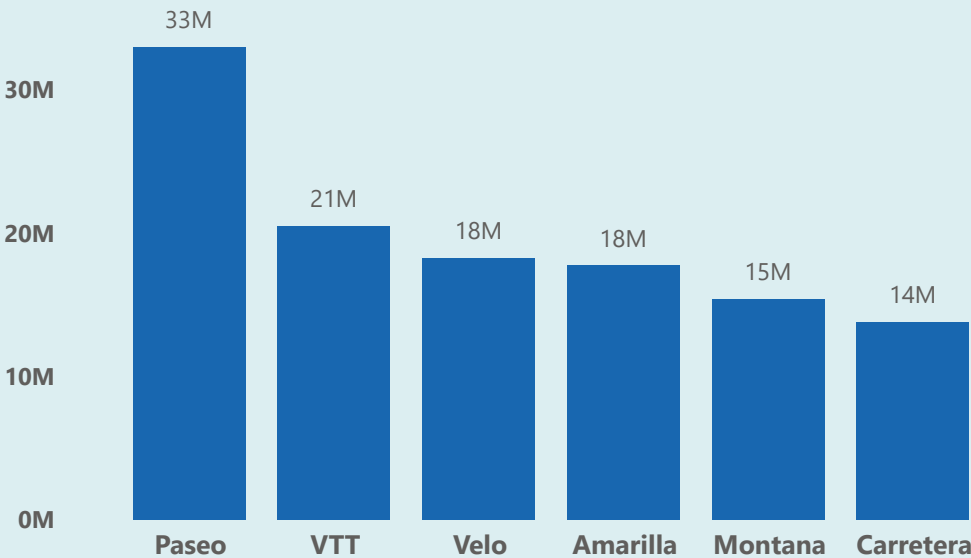
Profit by Country



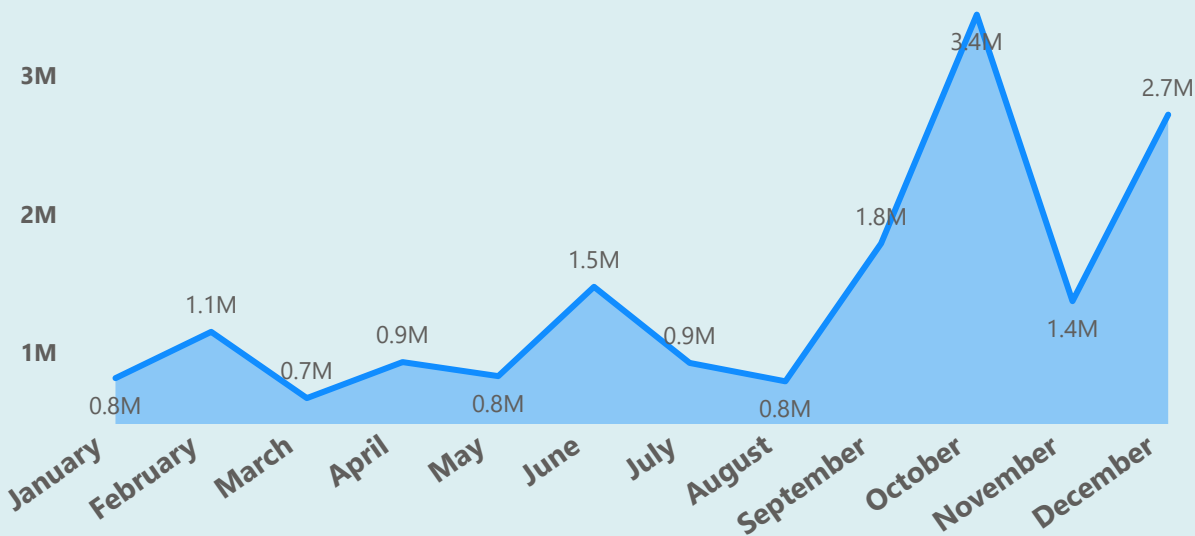
Sales by Segment

Channel Partners	Enterprise	Government	Midmarket	Small Business
1.80M	19.61M	52.50M	2.38M	42.43M

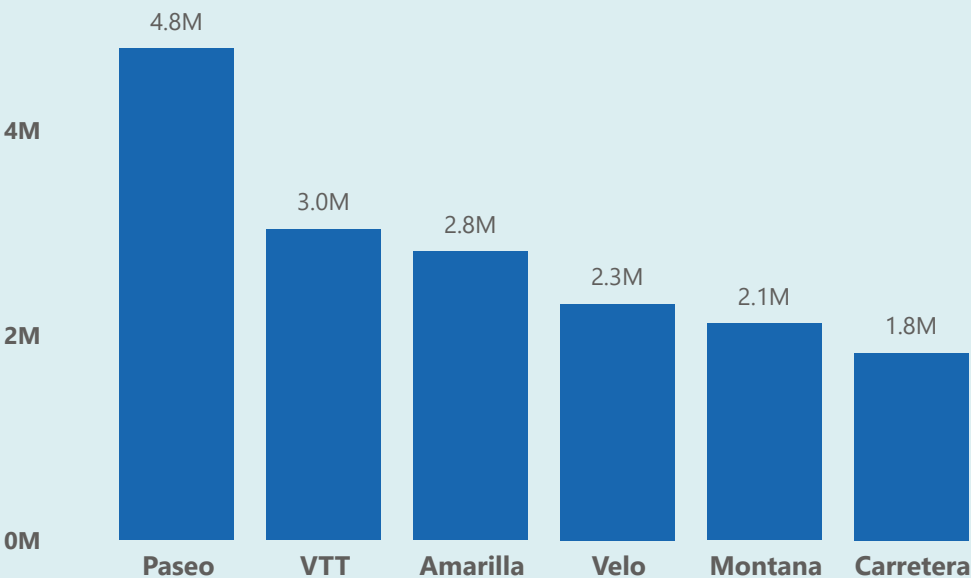
Sales by Product



Profit by Month



Profit by Product



Product	Units Sold	Sales	Profit
VTT	1,68,783.00	2,05,11,921.02	30,34,608.02
Velo	1,62,424.50	1,82,50,059.47	23,05,992.47
Paseo	3,38,239.50	3,30,11,143.95	47,97,437.94
Montana	1,54,198.00	1,53,90,801.88	21,14,754.88
Carretera	1,46,846.00	1,38,15,307.89	18,26,804.89
Amarilla	1,55,315.00	1,77,47,116.06	28,14,104.05
Total	11,25,806.00	11,87,26,350.27	1,68,93,702.25