

Opportunity Analysis Report- Opportunity Overview

Total Revenue

\$397M

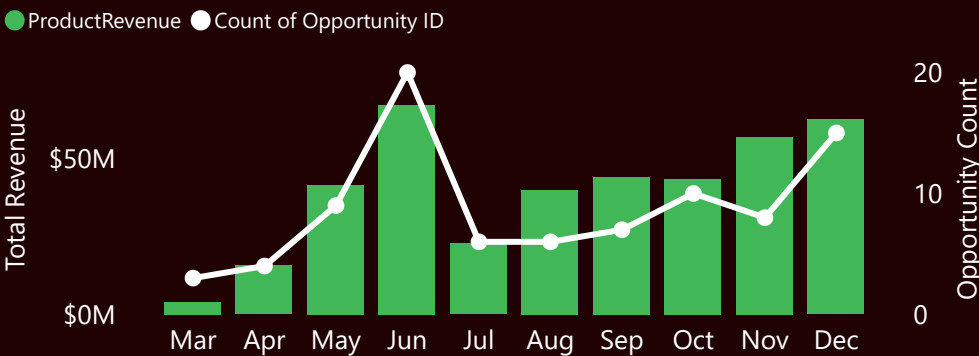
Opportunity Count

88

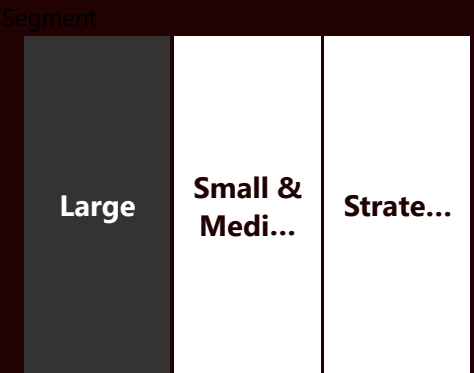
Hide some Visual

Show the Visual

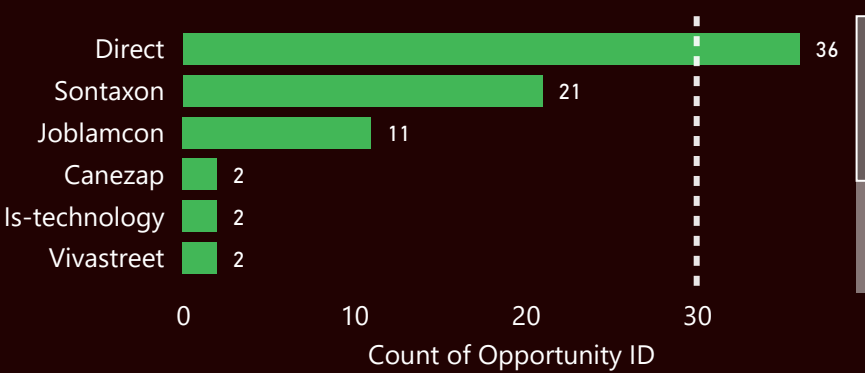
Product Revenue Vs Opportunity Count



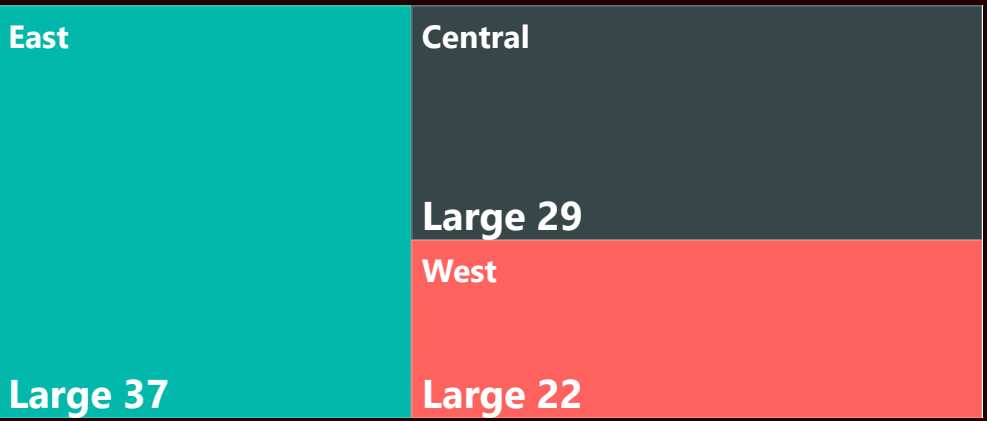
Sales Stage



Opportunity Count by Top10 Part...



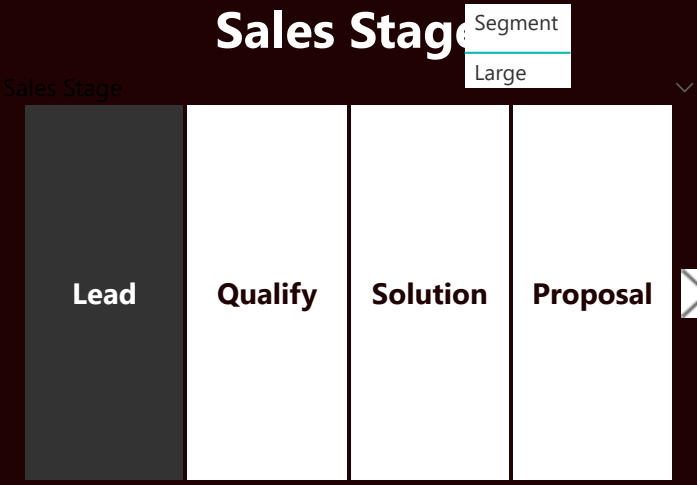
Count of Opportunity ID by Region an...



Opportunity by Sales Stage



Sales Stage

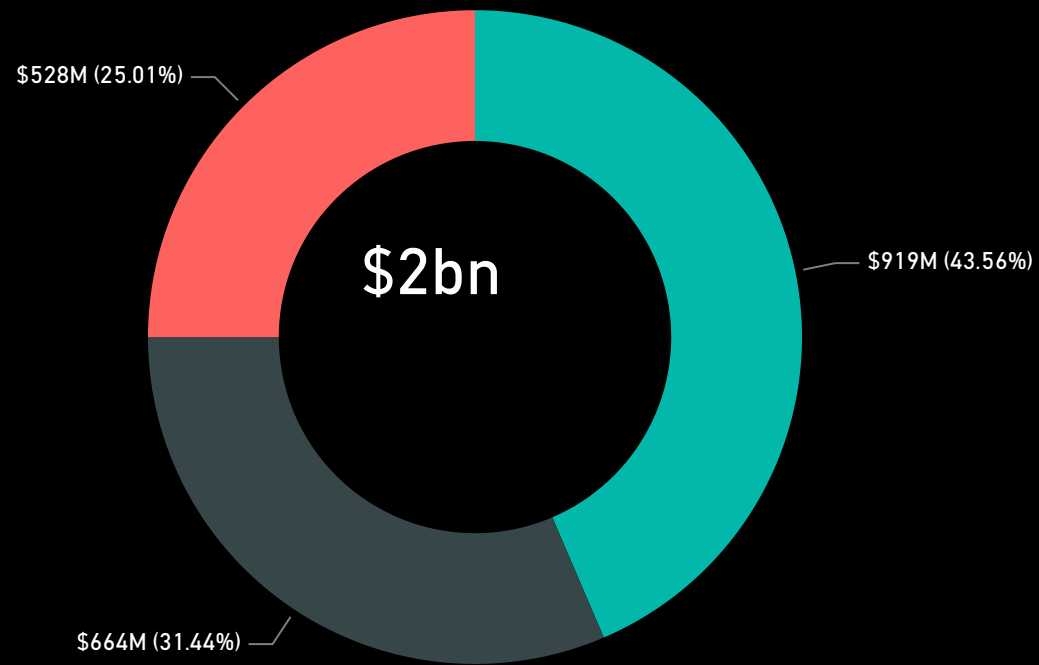


Opportunity Analysis Report- Opportunity Overview

Opportunity Size	Partner	Revenue	Average of ProductRevenue
[-] Large	[+] mediaphase	\$11,888,801	\$11,888,801
	[+] Konktom	\$11,678,946	\$11,678,946
	[+] Flexzim	\$11,473,089	\$11,473,089
	[+] Bamgreen	\$11,303,295	\$11,303,295
	[+] Duo-tech	\$11,288,775	\$11,288,775
	[+] Drillelectronics	\$11,028,079	\$11,028,079
	[+] Dentojob	\$10,984,574	\$10,984,574
	[+] Indiity	\$10,875,494	\$10,875,494
	[+] Dantech	\$10,021,946	\$10,021,946
	[+] biglax	\$9,927,599	\$9,927,599
	[+] Fincom	\$9,768,746	\$9,768,746
	[+] Rank-com	\$9,222,310	\$9,222,310
	[+] Konkdom	\$18,211,112	\$9,105,556
	[+] Movestreet	\$9,071,841	\$9,071,841
	[+] Zaamphase	\$9,067,368	\$9,067,368
	[+] Overhigh	\$8,880,021	\$8,880,021
	[+] quotechi	\$17,660,158	\$8,830,079

Revenue By Segment

Segment ● Strategic ● Large ● Small & Medium



Way to Pie

show table