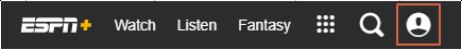
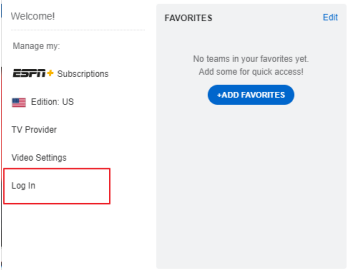
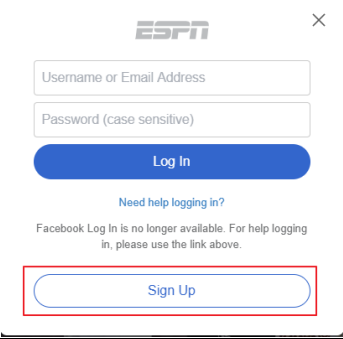
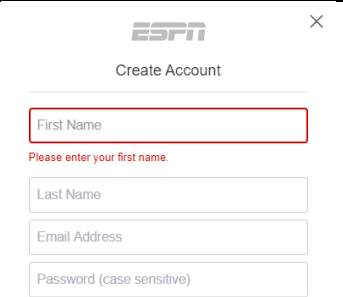
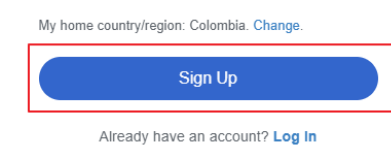

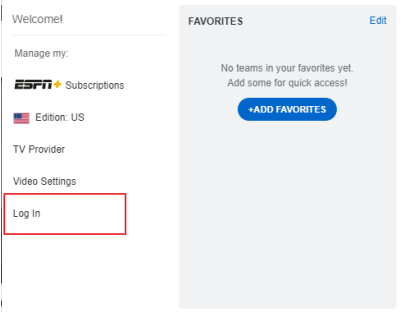
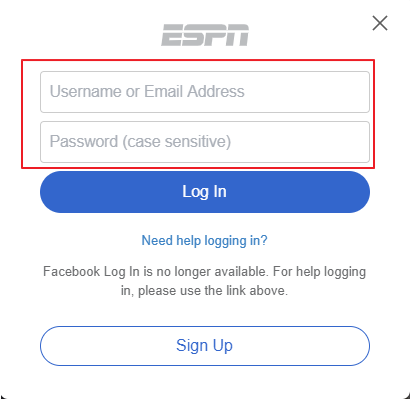
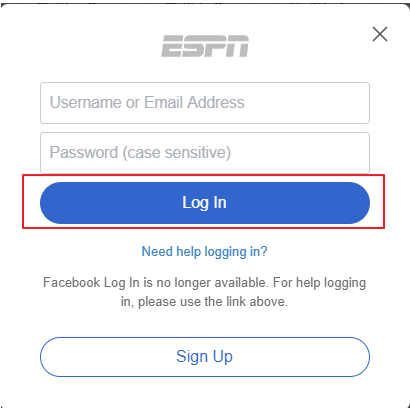
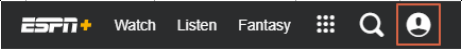
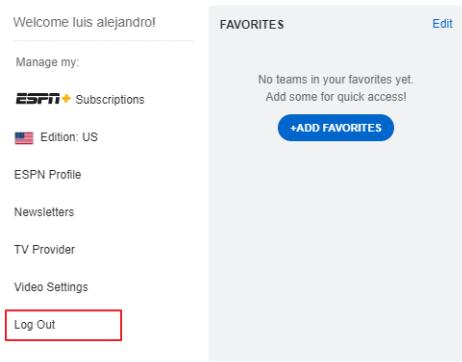


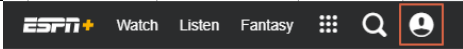
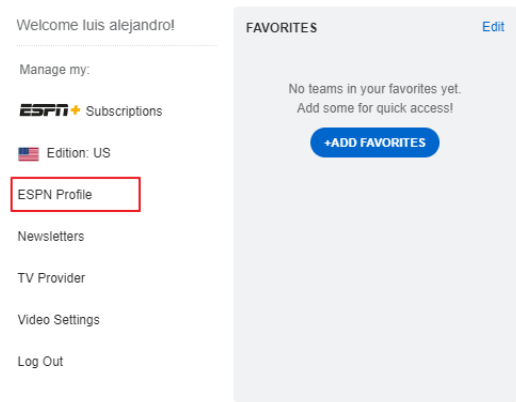
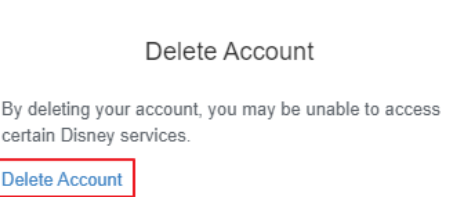
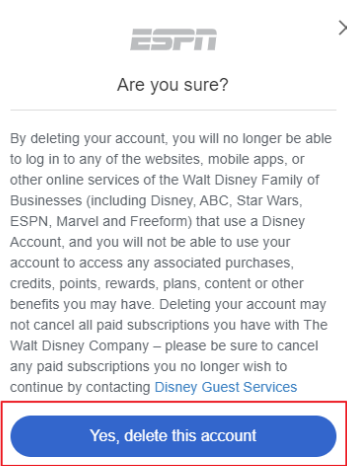
STEPS TO CREATE AN ESPN ACCOUNT

Steps	Image	Action	Selector
1. Go to https://www.espn.com/?src=com	-	-	-
2. Go to the navbar global-nav		click on	user icon id: global-user-trigger
3. Within the container global-user		click on	Log In option css: #global-user-trigger + .global-user > .global-user-container > .account-management [tref="/members/v3_1/login"]
4. Once the pop up did-ui-view opens		click on	Sign up button css: [ng-click="vm.createAccount()"]
5. Once the second PopUp did-ui-view opens		Enter text	First Name css: [name=firstName] Last Name css: [name=lastName] First Name css: [name=email] First Name css: [name=newPassword]
6. Create the Account		Click on	Sign Up button css: div.btn-group

STEPS TO LOG IN			
Steps	Image	Action	Selector
1. Go to https://www.espn.com/?src=com	-	-	-
2. Go to the navbar global-nav		click on	user icon id: <code>global-user-trigger</code>
3. Within the container global-user		click on	Log In option css: <code>#global-user-trigger + .global-user > .global-user-container > .account-management [tref="/members/v3_1/login"]</code>
4. Once the pop up did-ui-view opens		Enter text	Username css: <code>[ng-model="vm.username"]</code> Password css: <code>[ng-model="vm.password"]</code>
5. Log In		Click on	Log In button css: <code>[ng-click="vm.submitLogin()"]</code>

STEPS TO LOG OUT			
Steps	Image	Action	Selector
1. Go to the navbar <code>global-nav</code>		click on	user icon id: <code>global-user-trigger</code>
2. Within the container <code>global-user</code>		click on	Log Out option css: <code>#global-user-trigger + .global-user > .global-user-container > .account-management [class="small"]</code>

STEPS TO DELETE THE ESPN ACCOUNT

Steps	Image	Action	Selector
1. Go to the navbar global-nav		click on	user icon id: <code>global-user-trigger</code>
2. Within the container global-user		click on	ESPN Profile option css: <code>#global-user-trigger + .global-user > .global-user-container > .account-management [tref="/members/v3_1/modifyAccount"]</code>
3. Once the pop up did-ui-view opens, scroll down until Delete Account		Click on	Delete Account Id: <code>cancel-account</code>
4. Once the second pop up did-ui-view opens		Click On	Yes, delete this account Css: <code>[ng-click="vm.confirm()"]</code>