

Credit Card Transaction Report

Revenue

57M

Total_Intreest

8.0M

Amount

46M

Count

667K

week_start_date

All

card_category



Sum of total_trans_amt

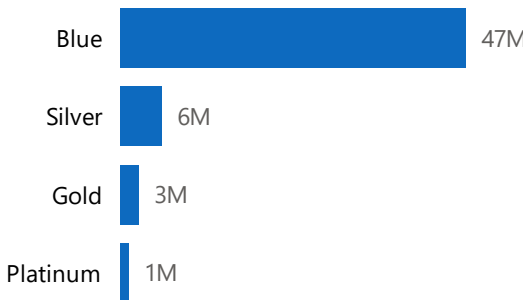
Sum of Revenue

Blue	37840749	47188612
Silver	4647596	5659109
Gold	2091362	2533682
Platinum	953314	1135608
Total	45533021	56517011

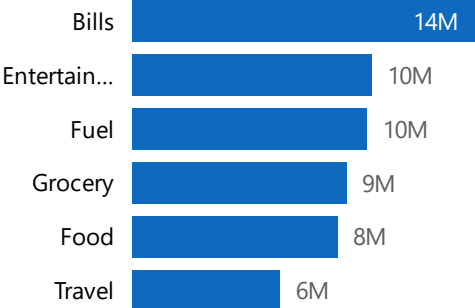
Revenue by chip use



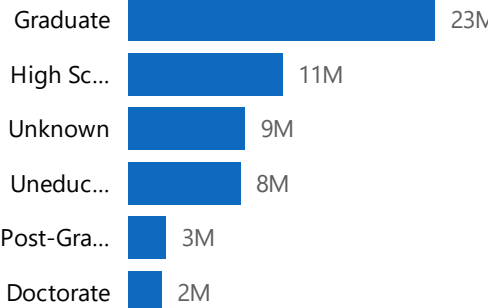
Revenue by Card Use



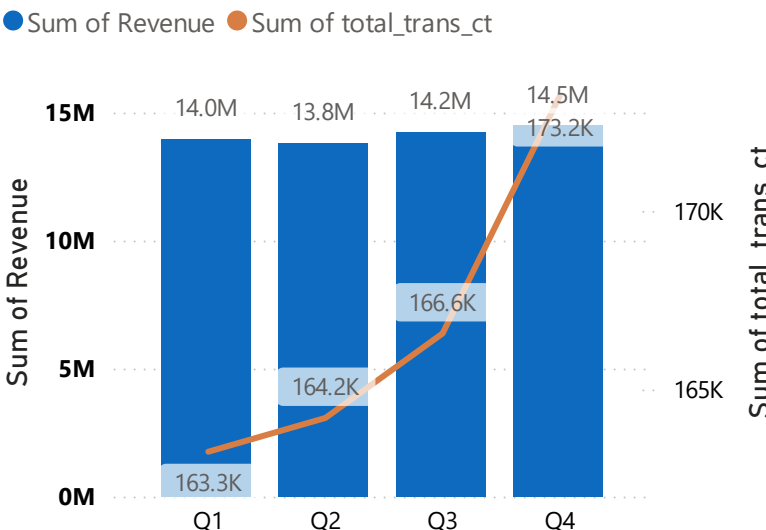
Revenue by Expenditure Type



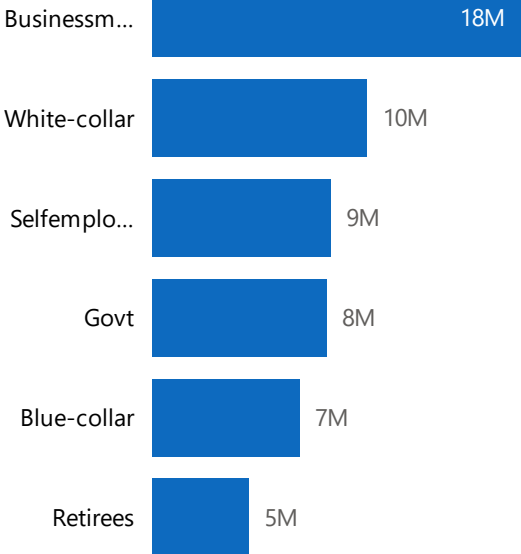
Revenue by Education Level



Quarterly Analysis of Revenue and Transaction Counts



Revenue by Customer



Credit Card Customer Report

Revenue
57M

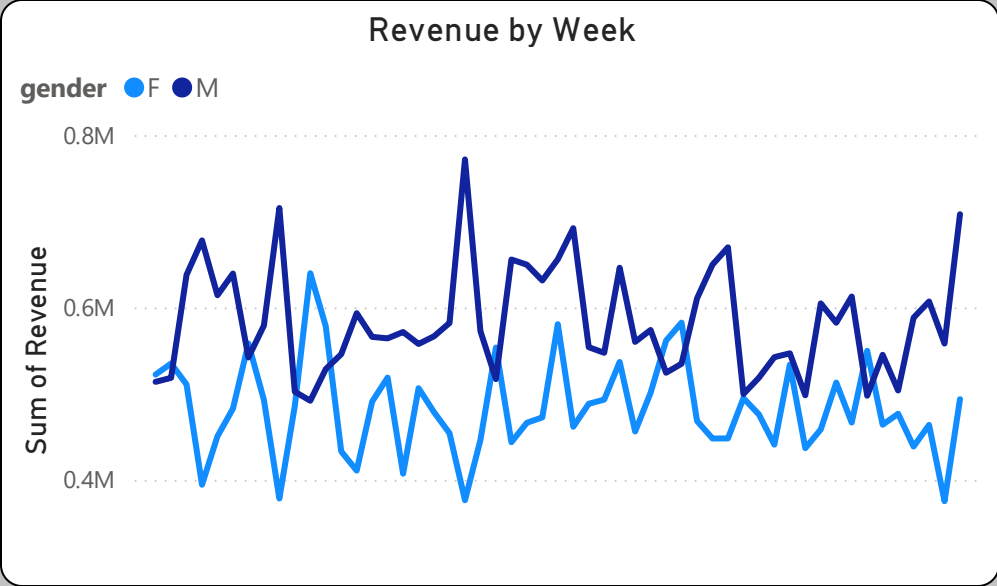
Total_Intreest
8.0M

Amount
588M

CSS
3.19

week_start_date

All



customer_job	Sum of Revenue	Sum of income	Sum of interest_earned
Retirees	4617448	49619308	641,692.22
Blue-collar	7040606	73516911	967,751.42
Selfemployee	8542826	77659931	1,141,510.40
Govt	8335534	90834727	1,182,230.84
White-collar	10283124	105618475	1,464,690.92
Businessman	17697472	190350431	2,584,604.01
Total	56517011	587599783	7,982,479.81

Q4

Q3

Q2

Q1

Low

Med

High

Gold

Silver

Blue

Platin...

M

F

31M

26M

