

This document is an explanation about the web project **HOBBIES**

FORM1

This form displayed below is used to authenticate returning users and on successful authentication take them to their individual home page

USERNAME	<input type="text" value="atmgtm"/>	VALID
PASSWORD	<input type="password"/>	less than 5 characters
<input type="button" value="SUBMIT"/>		

FORM2

This form is used to add new (first time) users to the MYSQL databse.

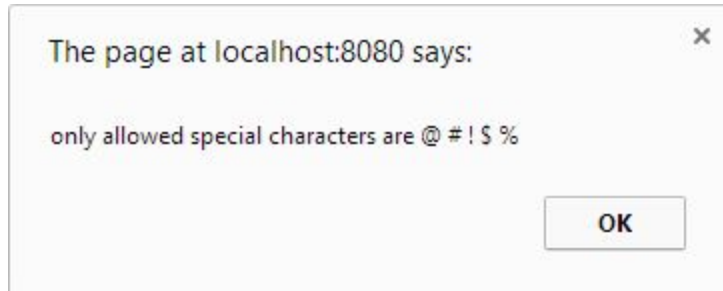
IF you do not have a login already please fill up this form to sign up

USERNAME	<input type="text" value="TY*()"/>	CHECK SPECIAL CHARACTERS			
PASSWORD	<input type="password" value="....."/>	VALID			
ReEnter PASSWORD	<input type="password" value="....."/>	passwords do not match			
NAME	<input type="text"/>	ENTER NAME			
DOB YEAR	<input type="text" value="1930"/>	MONTH	<input type="text" value="JANUARY"/>	DATE	<input type="text" value="1"/>
GENDER MALE <input checked="" type="radio"/> FEMALE <input type="radio"/>					
HOBBIES					
FISHING <input checked="" type="checkbox"/>					
SWIMMING <input type="checkbox"/>					
OTHERS <input type="checkbox"/>					
<input type="button" value="SIGN UP"/>					

JAVASCRIPT VALIDATIONS

I have primarily added java validations to verify the contents on the form.

I have included regular expression matching so as to allow only a subset of the special characters as input.



Possible Scenarios

1. Successful Login from form 1 or form 2

The servlet redirects them to their user page.

WELCOME arjun,

USERNAME: arjun123

NAME arjun

DOB 1991 JULY 20

YOU ARE MALE

YOU LIKE FISHING

YOU LIKE SWIMMING

NOT BIG FAN OF OTHER HOBBIES

Logout

2. Unsuccessful login from form 1

The servlet redirects control to the home page and displays an error message.

USERNAME

PASSWORD

SUBMIT

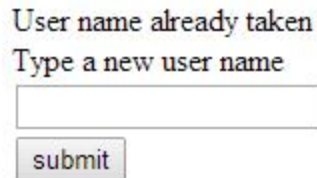
YOUR LOGIN CREDENTIALS ARE WRONG

Please RE-TYPE YOUR USER-NAME AND PASS-WORD.

or CREATE A NEW ACCOUNT IF YOU DONT HAVE ONE.

3.Unsuccessful creation of account due to already existing user-name in form2 (user name already taken)

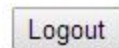
The servlet stores the other entered details in the form and ask the user only to re-enter the user name.



User name already taken
Type a new user name

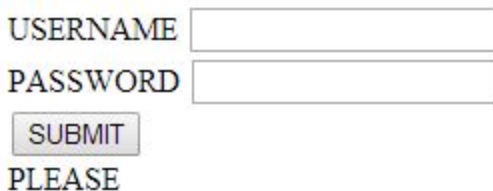
4.Logout button

The logout button invalidates the session and redirects the user to the homepage.



5.Unauthenticated user pasting url into browser

User is redirected to homepage with a warning message.



USERNAME
PASSWORD

PLEASE

VALIDATE YOURSELF WITH YOUR LOGIN CREDENTIALS
or CREATE A NEW ACCOUNT IF YOU DONT HAVE ONE

PROJECT JSP PAGES

- 1.content.jsp - view for form1 and form2.
- 2.home_page_formatting - view for the home page.
- 3.header.jsp - view for the "Welcome to HOBBIES" page.
- 4.redirect-content.jsp - view for failed login attempt.
- 5.user_not_validated.jsp- view for user trying to paste url into web browser without authentication.

SERVLETS

- 1.Form1-action for form1.
- 2.Form2-action for form2.
- 3.Form3-action for invalid form2,redirected from form2.

Java Classes

1.MYSQL_JDBC - used for JDBC connectivity to MYSQL server.

THANKS,
Arjun.