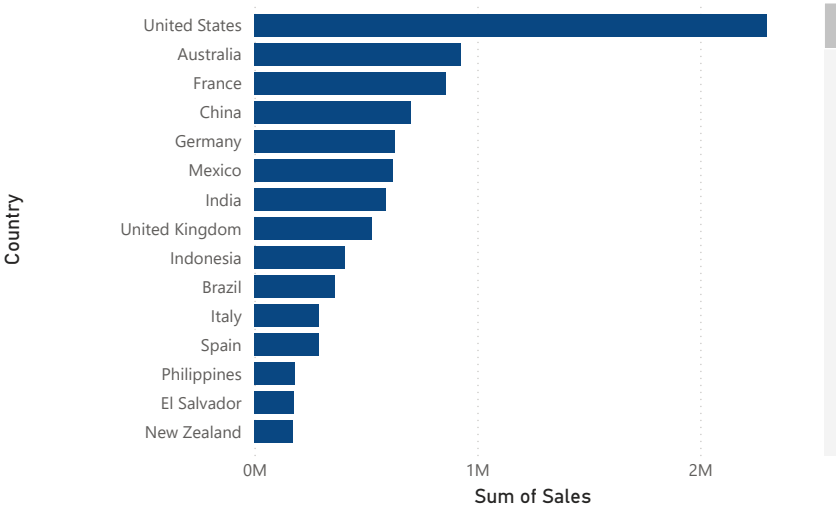


sales by country report

Sum of Sales by Country



Sum of Sales by Country



Country	Sum of Sales
Zimbabwe	3,765.11
Zambia	26,035.50
Yemen	2,465.71
Vietnam	65,800.20
Venezuela	26,587.83
Uzbekistan	7,329.87
Uruguay	9,712.54
United States	22,97,200.86
United Kingdom	5,28,576.30
United Arab Emirates	744.12
Ukraine	86,857.17
Uganda	1,621.94
Turkmenistan	2,027.06
Turkey	1,08,507.95
Total	1,26,42,501.91

12.64M

Sum of Sales

Year

Select all

2011

2012

2013

2014



sales by region report



- Year
- Select all
- 2011
- 2012
- 2013
- 2014

13

Count of Region

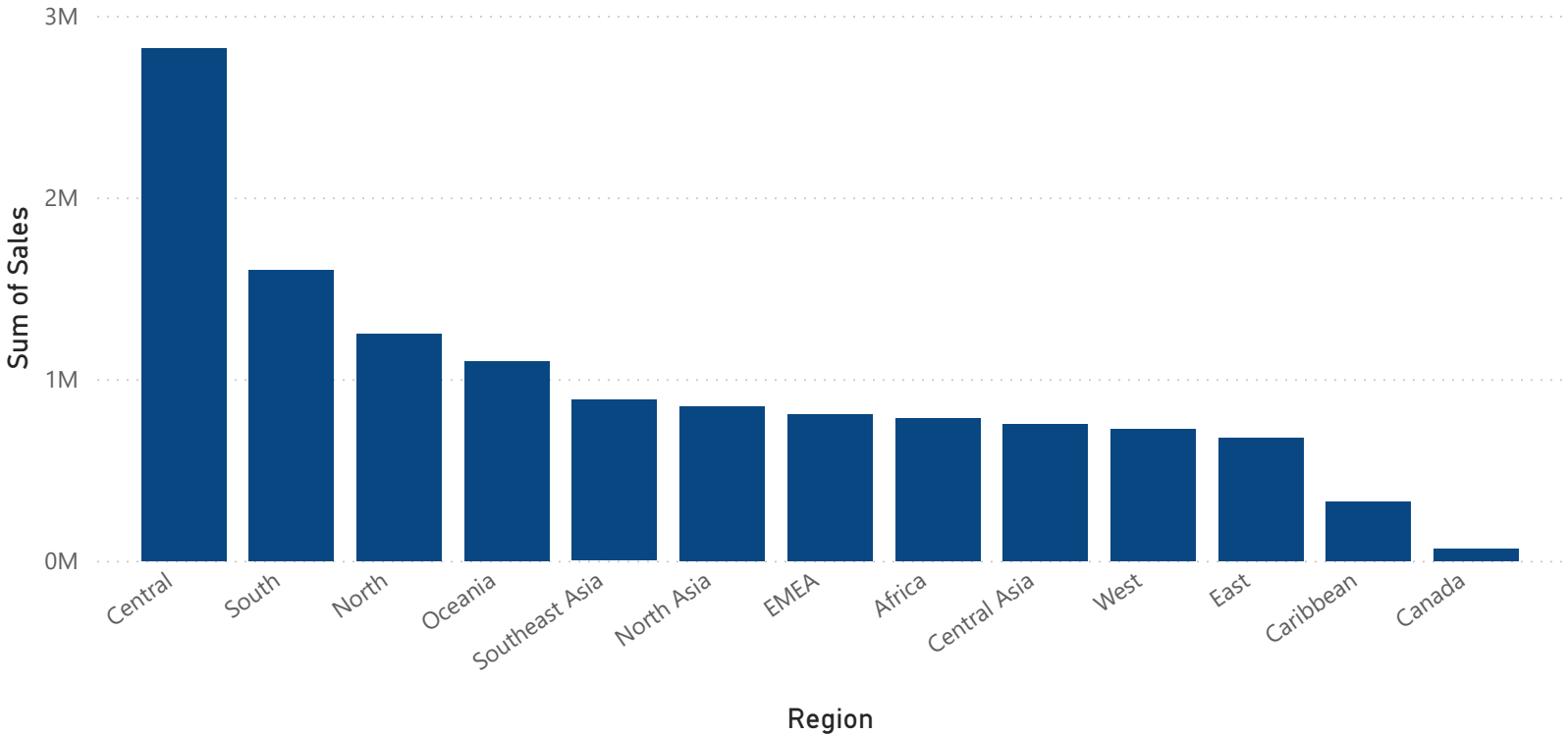
12.64M

Sum of Sales

1.47M

Sum of Profit

Sum of Sales by Region



Region	Sum of Sales
Africa	7,83,773.21
Canada	66,928.17
Caribbean	3,24,280.86
Central	28,22,302.52
Central Asia	7,52,826.57
East	6,78,781.24
EMEA	8,06,161.31
North	12,48,165.60
North Asia	8,48,309.78
Oceania	11,00,184.61
South	16,00,907.04
Southeast Asia	8,84,423.17
West	7,25,157.82
Total	1,26,42,501.91

1094

Count of State

Year

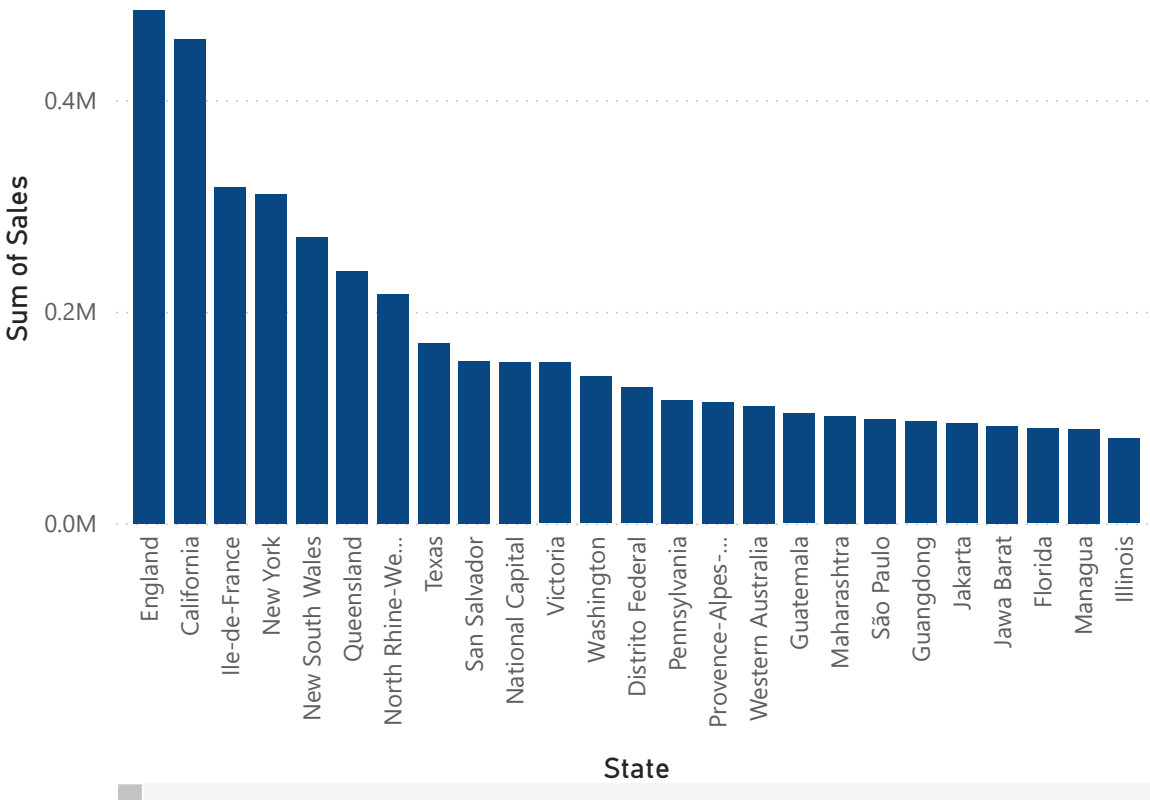
Select all

2011

2012

2013

Sum of Sales by State



sales by state report

Sum of Sales by State



State	Sum of Sales
Abia	1,064.12
Abruzzi	6,723.75
Abuja Capital Territory	38.02
Aceh	337.51
Acre	701.98
Ad Dawhah	6,049.80
Adamaoua	774.09
Adamawa	186.11
Adana	5,463.72
Adiyaman	502.50
Afyonkarahisar	43.10
Aichi	1,596.72
'Ajman	209.99
Aksaray	110.20
Akwa Ibom	281.40
Al Bahr Al Ahmar	2,586.66
Al Basrah	13,257.21
Al Buhayrah	709.83
Al Fayyum	1,164.42
Al Gharbiyah	6,084.21
Al Hudaydah	78.98
Total	1,26,42,501.91

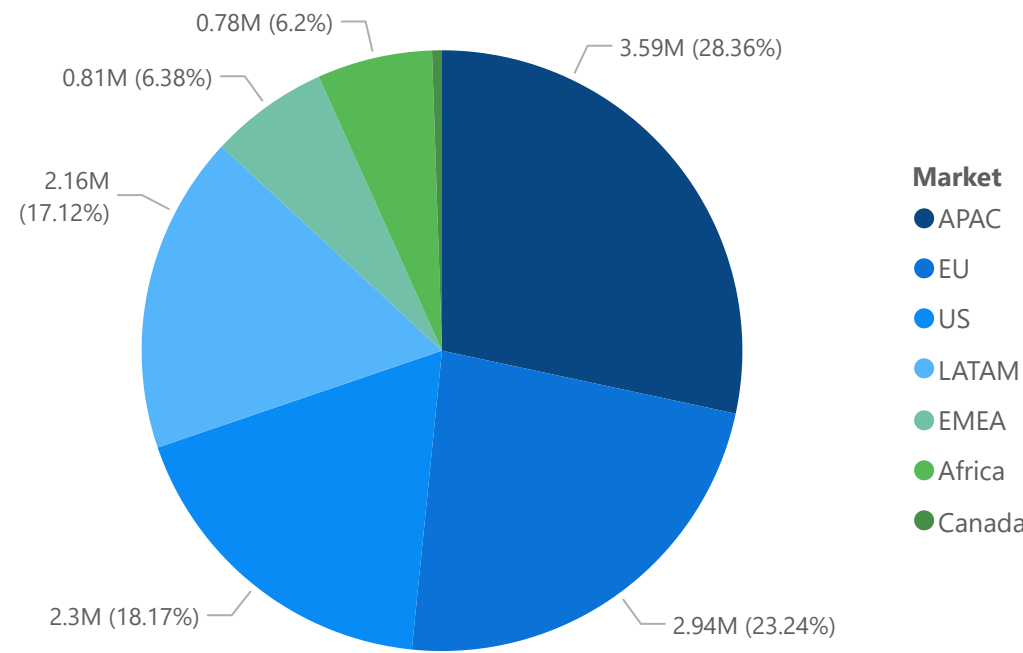
sales by market report

Order Date

01-01-2011

31-12-2014

Sum of Sales by Market



7

Count of Market

Sum of Sales by Market



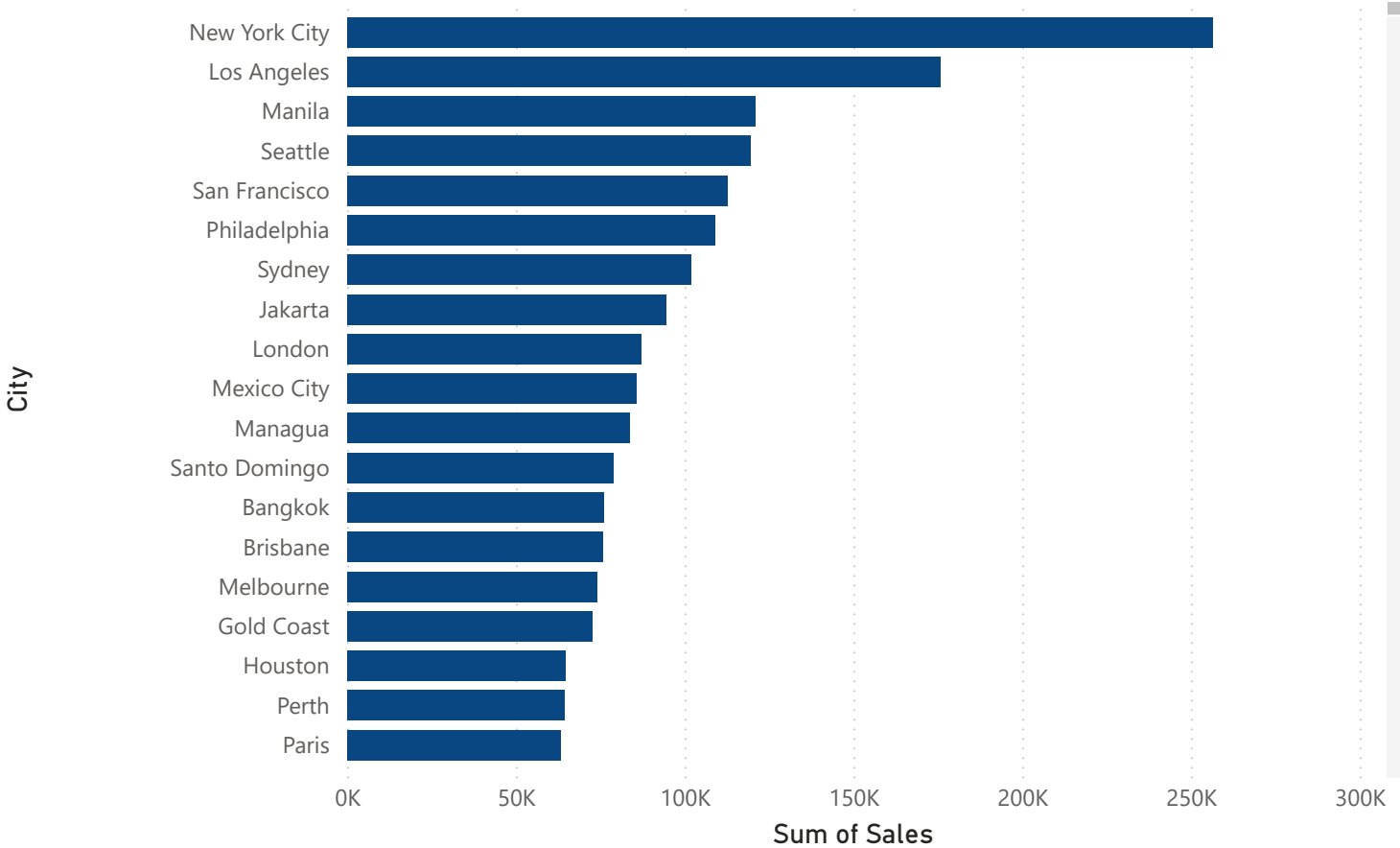
Mark et	Sum of Sales
Afric a	7,83,773.21
APA C	35,85,744.13
Can ada	66,928.17
EME A	8,06,161.31
EU	29,38,089.06
LAT AM	21,64,605.17
US	22,97,200.86
Tota l	1,26,42,501.91

sales by city report

3636

Count of City

Sum of Sales by City



City	Sum of Sales
Aachen	3,803.15
Aalen	979.70
Aalst	387.33
Aba	1,064.12
Abadan	1,354.95
Abakaliki	34.33
Abbeville	217.83
Abbotsford	295.74
Abeokuta	106.76
Aberdeen	1,573.35
Abha	1,603.50
Abidjan	16,191.72
Abilene	1.39
Abreu e Lima	928.26
Total	1,26,42,501.91

ship mode by sales report

Order Date

01-01-2011

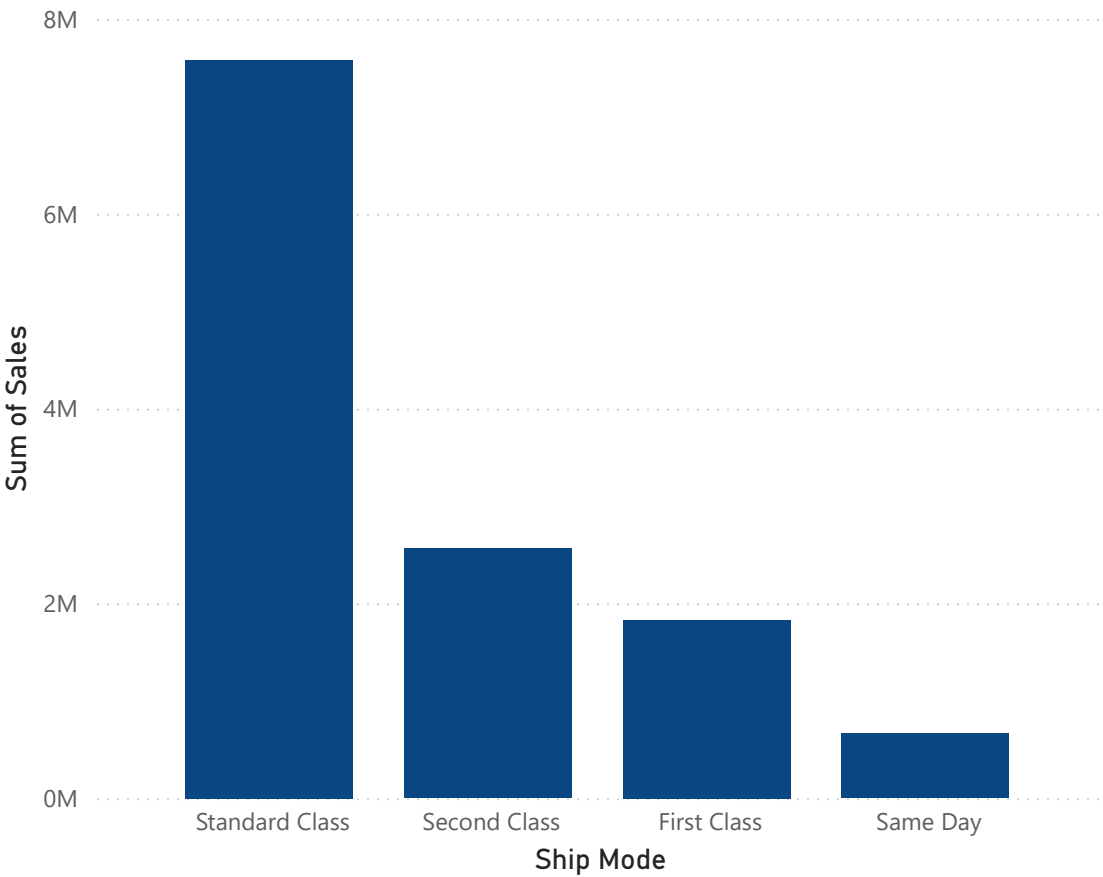
31-12-2014

Ship Date

03-01-2011

07-01-2015

Sum of Sales by Ship Mode



Ship Mode	Sum of Sales	Sum of Shipping Cost
First Class	18,30,976.14	3,08,102.54
Same Day	6,67,201.98	1,15,973.72
Second Class	25,65,671.68	3,14,111.79
Standard Class	75,78,652.11	6,14,627.66
Total	1,26,42,501.91	13,52,815.70

178K

Sum of Quantity

1.35M

Sum of Shipping Cost

