

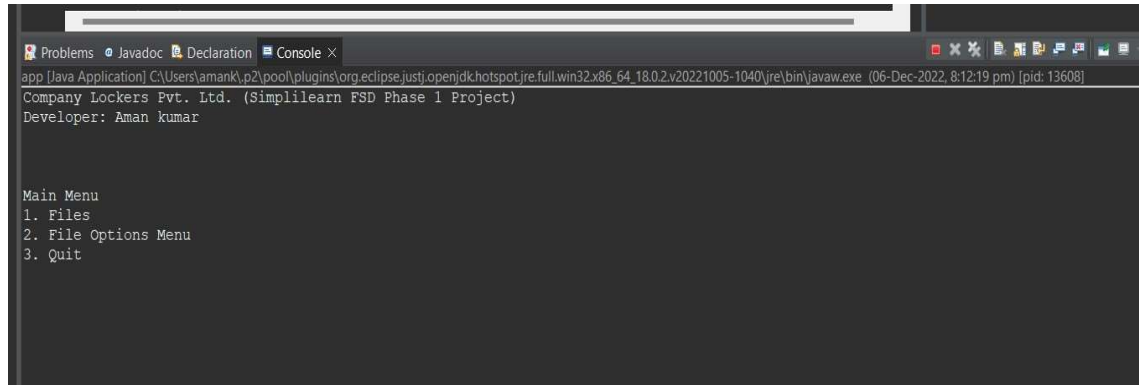
SIMPLILEARN

full stack java developer (FSD Phase 1 project)

Project's Screenshots

Developer : AMAN KUMAR

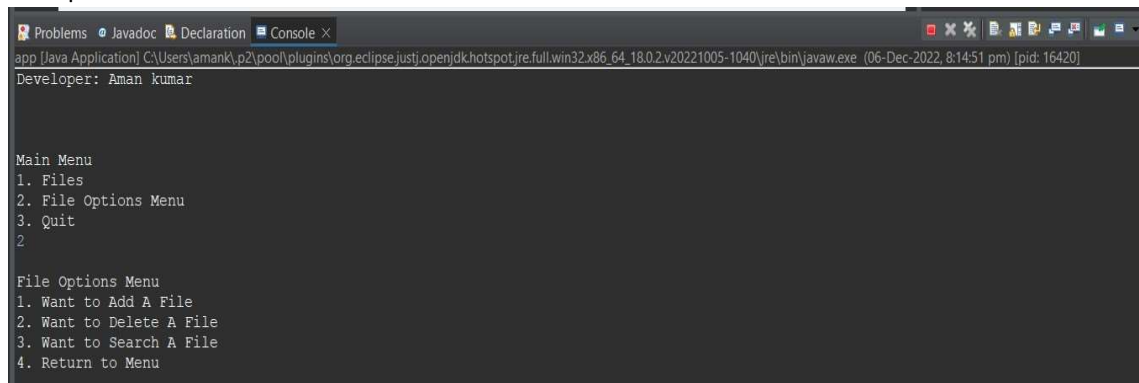
1. Start



```
Problems Javadoc Declaration Console X
app [Java Application] C:\Users\amank\p2\pool\plugins\org.eclipse.justi.openjdk.hotspot.jre.full.win32.x86_64_18.0.2.v20221005-1040\jre\bin\javaw.exe (06-Dec-2022, 8:12:19 pm) [pid: 13608]
Company Lockers Pvt. Ltd. (Simplilearn FSD Phase 1 Project)
Developer: Aman kumar

Main Menu
1. Files
2. File Options Menu
3. Quit
```

2. File option menu

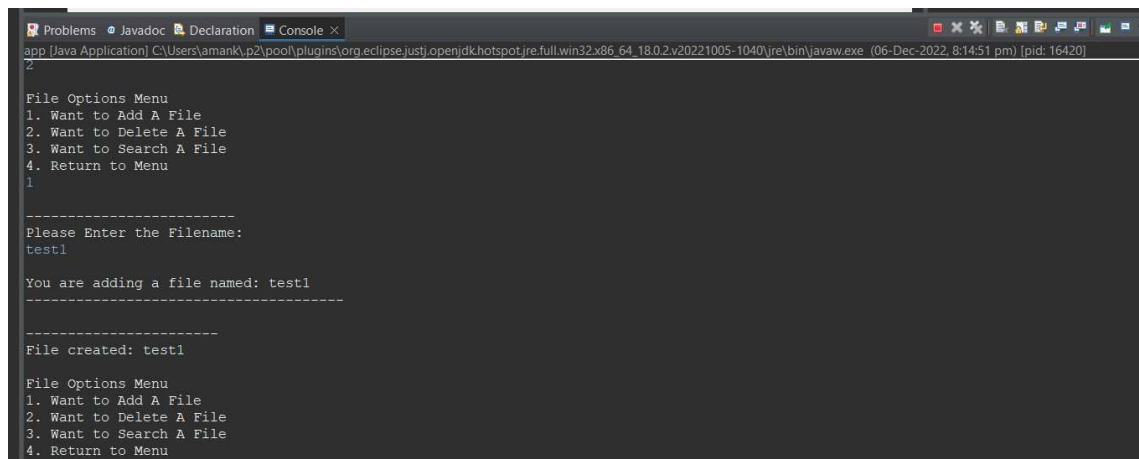


```
Problems Javadoc Declaration Console X
app [Java Application] C:\Users\amank\p2\pool\plugins\org.eclipse.justi.openjdk.hotspot.jre.full.win32.x86_64_18.0.2.v20221005-1040\jre\bin\javaw.exe (06-Dec-2022, 8:14:51 pm) [pid: 16420]
Developer: Aman kumar

Main Menu
1. Files
2. File Options Menu
3. Quit
2

File Options Menu
1. Want to Add A File
2. Want to Delete A File
3. Want to Search A File
4. Return to Menu
```

3. Add a file



```
Problems Javadoc Declaration Console X
app [Java Application] C:\Users\amank\p2\pool\plugins\org.eclipse.justi.openjdk.hotspot.jre.full.win32.x86_64_18.0.2.v20221005-1040\jre\bin\javaw.exe (06-Dec-2022, 8:14:51 pm) [pid: 16420]
2

File Options Menu
1. Want to Add A File
2. Want to Delete A File
3. Want to Search A File
4. Return to Menu
1

-----
Please Enter the Filename:
test1

You are adding a file named: test1
-----

File created: test1

File Options Menu
1. Want to Add A File
2. Want to Delete A File
3. Want to Search A File
4. Return to Menu
```

4. Show file

```
Problems Javadoc Declaration Console X
app [Java Application] C:\Users\amank\p2\pool\plugins\org.eclipse.justi.openjdk.hotspot.jre.full.win32.x86_64.18.0.2.v20221005-1040\jre\bin\javaw.exe (06-Dec-2022, 8:18:30 pm) [pid: 12868]
Company Lockers Pvt. Ltd. (Simplilearn FSD Phase 1 Project)
Developer: Aman kumar

Main Menu
1. Files
2. File Options Menu
3. Quit
1
List :
aman
test1
Main Menu
1. Files
2. File Options Menu
3. Quit
```

5. Searching

```
Problems Javadoc Declaration Console X
app [Java Application] C:\Users\amank\p2\pool\plugins\org.eclipse.justi.openjdk.hotspot.jre.full.win32.x86_64.18.0.2.v20221005-1040\jre\bin\javaw.exe (06-Dec-2022, 8:18:30 pm) [pid: 12868]
2. File Options Menu
3. Quit
2

File Options Menu
1. Want to Add A File
2. Want to Delete A File
3. Want to Search A File
4. Return to Menu
3

Please Enter the Filename:
test1

You are searching for a file named: test1
Found test1

File Options Menu
1. Want to Add A File
2. Want to Delete A File
3. Want to Search A File
4. Return to Menu
```

6. Deleting

```
Problems Javadoc Declaration Console X
app [Java Application] C:\Users\amank\p2\pool\plugins\org.eclipse.justi.openjdk.hotspot.jre.full.win32.x86_64.18.0.2.v20221005-1040\jre\bin\javaw.exe (06-Dec-2022, 8:18:30 pm) [pid: 12868]
2. Want to Delete A File
3. Want to Search A File
4. Return to Menu
2

Please Enter the Filename:
test1

You are deleting a file named: test1

Deleted File: test1
-----

File Options Menu
1. Want to Add A File
2. Want to Delete A File
3. Want to Search A File
4. Return to Menu
```

7. Search not found (due to file was deleted)

```
Problems Javadoc Declaration Console X
app [Java Application] C:\Users\amank\p2\pool\plugins\org.eclipse.justi.openjdk.hotspot.jre.full.win32.x86_64.18.0.2.v20221005-1040\jre\bin\javaw.exe (06-Dec-2022, 8:18:30 pm) [pid: 12868]
3. Want to Search A File
4. Return to Menu
3

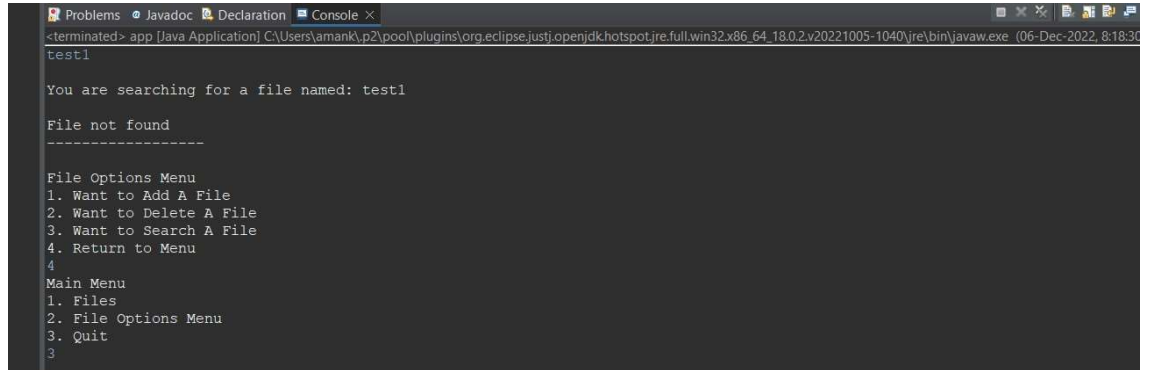
Please Enter the Filename:
test1

You are searching for a file named: test1

File not found
-----

File Options Menu
1. Want to Add A File
2. Want to Delete A File
3. Want to Search A File
4. Return to Menu
```

8. Quit



```
<terminated> app [Java Application] C:\Users\amank\p2\pool\plugins\org.eclipse.justi.openjdk.hotspot.jre.full.win32.x86_64.18.0.2.v20221005-1040\jre\bin\javaw.exe (06-Dec-2022, 8:18:30)
test1

You are searching for a file named: test1

File not found
-----

File Options Menu
1. Want to Add A File
2. Want to Delete A File
3. Want to Search A File
4. Return to Menu
4

Main Menu
1. Files
2. File Options Menu
3. Quit
3
```