

Real Estate Sales Performance Dashboard

Year

All

2.08M

Sales

1.84M

Target

2.68M

Revenue

275

Total Property

53

Vacant

Properties

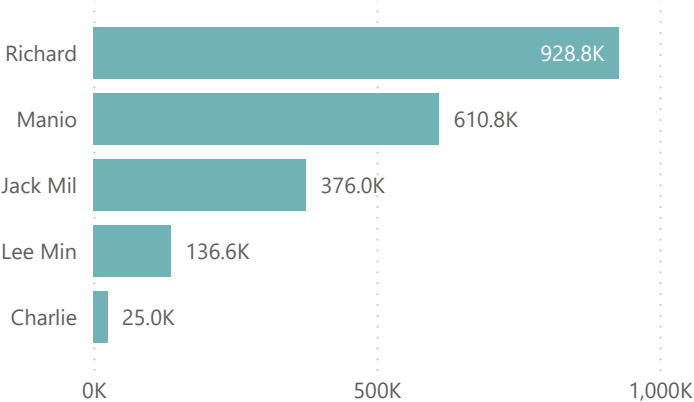
47

Occupied

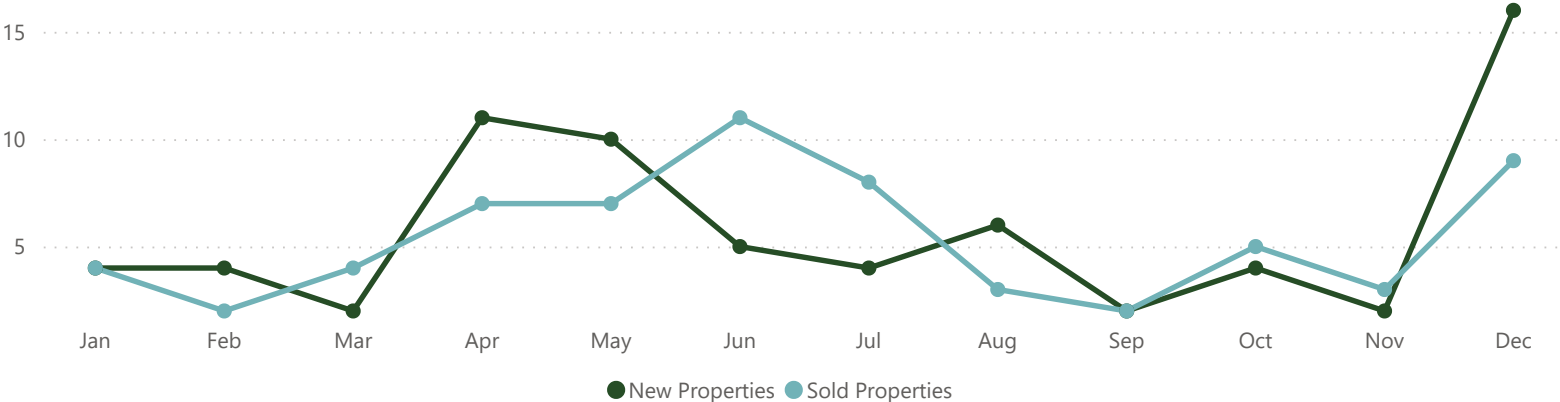
35

Unlisted

Sales by Agent



Sold Properties vs New Properties



Agent Contribution

Charlie

1.20%

Jack Mil

18.10%

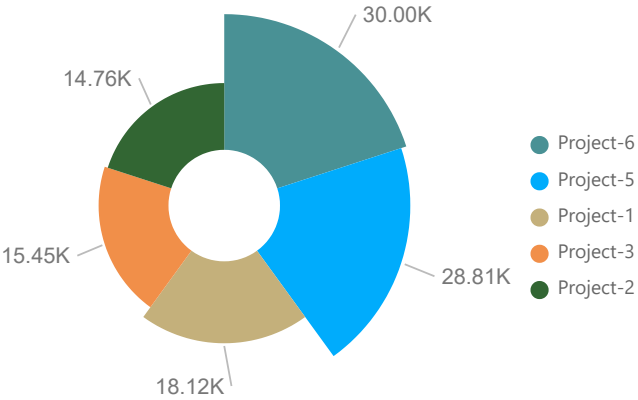
Lee Min

6.58%

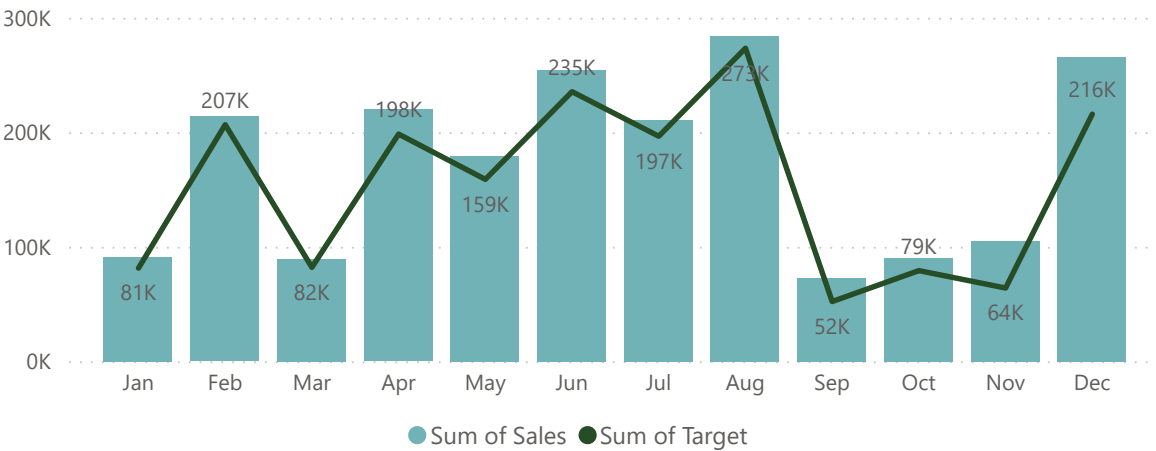
Manio

29.40%

Average Revenue by Project

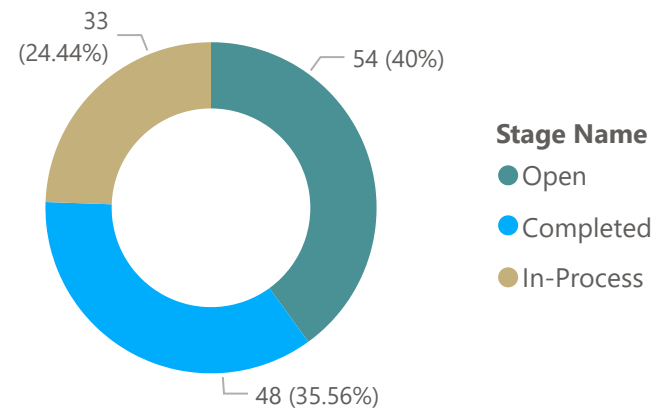


Actual vs Target

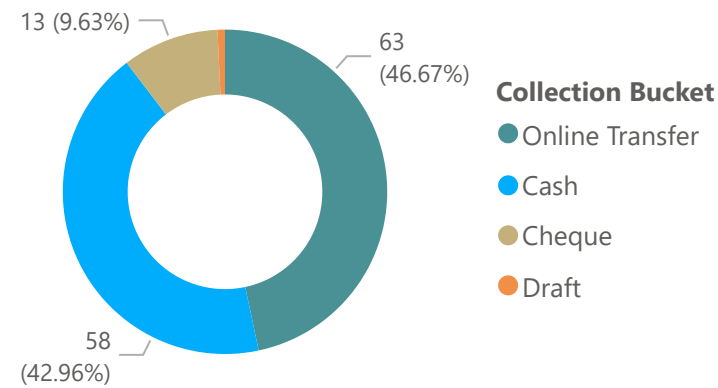


Real Estate Sales Performance Dashboard

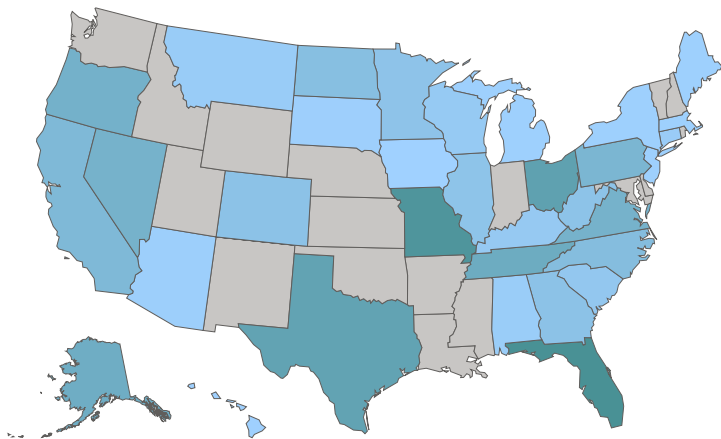
Stage-wise count



Collection Bucket



State-wise sales



Property ID	Agent	Description
00-32641051	Charlie	Meeting Schedule 12/3/2019
00-34563878	Jack Mil	2019 Review
00-34884965	Jack Mil	Review - 2019
00-65680818	Jack Mil	First Meeting - Review 2019
00-66096045	Jack Mil	Insurance Review
00-81969902	Jack Mil	First Meeting 07/08/19
00-97743146	Jack Mil	First Meeting 11/06/19
01-02196851	Jack Mil	2019 Review
01-02469540	Jack Mil	First Meeting - Review 2019
01-12633305	Jack Mil	First Meeting -
01-12633305	Jack Mil	First Meeting - 27th Feb
01-13205634	Jack Mil	First Meeting
01-13205634	Jack Mil	First Meeting 06/02/19
01-23933193	Jack Mil	Commercial Insurance - June 2019
01-57649335	Manio	XYZ Consultancy
01-64577799	Manio	Addition File

