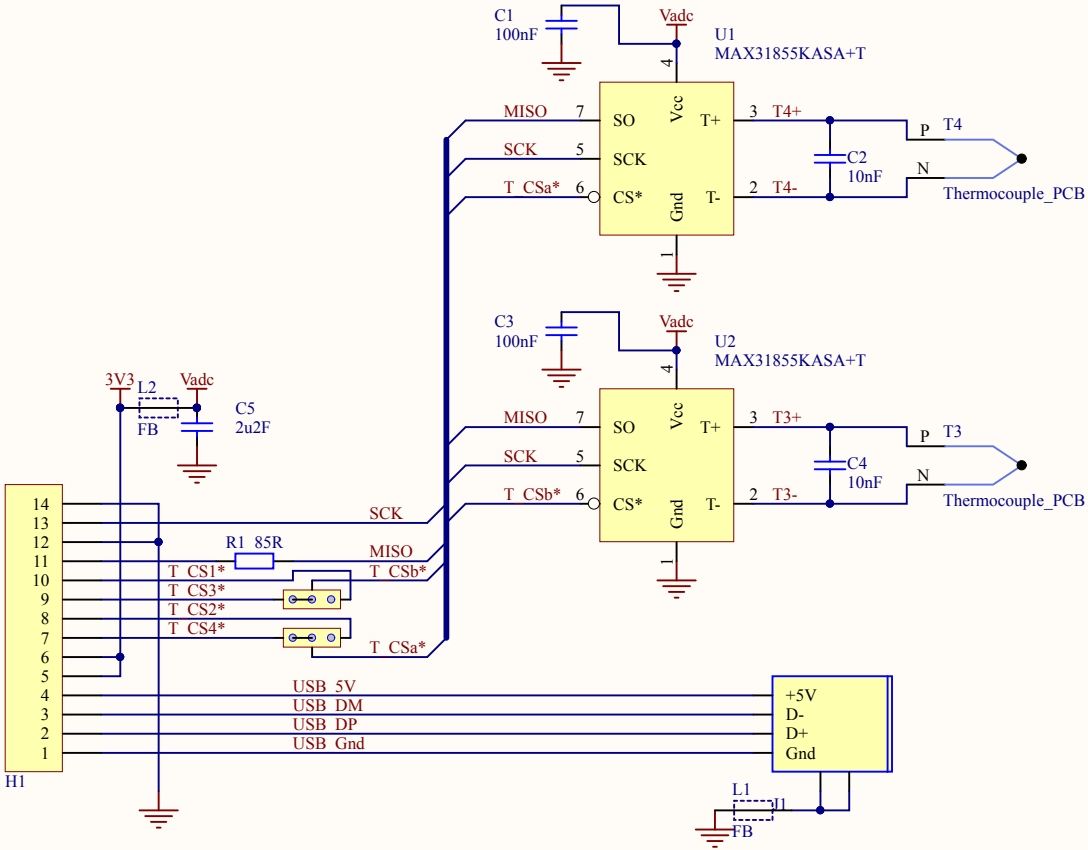
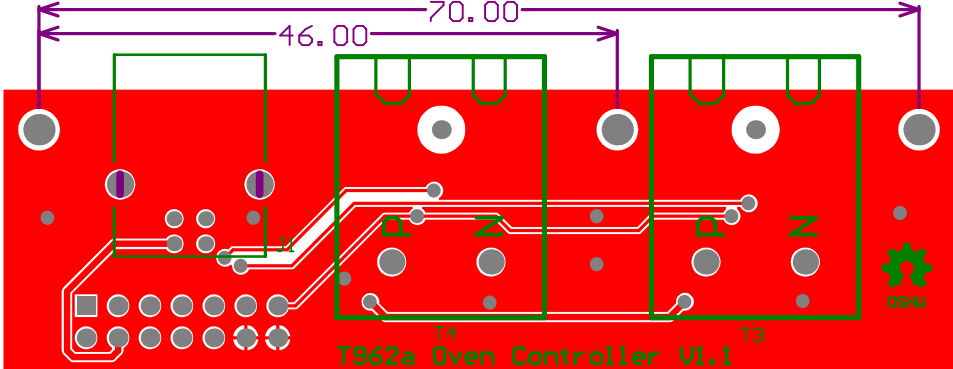
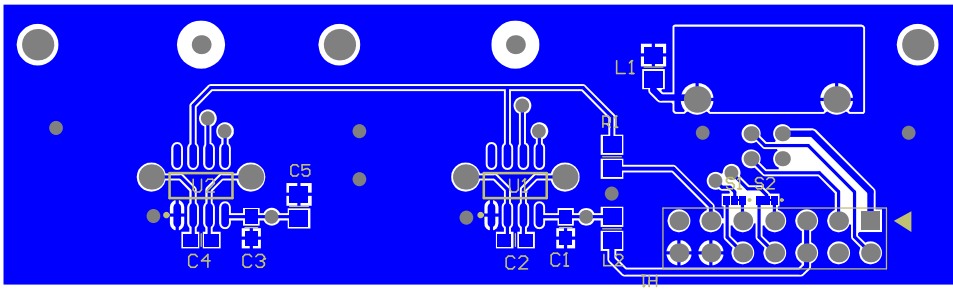


V1  
First release  
V1.1  
Mirrored connector symbol (minor PCB change - pin1 indicator fixed)  
Relocated capacitor away from connector  
Made USB connector holes larger



Title		
T-962a Oven Controller Expansion Board		
Size	Number	Revision
A4		1.1
Date:	31/03/2017	Sheet of
File:	C:\Users\...\T962a Panel.SchDoc	Drawn By:





<b>Bill of Materials</b>	
--------------------------	--

## T-962a Oven Controller Expansion Board

Source Data From:	T962a_Panel.PrjPCB
-------------------	--------------------

Project:	T962a_Panel.PrjPCB
----------	--------------------

Variant:	None
----------	------

Creation Date:	31/03/2017	11:14:18 AM
----------------	------------	-------------

Print Date:	31-Mar-17	11:14:22 AM
-------------	-----------	-------------


Footprint	Comment	Farnell PN	Digikey	Designator	Description	Quantity
-----------	---------	------------	---------	------------	-------------	----------

CCNP1608-0603	100nF			C1, C3	Capacitor	2
---------------	-------	--	--	--------	-----------	---

CCNP1608-0603	10nF		C2, C4	Capacitor	2
---------------	------	--	--------	-----------	---

CCNP2012-0805	2u2F	C5	Capacitor	1
UDR2X7S	2x5 Header	H4	Header 2x7	1

HDR2x7S	2x5 Header			Header 2x7	1
USB_BCon - straight pins	USB Type B			USB B Connector	1

CR2012-0805	FB	1515661	L1, L2	Ferrite Bead (0805) 0.045OHM, 2A	2
-------------	----	---------	--------	----------------------------------	---

CR2012-0805	85R			R1	Resistor	1
-------------	-----	--	--	----	----------	---

ThermoCoupleSocket - PCB mount	Thermocouple_PCB	2347189	T3, T4	2
--------------------------------	------------------	---------	--------	---

SC 8.1	MAY31855KASA+T	2515622	11	12	2
--------	----------------	---------	----	----	---

00-00-E	IMAXI TOSUNADA P.T.	291302Z		01, 02		2
						14

Approved	Notes

--	--	--	--	--	--	--

--	--	--	--	--	--	--