

FileHomeHelp

 Paste

 Cut

 Copy


 Get data ▾

 Excel workbook ▾

 OneLake data hub ▾

 SQL Server

 Enter data

 Dataverse

 Recent sources ▾

 Transform data ▾

 Refresh data ▾

 Manage relationships

 New measure

 New column

 New table

 Manage roles

 View as

 Q&A setup

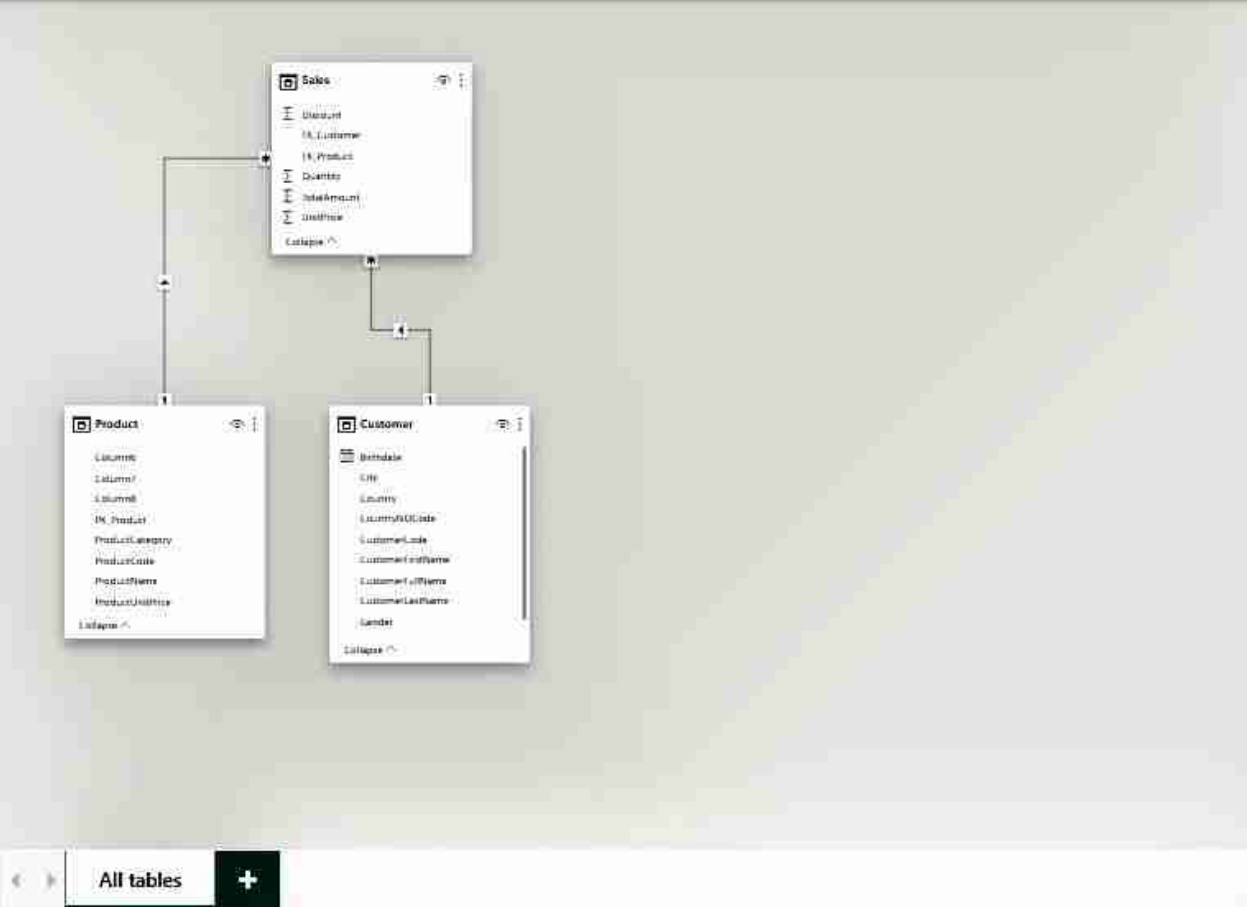
 Language

 Linguistic schema ▾

 Q&A

 Sensitivity

 Publish



PropertiesData

^ Cards

Show the database in the header when applicable


☐ No


Show related fields when card is collapsed


☒ Yes


Pin related fields to top of card

☐ No

 Search

>  Customer

>  Product

>  Sales