



PIZZA SALES REPORT

Jan/15 - Dec 15

Pizza category

All

01-01-2015

31-12-2015



Home



Best / Worst Sellers

BUSIEST DAYS & TIMES

DAYS

Orders are **highest** on Weekends, **Friday/Saturday** evenings.

MONTHLY

There are **maximum** orders from month of **July** and **January**

SALES PERFORMANCE

CATEGORY

Classic Category contributes to **maximum** sales & total orders.

SIZE

Large size pizza contributes to **maximum** sales



817.86K

Total Revenue



38.31

Avg order Value



49574

Total pizzas Sold



21350

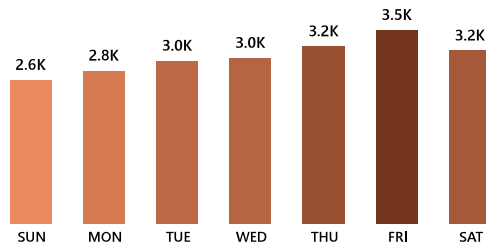
Total Orders



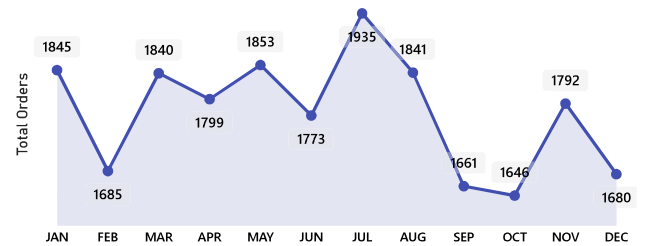
2.32

Avg Pizzas Per order

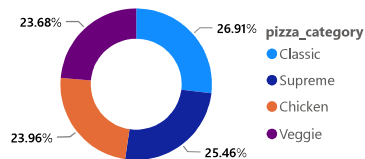
Daily Trend for Total Orders



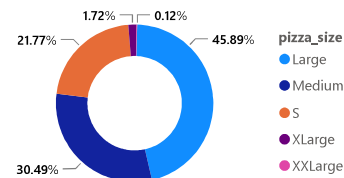
Monthly Trend for Total Orders



% of Sales by Pizza Category



% of Sales by Pizza Size



Total pizzas Sold by Pizza category



[illegible]