


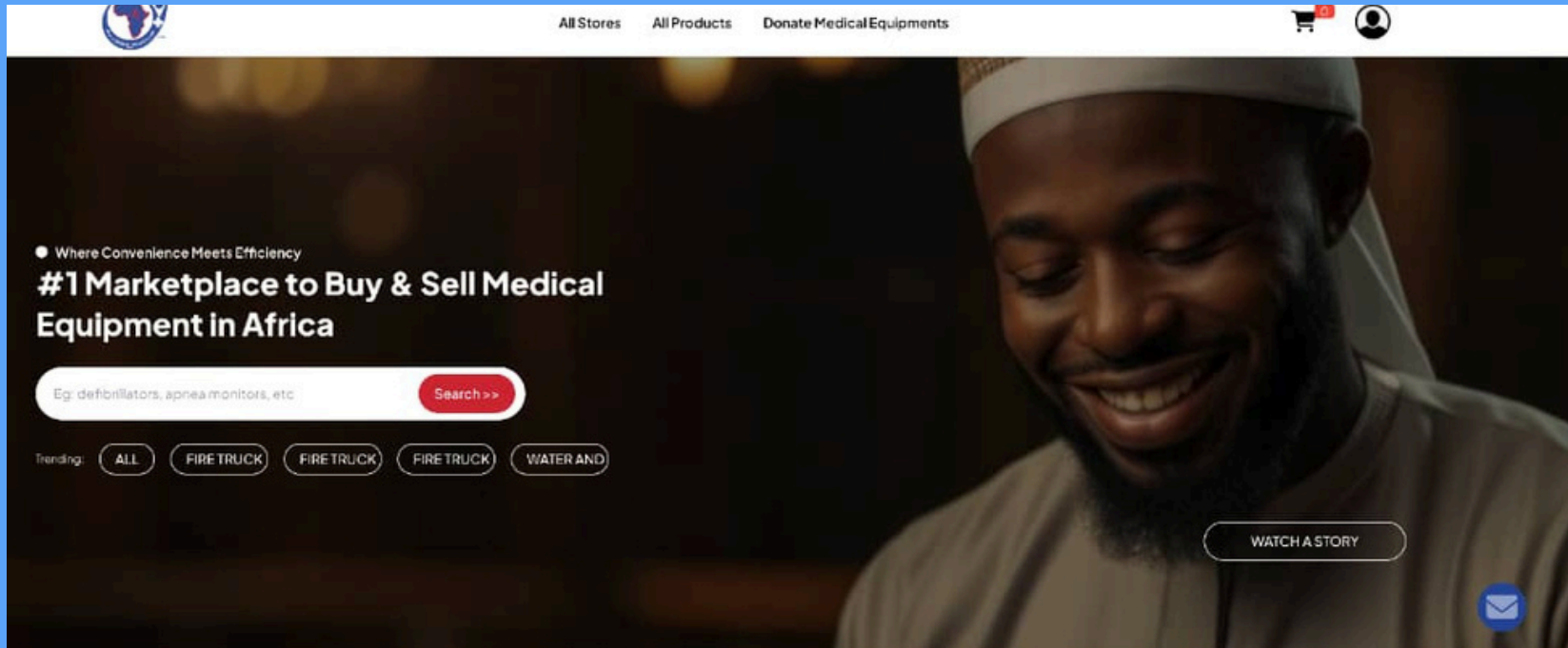
# Africa Medical Marketplace (AMP)



## Uploading Manual 2024

 [www.africamedicalmarketplace.com](http://www.africamedicalmarketplace.com)



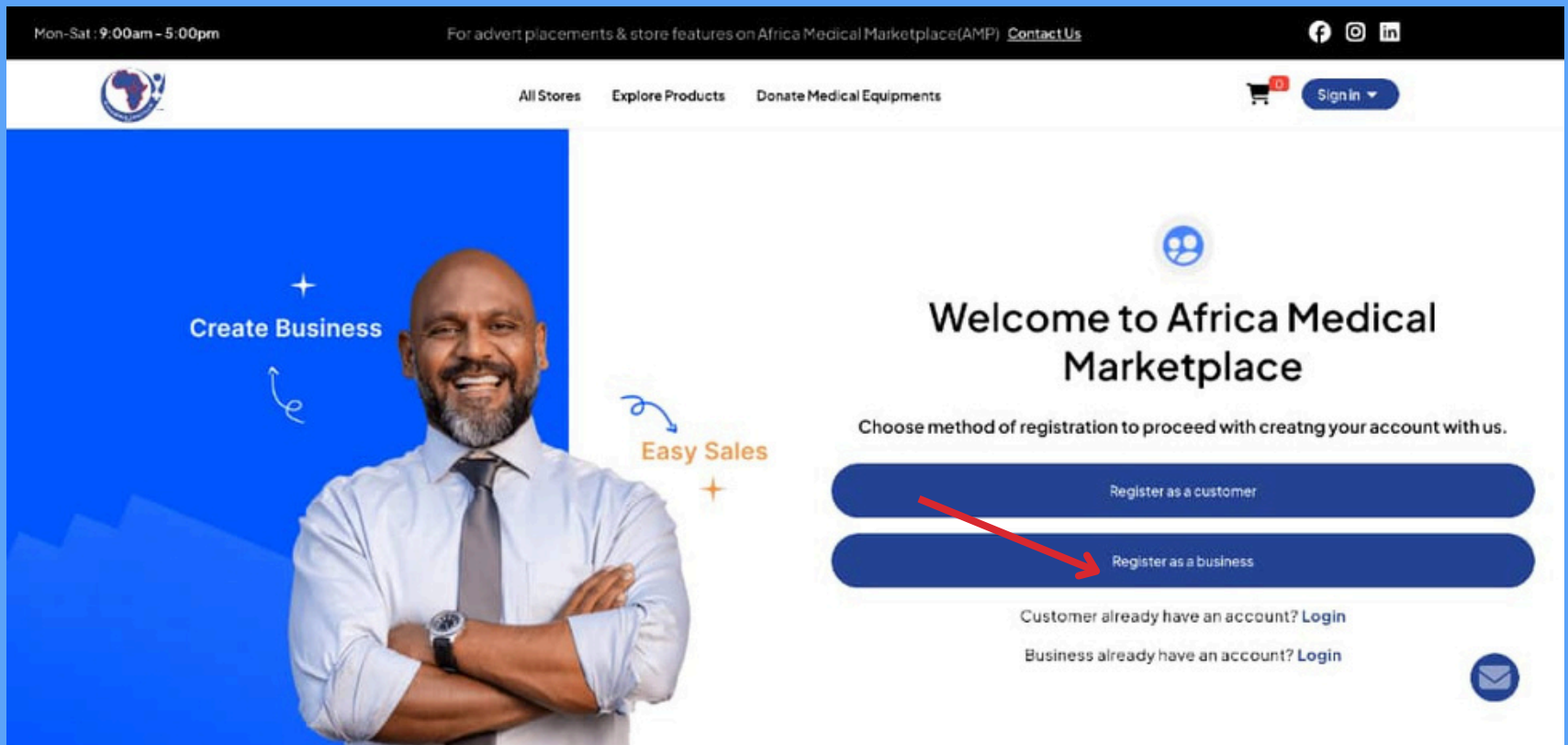


# Welcome Message

Welcome to  
[www.africamedicalmarketplace.com](http://www.africamedicalmarketplace.com) A  
place where commerce meets health.

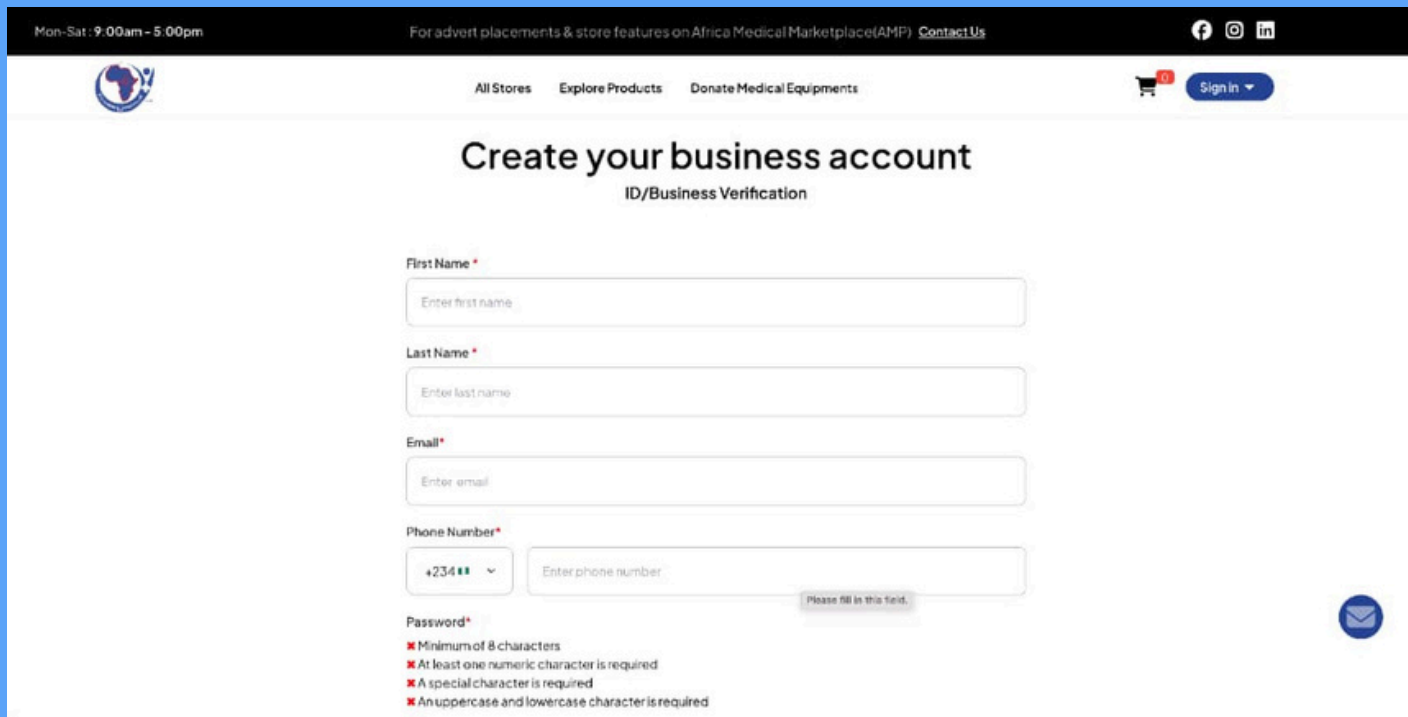
# How To Register on Our Site

To register on the site, please scroll down the home page and click on the “Register Now” button. Since you desire to sell click on Register as a business



# Create Your Business Account

- This is where you fill in the details of your business account.
- Ensure to fill in accurate details for assured visibility to customers



The screenshot shows the 'Create your business account' page on the Africa Medical Marketplace (AMP) website. The page has a black header with the site's name, a contact link, and social media icons. Below the header is a navigation bar with links to 'All Stores', 'Explore Products', and 'Donate Medical Equipments', along with a shopping cart icon and a 'Sign In' button. The main content area is titled 'Create your business account' with a subtitle 'ID/Business Verification'. It contains a form with the following fields: 'First Name \*', 'Last Name \*', 'Email\*', and 'Phone Number\*'. The 'Phone Number\*' field includes a dropdown menu for the country code (currently set to '+234') and a text input for the number. A 'Please fill in this field.' tooltip is visible over the phone number input. Below the form, there is a 'Password\*' section with a list of requirements: 'Minimum of 8 characters', 'At least one numeric character is required', 'A special character is required', and 'An uppercase and lowercase character is required'. A blue envelope icon is located in the bottom right corner of the form area.

Mon-Sat : 9.00am - 5.00pm For advert placements & store features on Africa Medical Marketplace(AMP) [Contact Us](#)

[All Stores](#) [Explore Products](#) [Donate Medical Equipments](#) [Sign In](#)

## Create your business account

ID/Business Verification

**First Name \***  
Enter first name

**Last Name \***  
Enter last name

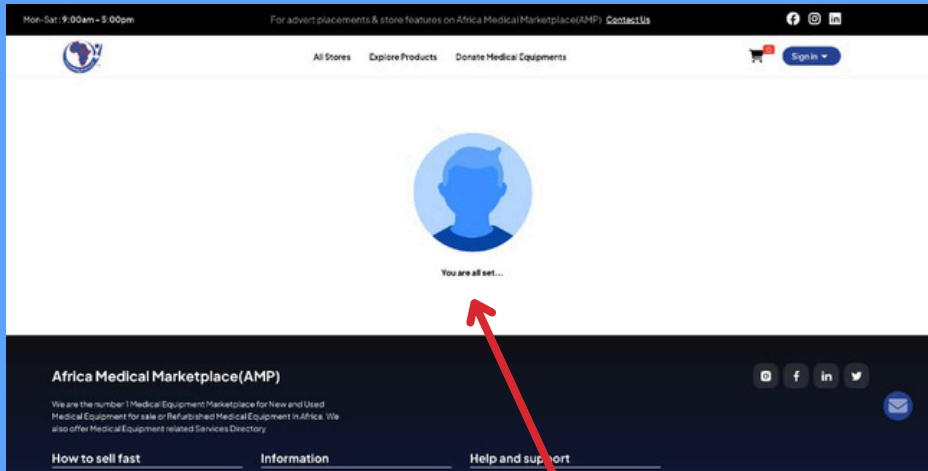
**Email\***  
Enter email

**Phone Number\***  
+234  Enter phone number  
Please fill in this field.

**Password\***

- ✖ Minimum of 8 characters
- ✖ At least one numeric character is required
- ✖ A special character is required
- ✖ An uppercase and lowercase character is required

# Create a store

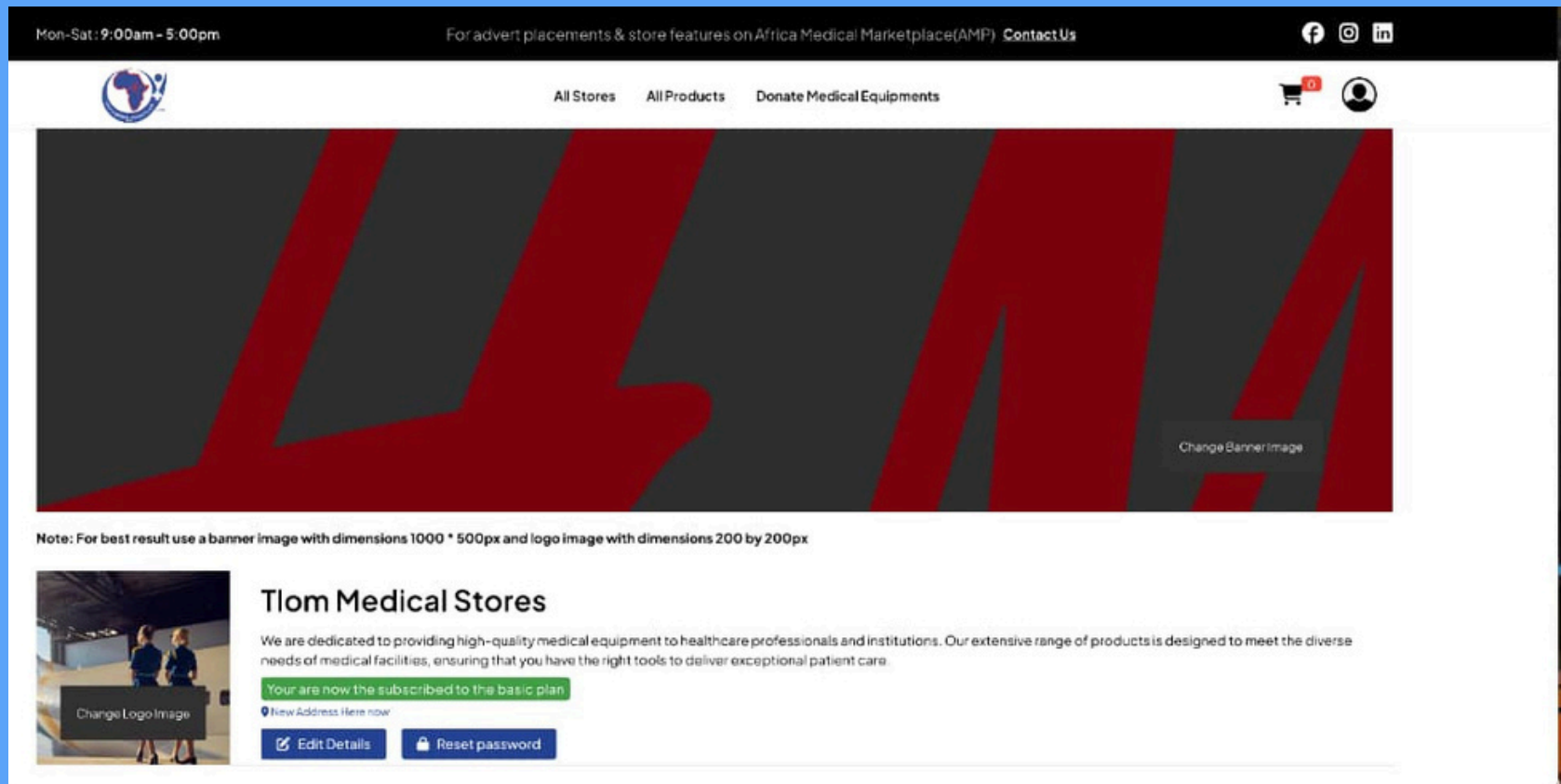


- To create your personalized store, simply click on the "create store" button and proceed to create your store.
- Proceed to fill in your store details and other required information.

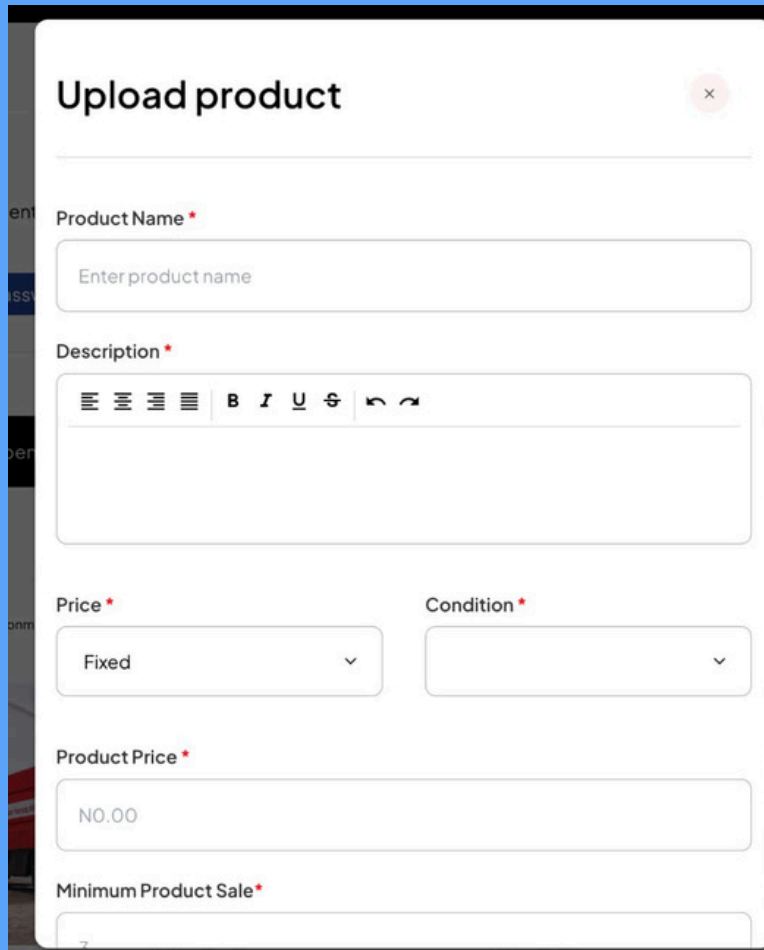
A screenshot of the 'Create Store' form on the Africa Medical Marketplace (AMP) website. The header is identical to the previous image. The main content area is titled 'Create Store' with a subtext 'Kindly provide all informations below for us to help you create your unique store'. The form contains four input fields: 'Store Name' with a placeholder 'Enter store name', 'Description' with a placeholder 'brief about your store', 'Country' with a dropdown arrow, and 'Address' with a placeholder 'Enter address'. A 'Next' button is located at the bottom left of the form. A blue circular profile icon is visible at the bottom right of the form area.

# Upload Company's Banner and Logo

- For ease of identification, make sure to upload your company's logo and banner as shown in the example



# Upload Product



The screenshot shows a web form titled "Upload product" with a close button (X) in the top right corner. The form contains several input fields and a text area:

- Product Name \***: A text input field with the placeholder text "Enter product name".
- Description \***: A rich text editor area with a toolbar containing icons for bold, italic, underline, link, and unlink, followed by a large text area for the description.
- Price \***: A dropdown menu currently showing "Fixed".
- Condition \***: An empty dropdown menu.
- Product Price \***: A text input field with the placeholder text "NO.00".
- Minimum Product Sale \***: A text input field with the placeholder text "7".

Now the fun part! 🥳

- Upload your products by simply clicking the button add product.
- Insert all necessary details of your product in the spaces provided.
- Add one or more product images, publish your products and you are good to go.



# You are Set!



- Now sit back and relax, you have just successfully published your first store