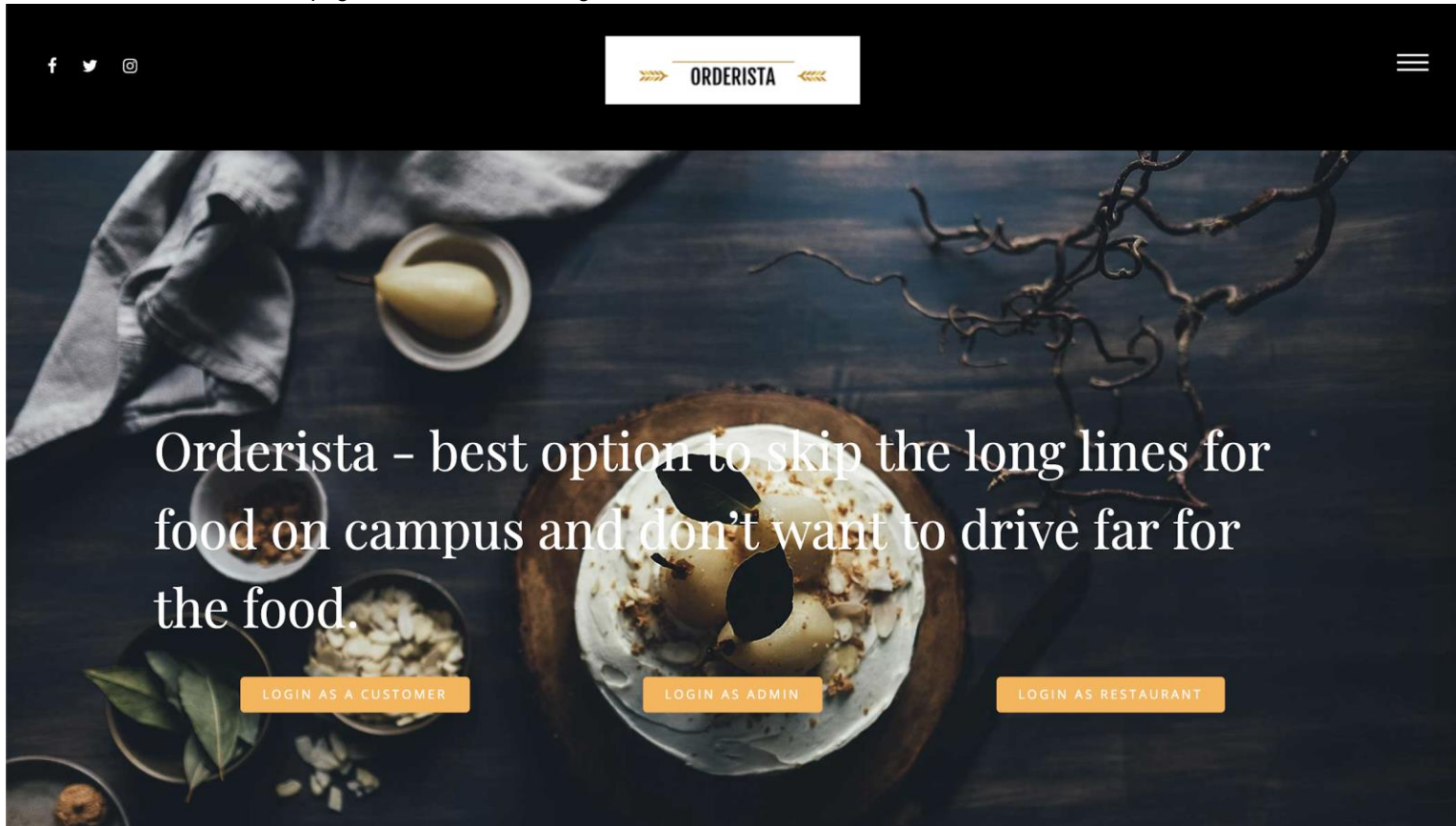


Customer Manual

Customer lands on the Home page and clicks on the “Login as customer” button.



It takes the customer to the Customer Login page, where customer can either login or register a new account.

A screenshot of the Customer Login page. The header is black with social media icons (Facebook, Twitter, Instagram) on the left, the Orderista logo in the center, and a hamburger menu icon on the right. The main content area has a light gray background. At the top, it says "Hungry? Log in and place your order right now!" in a bold, black, serif font. Below this, there is a link "Not an Existing User?" followed by a gray "REGISTER" button. Then, there are labels "Username" and "Password" above their respective white input fields. Below the password field is an orange "LOGIN" button. At the bottom, there is a link "Forgot Password?" in orange text.

Clicking “Register” button will take the customer to the registration page where he/she needs to enter necessary information.

Enter your information to proceed

First Name

Erzhan

Last Name

Prosnis

Centennial Email

erzhan@my.centennialcollege.ca

Phone Number

6477031921

Enter Security Question

My School Name? ▾

Enter Security Answer

Centennial College


Password

Confirm Password

CREATE ACCOUNT

Then it will ask the customer to enter an activation code(sent to their email) and confirm the answer to their security question.

Orderista Email Verification Code



Orderista <orderista.services@gmail.com>

Wed 4/17/2019 11:30 PM

Erzhan Prosnis ✕

Dear Erzhan,

Your Activation Code is 8183

Thanks and Regards,
Orderista Team



Your Email is : erzhan@my.centennialcollege.ca, Please check your Inbox for the Email Verification Code

Your Activation Code

8183

Security Question

My School Name?

Security Question Answer

Centennial College

VERIFY

Then it takes the customer back to the login page. Once the customer logs into the system he/she can choose one of the available restaurants and pick any items from the menu. Also, customer will need to specify the pickup time for the order.

LOGOUT

Restaurant Selection

☒ Epic Burger ☐ Main Cafeteria ☐ Pizza Pizza ☐ Smokes Pouterie ☐ Subway ☐ Tim Hortons

Menu

Restaurant	Food	Price	Qty
Epic Burger	Burger Aslan	500.00	5
Epic Burger	Epic Fries	2.70	10

Current time: 11:14:53

Ready to pick up in the next 50:00 minutes.

Your order will be ready at 12:04

PLACE ORDER

Once customer clicks on the “Place Order” button, it will take him/her to the confirmation screen.

ORDERISTA

Please, confirm your order

Order's Summary

Restaurant	Delivery Time	Subtotal	Tax	Service Fee	Total Cost
Epic Burger	50	2527	328.51	328.51	3184.02

Order's Items

Name	Price	Quantity	Subtotal
Burger Aslan	\$500.00	5	\$2,500.00
Epic Fries	\$2.70	10	\$27.00

CANCEL

CONFIRM ORDER

Once customer confirms the order, he/she will have up to 2 minutes to cancel the order, or else they will be redirected to the payment page.

ORDERISTA

Time Left to Cancel : 1 Minutes 54 Seconds

PROCEED TO PAYMENT

CANCEL ORDER

Then the customer will be given the total price for the order and asked to enter some information.

Your Name:

Email:

Mobile Number:

Price:

3184.02\$

Once customer clicks on "Pay Now" they will be redirected to the payment screen, where customer can make a payment.

Amount: Rs. 3184.02

Transaction ID: Orderista13915

Choose a payment method


Get upto ?150 cashback in your Amazon Pay account instantly!

Credit Card


Debit Card


Debit Card (ATM PIN)


Net Banking

 Pay

UPI


 Use LazyPay Credit
(Min. Limit Rs. 3184.02)









EMI

Wallets



Challan Payments

Card Type ☒   ☐  ☐ 

Card Number

Name on Card

CVV Number What is CVV number?

Expiry Date

Month

Year

Note: In the next step you will be redirected to your bank's website to verify yourself.

Pay Now

 or [Click here to go back](#)