



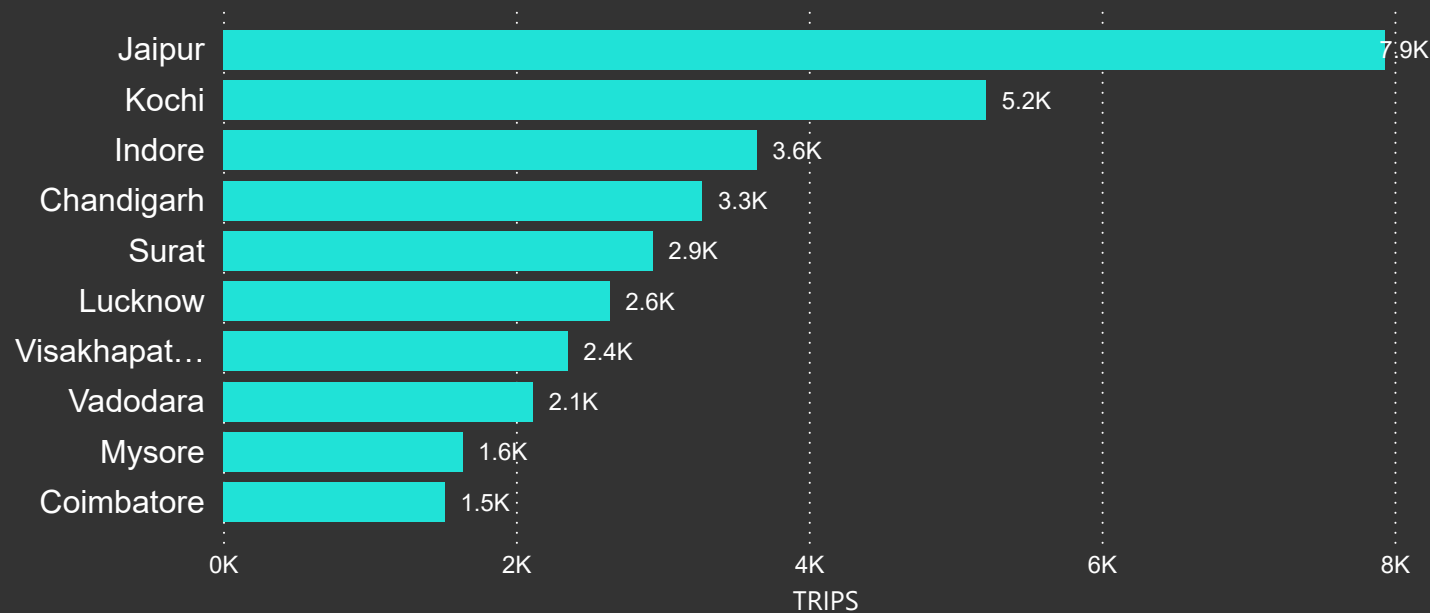
₹ 11M
REVENUE

33K
TOTAL TRIPS

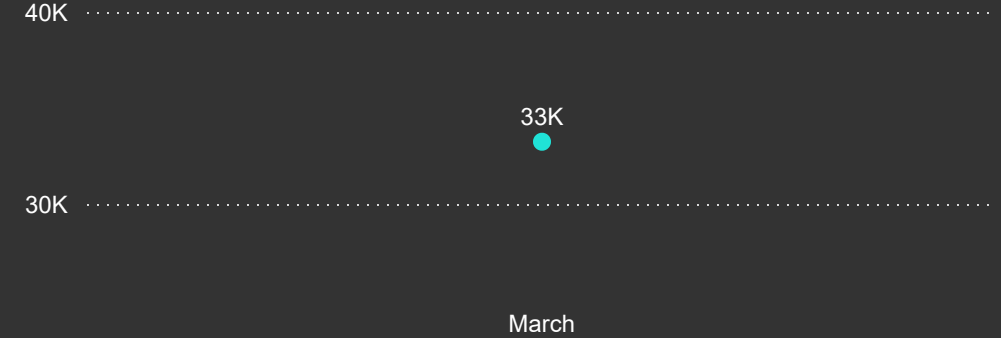
0.7M
TOTAL DISTANCE KM

238K
TOTAL PASSENGERS

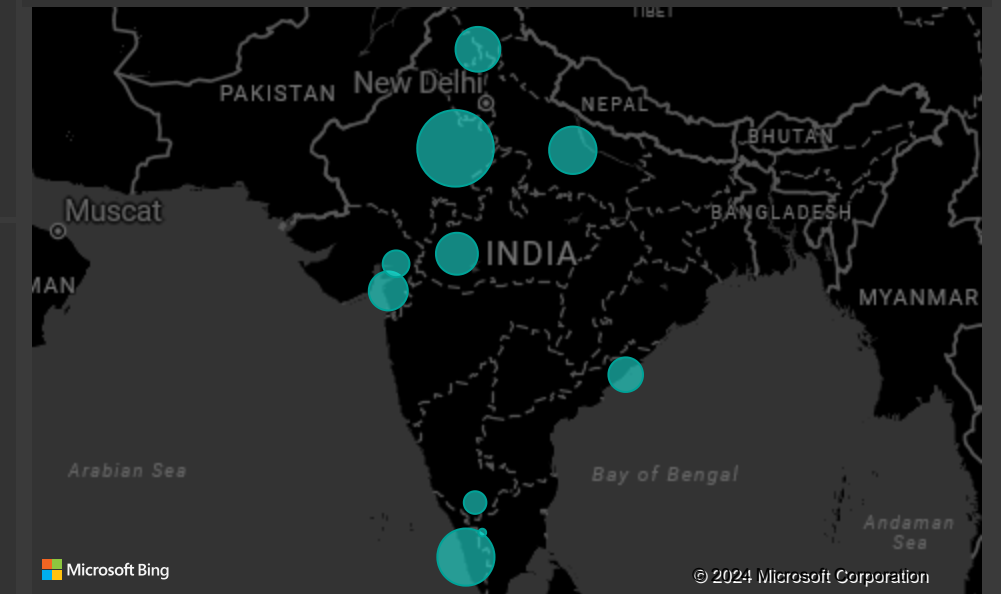
TRIP VOLUME BY CITY



TOTAL TRIPS TREND MONTHLY

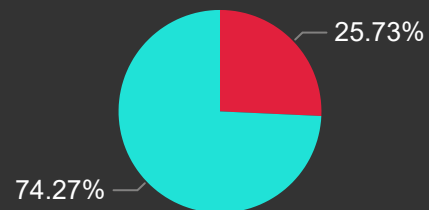


PASSENGER DENSITY



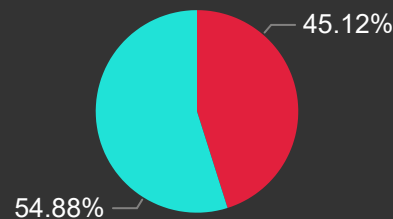
NEW VS REPEAT PASSENGERS

Repeat Passengers New Passengers



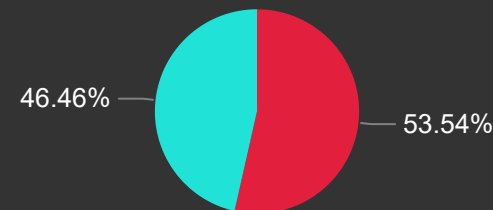
WEEKEND VS WEEKDAY TRIPS

Weekend Trips Weekday Trips



NEW VS REPEATED TRIPS

New Trips Repeated Trips



Weekday

Weekend

May

March

June

January

February

April



₹ 254

Average Fare Per Trip

₹ 13

Average Fare Per KM

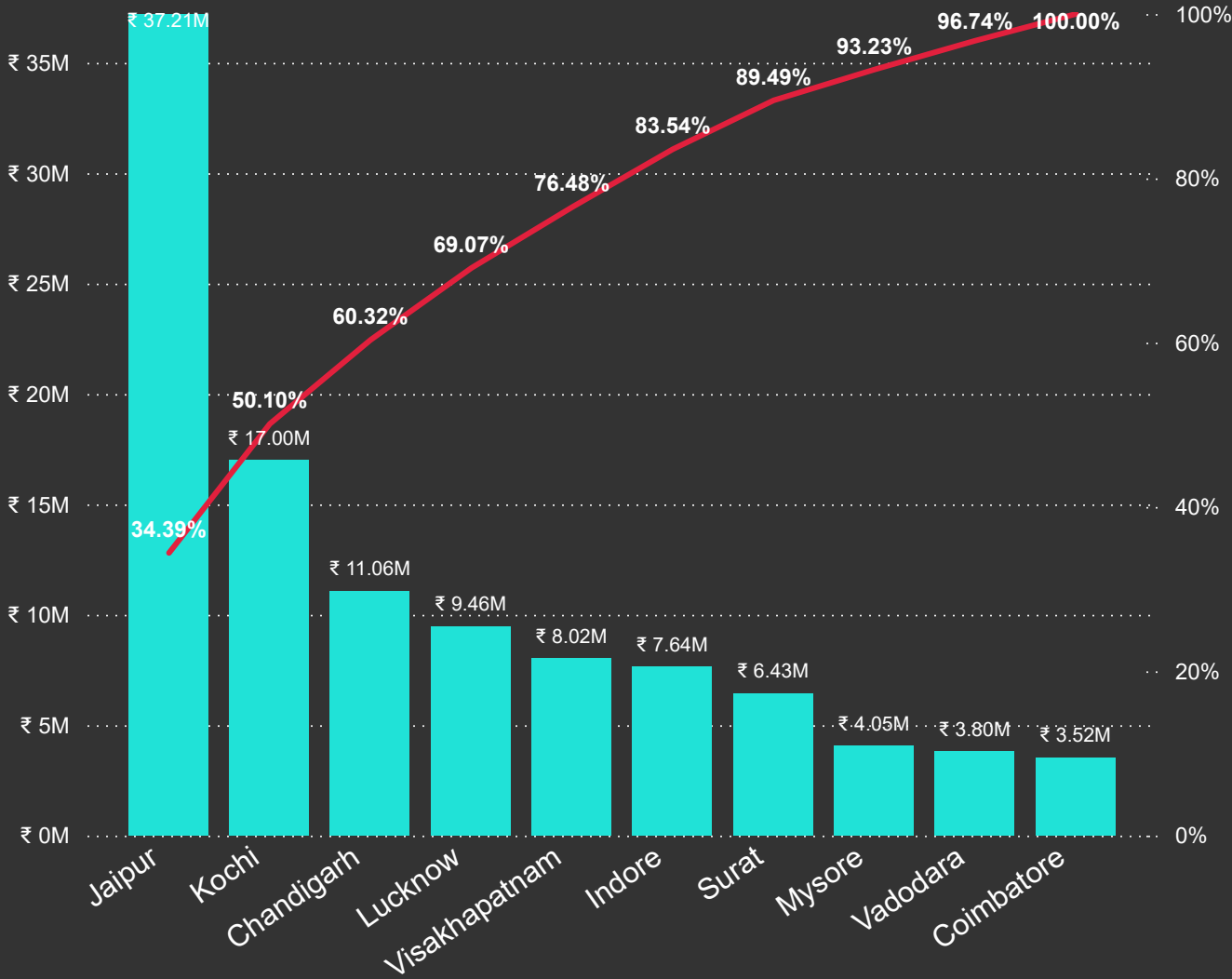
7.7

Average Passenger Rating

8

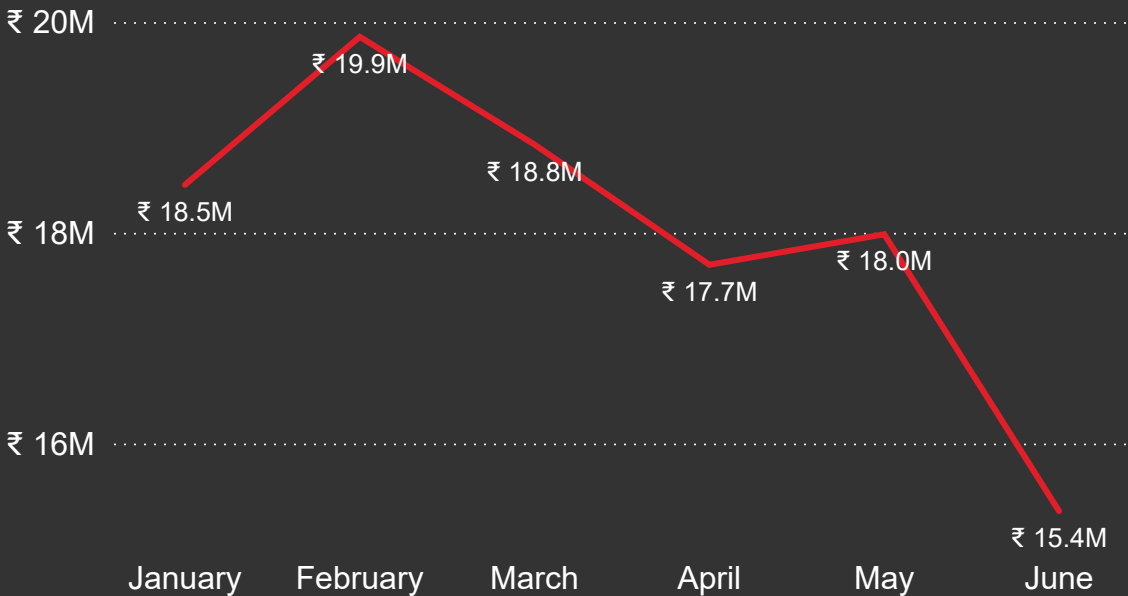
Average Driver Rating

REVENUE BY CITY



city_name	2	3	4	5	6	7	8	9	10
Chandigarh	1638	976	798	619	376	278	176	118	91
Coimbatore	286	378	397	526	450	267	157	59	31
Indore	2478	1637	967	746	494	378	235	172	109
Jaipur	4855	2007	1173	609	400	244	184	116	94
Kochi	3635	1857	901	494	298	161	126	92	62
Lucknow	927	1417	1555	1768	1937	1087	617	183	106
Mysore	720	361	188	86	60	26	21	8	7
Surat	843	1232	1430	1706	1594	1027	539	150	117
Vadodara	429	616	718	785	829	559	251	89	70
Visakhapatnam	2618	1275	510	278	163	101	71	45	47

REVENUE TREND MONTHLY



CITY

Chandigarh

Coimbatore

Indore

Jaipur

Kochi

Lucknow

Mysore

Surat

Vadodara

Visakhapatnam

Average Passenger Rating VS Target



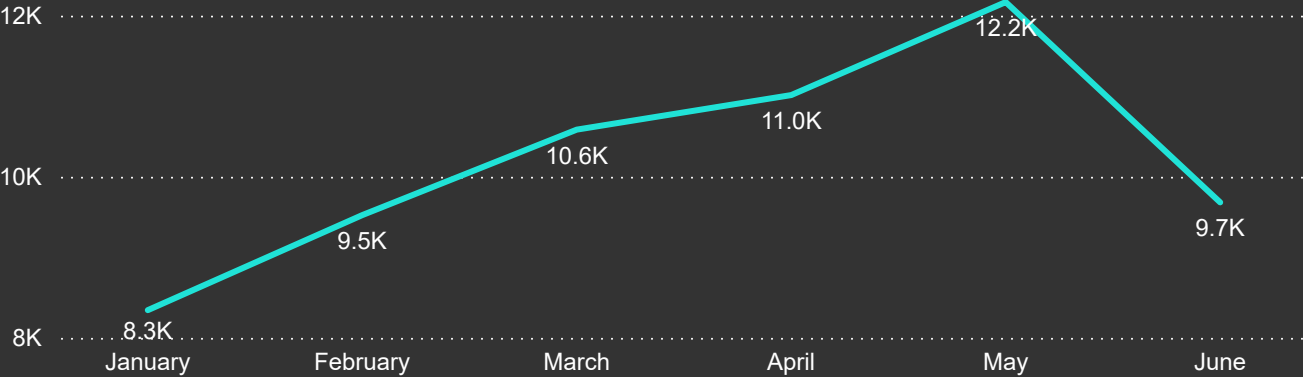
Total Trips VS Target



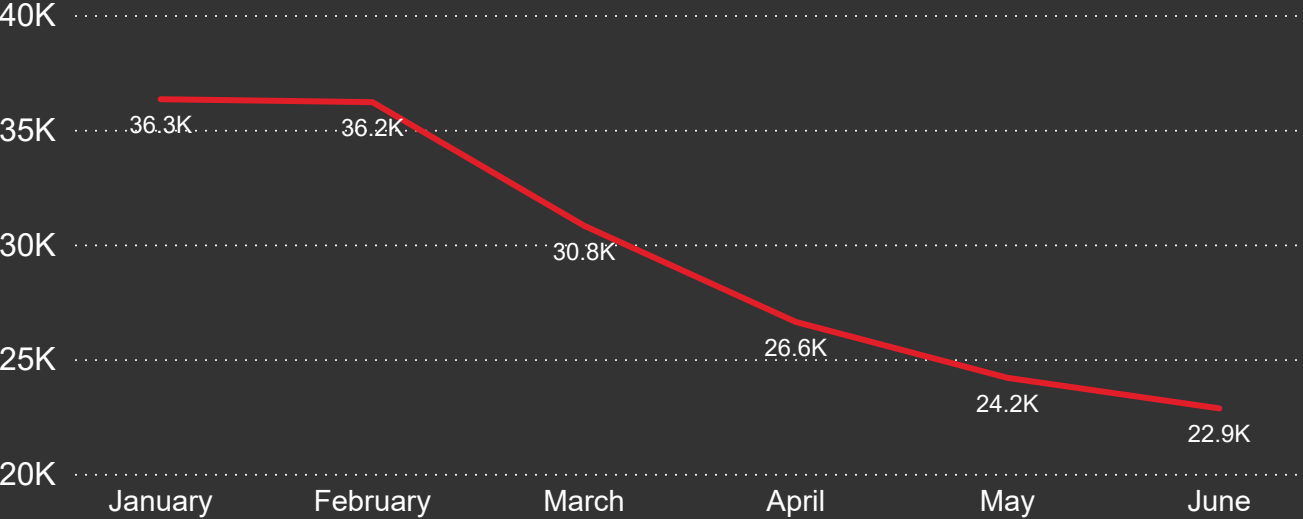
New Passengers VS Target



REPEAT PASSENGERS TREND



NEW PASSENGERS TREND



CITY

RPR(%)

PAR(%)

Surat	42.63%	57.37%
Lucknow	37.12%	62.88%
Indore	32.68%	67.32%
Vadodara	30.03%	69.97%
Visakhapatnam	28.61%	71.39%
Coimbatore	23.05%	76.95%
Kochi	22.40%	77.60%
Chandigarh	21.14%	78.86%
Jaipur	17.43%	82.57%
Mysore	11.23%	88.77%
Total	25.73%	74.27%

0.71

NEW VS RPEAT PASSENGERS TRIP
RATIO