

Years

2019

2020

Quarter

QTR 1

QTR 2

QTR 3

QTR 4

Store

Store 1

Store 2

Store 3

127.41M

Total Revenue

39.04K

Average Revenue

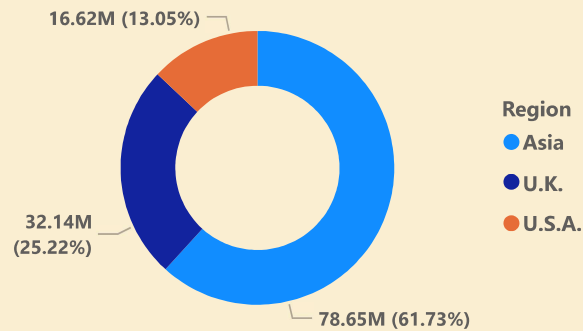
3264

Total Transaction

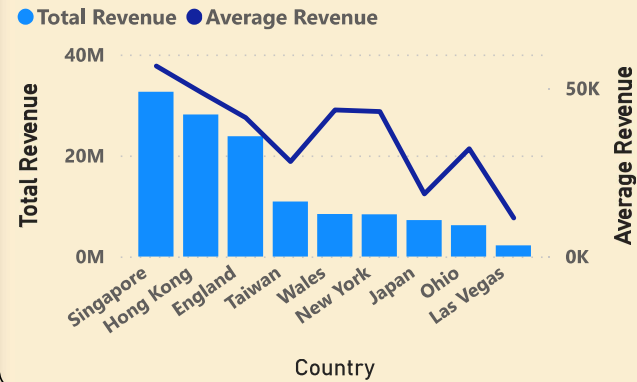
9

Number of Countries

Total Revenue by Region



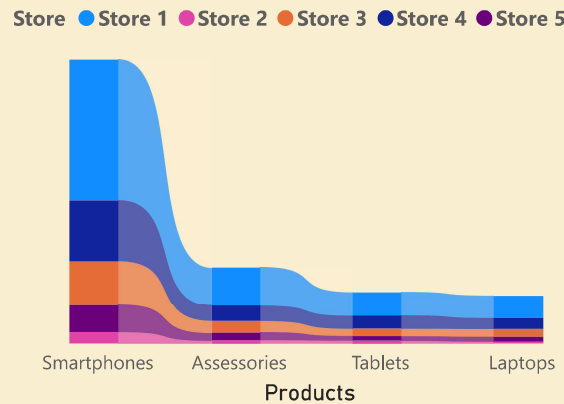
Total Revenue and Average Revenue by Country



Total Revenue by Store



Total Revenue by Products and Store



Sales Reps Total Transaction Total Revenue

Sales Reps	Total Transaction	Total Revenue
Aaron C.	192	21,63,330.71
Emma J.	192	22,00,990.77
Simon W.	192	31,12,132.04
Yui M.	192	32,06,644.79
Michelle L.	192	33,84,749.78
Edson L.	192	34,53,300.71
Toshiro T.	192	39,19,573.19
Winnie C.	192	56,32,002.98
George C.	192	61,47,842.04
Claire P.	192	69,30,946.28
Bryan K.	192	82,73,187.89
Total	3264	12,74,14,058.93

Total Revenue by Quarter

