



Overall



Vehicle Type



Revenue



Cancellation



Ratings

Date

7/1/2024



7/30/2024



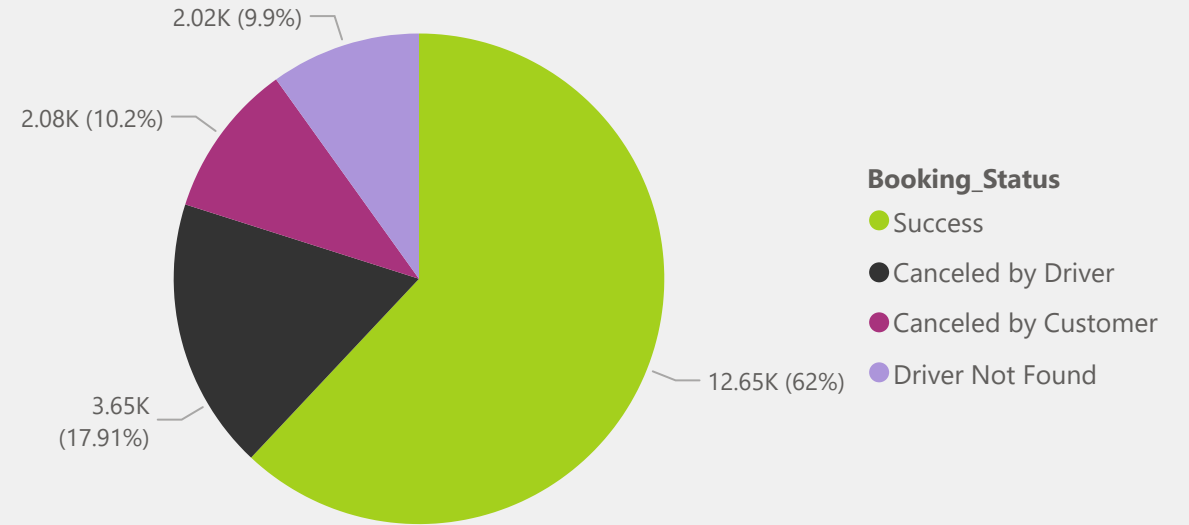
Total Bookings

20407

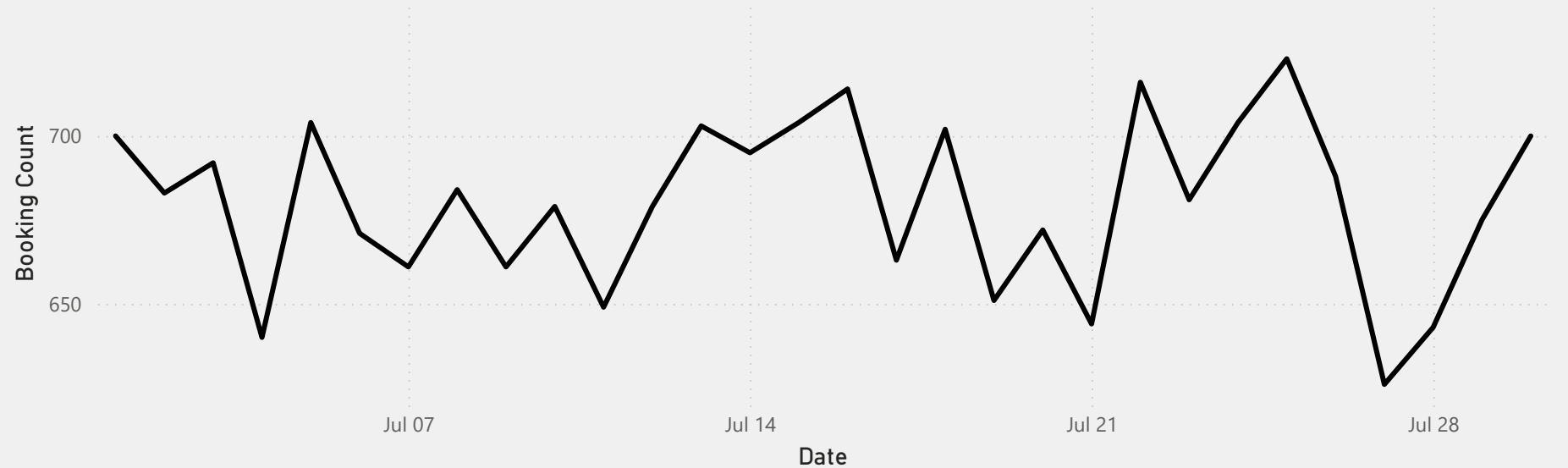
Total Booking Values

7M

Booking Status Breakdown



Ride Volume Over Time





Overall



Vehicle Type



Revenue



Cancellation



Ratings

7/1/2024



7/30/2024



Vehicle Type	Total Booking Value	Success Booking Value	Avg. Distance Travelled	Total Distance Travelled
 Prime Sedan	1.67M	1.06M	24.28	45K
 Prime SUV	1.58M	0.96M	25.07	45K
 Prime Plus	1.54M	0.93M	24.68	41K
 Mini	1.57M	0.97M	25.02	45K
 Auto	1.59M	0.99M	10.00	18K
 Bike	1.58M	0.99M	25.70	48K
 E-Bike	1.62M	0.99M	25.16	47K



Overall



Vehicle Type



Revenue

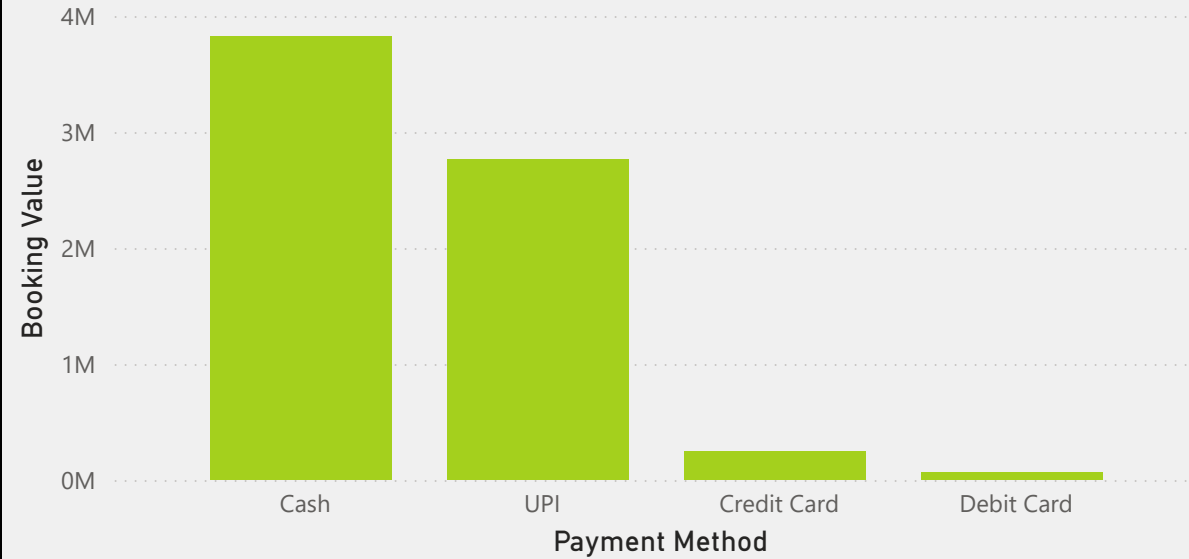


Cancellation



Ratings

Revenue by Payment Methods



Date

7/1/2024



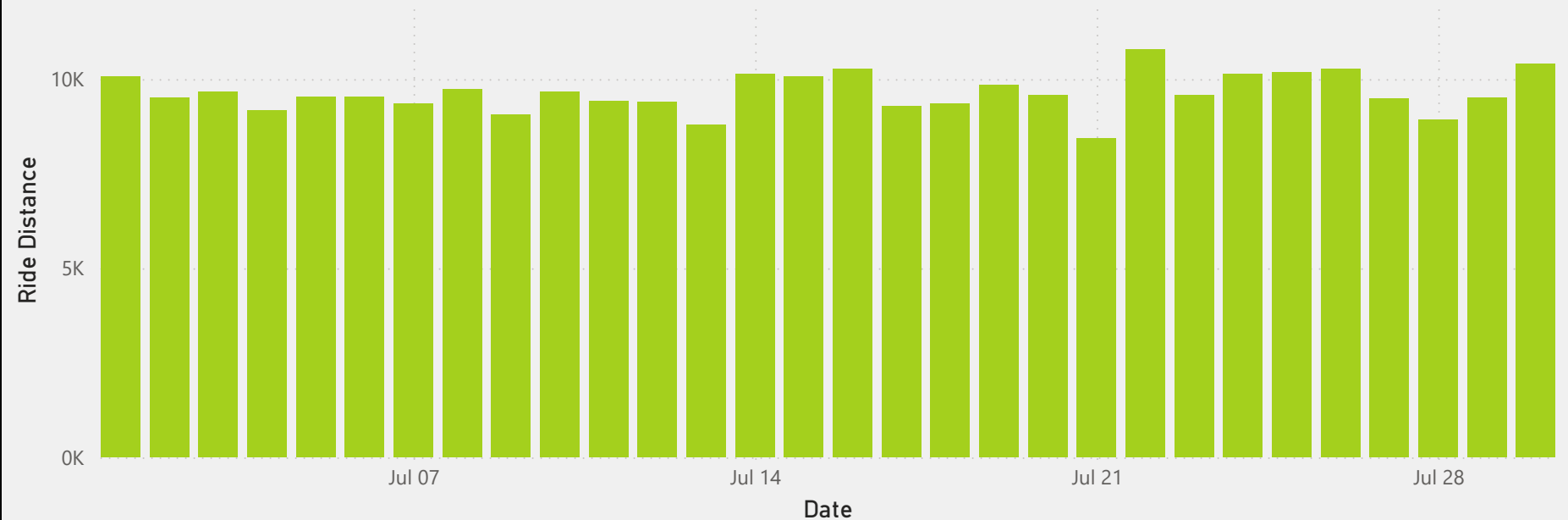
7/30/2024



Top 5 Customers

Customer_ID	Sum of Booking_Value
CID836942	3757
CID749265	3429
CID185837	3313
CID353074	3269
CID307511	3242
Total	17010

Revenue by Payment Methods





Overall



Vehicle Type



Revenue



Cancellation



Ratings

Date

7/1/2024



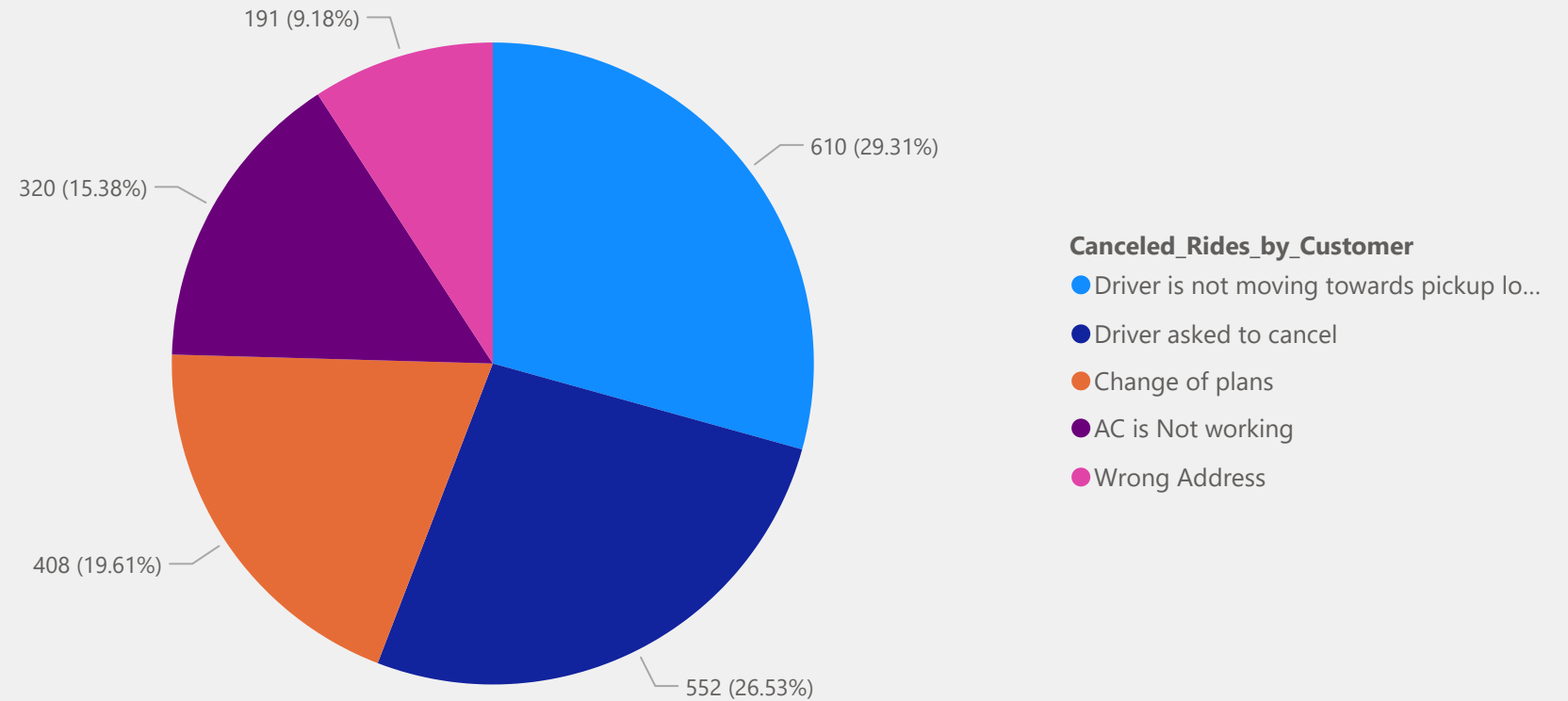
7/30/2024



Total Bookings

2081

Cancelled Rides by Customer





Overall



Vehicle Type



Revenue



Cancellation



Ratings

Date

7/1/2024



7/30/2024



### Driver Ratings

Prime Sedan	Prime SUV	Prime Plus	Mini	Auto	Bike	E-Bike
4.00	4.00	4.01	3.99	3.99	3.99	4.00

### Customer Rating

Prime Sedan	Prime SUV	Prime Plus	Mini	Auto	Bike	E-Bike
3.99	3.98	4.00	4.02	4.00	3.98	3.98