




E-commerce Sales Performance Dashboard

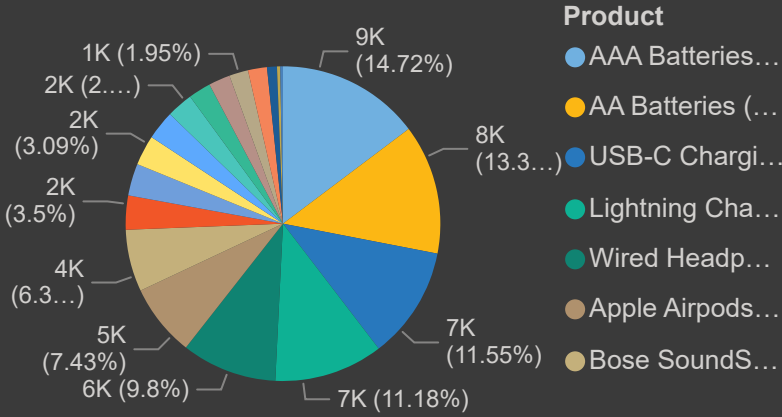
52.71K

Count of Order ID

Sum of Sales by City

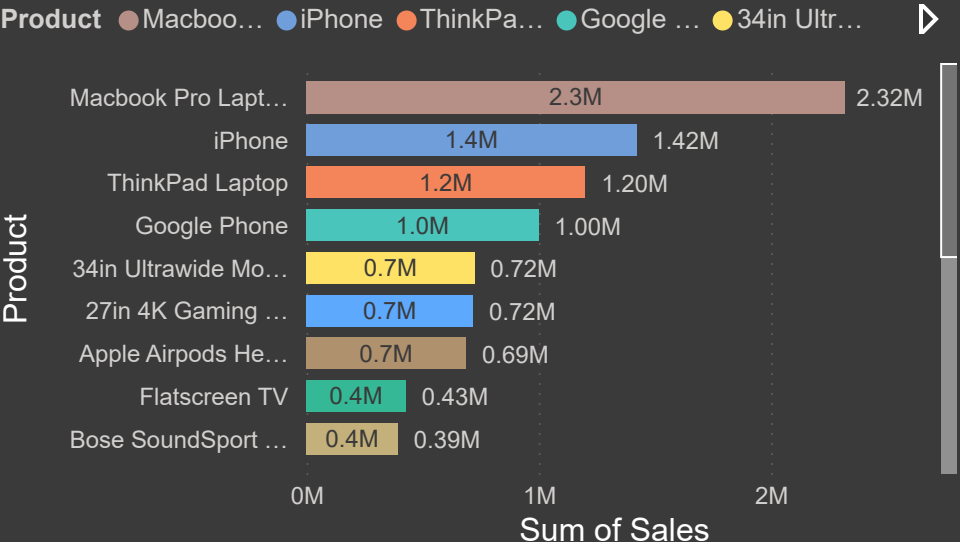


Sum of Quantity Ordered by Product

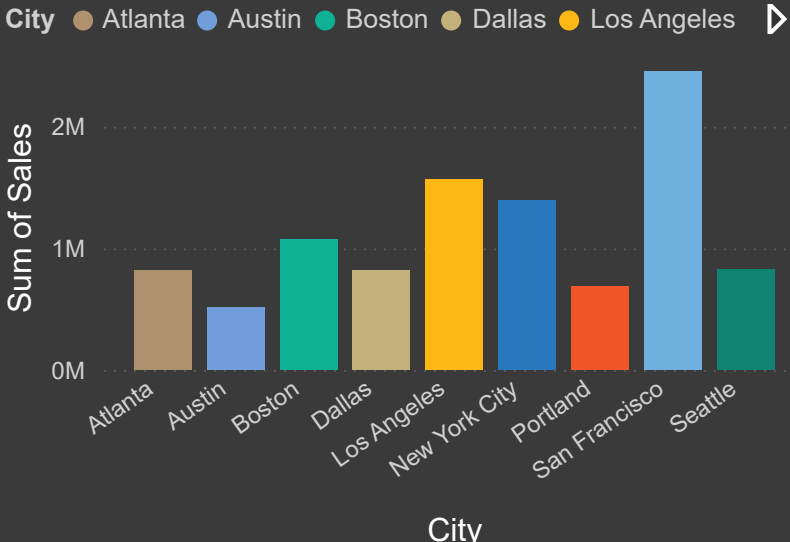


| | | |
|----------|--------------|--------------|
| 1 Month | 8,670.29 | Sum of Sales |
| 2 Month | 21,32,521.53 | Sum of Sales |
| 3 Month | 3,207.50 | Sum of Sales |
| 4 Month | 33,84,047.56 | Sum of Sales |
| 5 Month | 10,559.29 | Sum of Sales |
| 12 Month | 46,05,479.19 | Sum of Sales |

Sales by Product



Sales by City





| Product | Sum of Sales |
|----------------------------|---------------------|
| 20in Monitor | 30,687.21 |
| 27in 4K Gaming Monitor | 1,64,185.79 |
| 27in FHD Monitor | 80,094.66 |
| 34in Ultrawide Monitor | 1,78,595.30 |
| AA Batteries (4-pack) | 7,422.72 |
| AAA Batteries (4-pack) | 6,721.52 |
| Apple Airpods Headphones | 1,62,600.00 |
| Bose SoundSport Headphones | 95,090.49 |
| Flatscreen TV | 1,05,300.00 |
| Google Phone | 2,62,800.00 |
| iPhone | 3,22,000.00 |
| LG Dryer | 23,400.00 |
| LG Washing Machine | 31,800.00 |
| Lightning Charging Cable | 23,920.00 |
| Macbook Pro Laptop | 5,95,000.00 |
| ThinkPad Laptop | 2,70,997.29 |
| USB-C Charging Cable | 21,115.65 |
| Vareebadd Phone | 52,400.00 |
| Wired Headphones | 18,200.82 |
| Total | 24,52,331.45 |

| City | Sum of Sales |
|---------------|---------------------|
| San Francisco | 24,52,331.45 |
| Total | 24,52,331.45 |