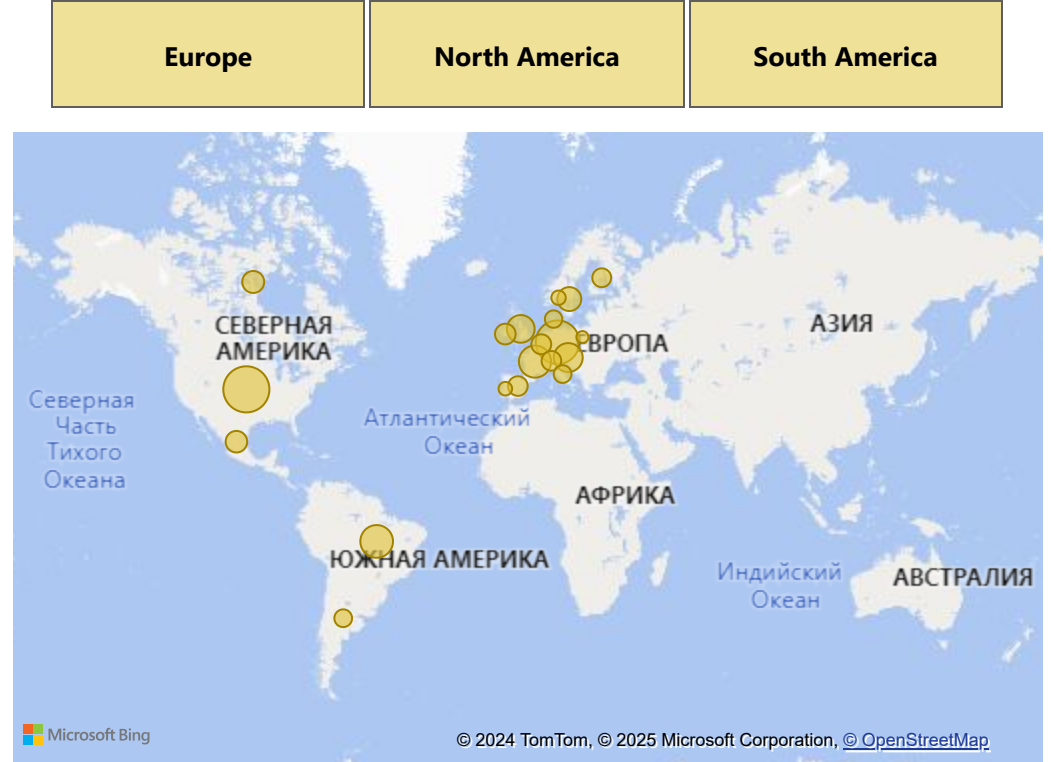
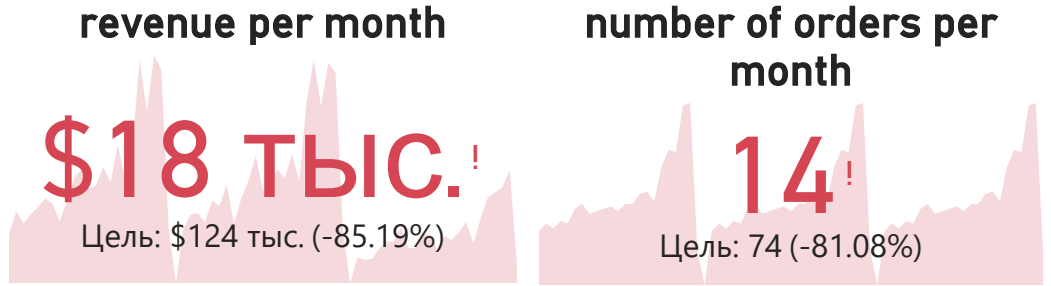
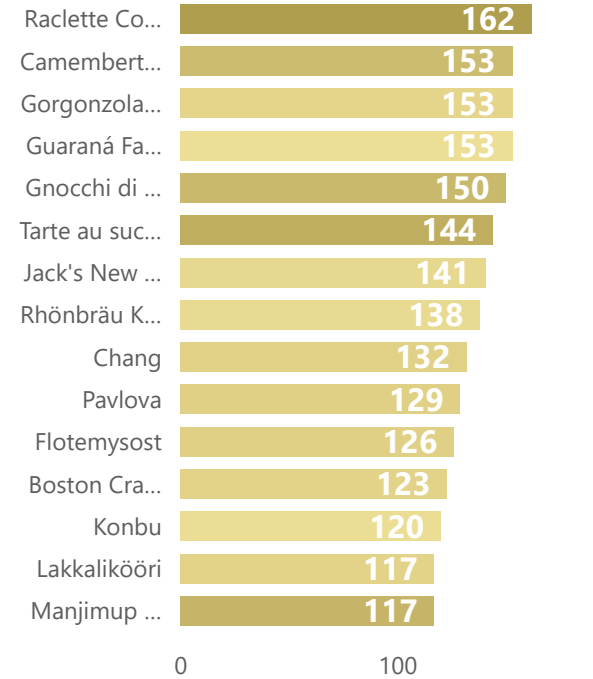


product_name	Order_Cases_Dist	Revenue
Raclette Courdavault	162	\$357 633,6
Camembert Pierrot	153	\$199 108,4
Gorgonzola Telino	153	\$72 821,8
Guaraná Fantástica	153	\$25 869,7
Gnocchi di nonna Alice	150	\$216 750,4
Tarte au sucre	144	\$272 628,4
Jack's New England Clam Chowder	141	\$53 407,9
Rhönbräu Klosterbier	138	\$45 253,1
Chang	132	\$94 285,2
Pavlova	129	\$96 984,7
Flotemysost	126	\$95 660,1
Boston Crab Meat	123	\$83 107,4
Konbu	120	\$26 626,3
Lakkalikööri	117	\$81 416,3
Manjimup Dried Apples	117	\$230 431,2
Outback Lager	117	\$63 386,2
Sir Rodney's Scotch	117	\$45 860,7

Год	Revenue	Cumulative_Revenue
1990	\$448 971,43	\$448 971,43
1991	\$1 348 289,81	\$1 797 261,24
1992	\$977 167,29	\$2 774 428,53
1993	\$452 161,05	\$3 226 589,58
1994	\$1 414 561,01	\$4 641 150,58
1995	\$969 629,76	\$5 610 780,34
1996	\$208 083,97	\$5 818 864,31
1997	\$617 085,20	\$6 435 949,52
1998	\$440 623,87	\$6 876 573,38
Всего	\$6 876 573,38	\$6 876 573,38





01.01.1991



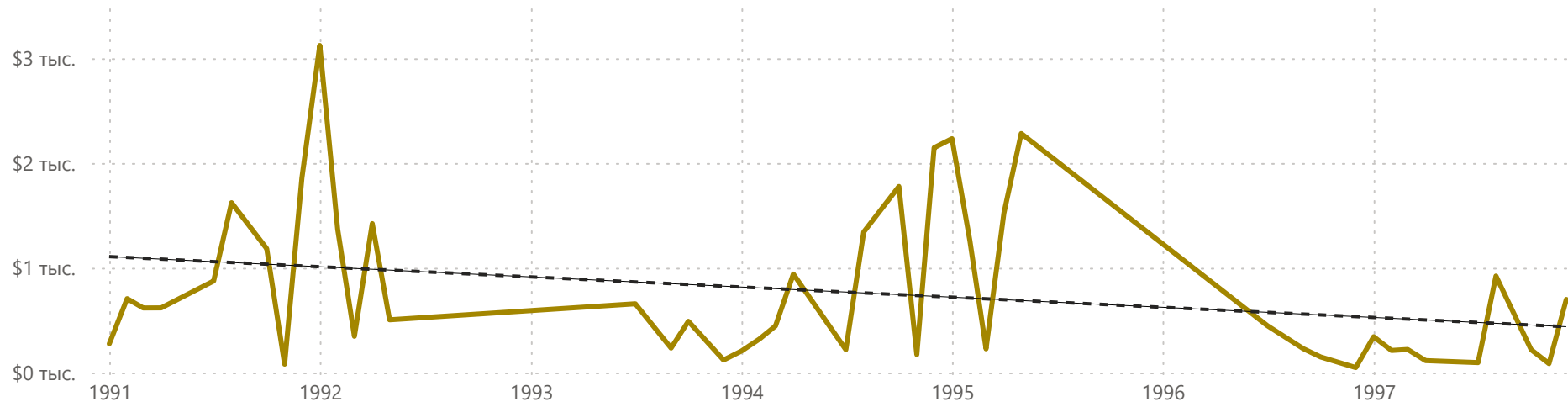
31.12.1997



product:

Chang

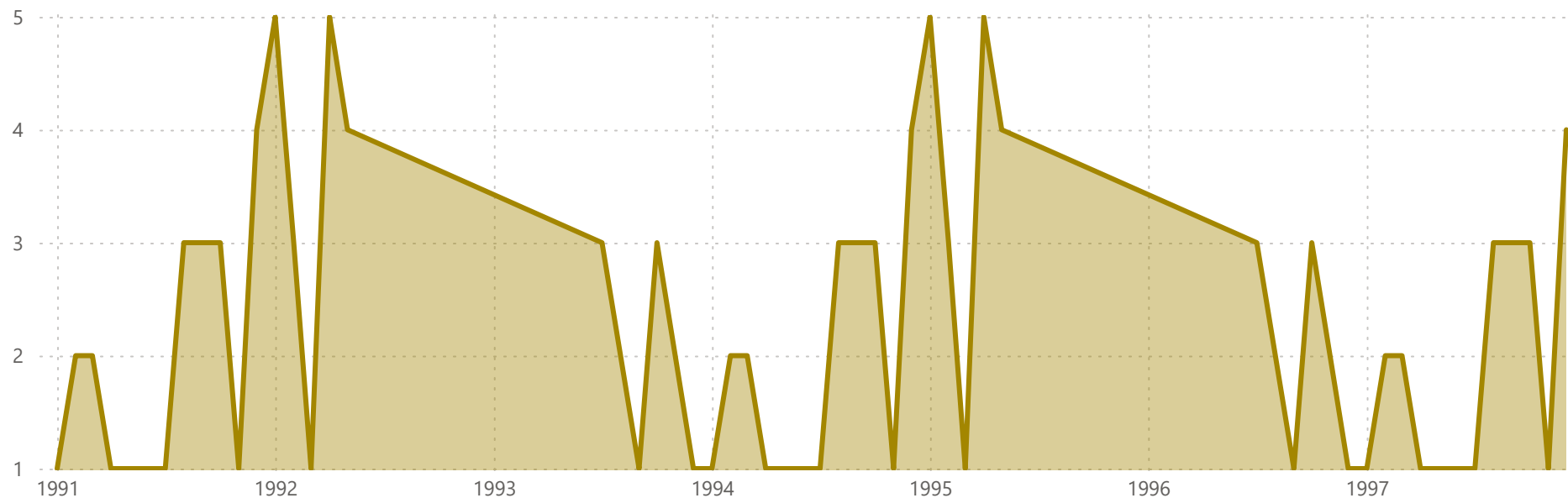
Monthly Profit



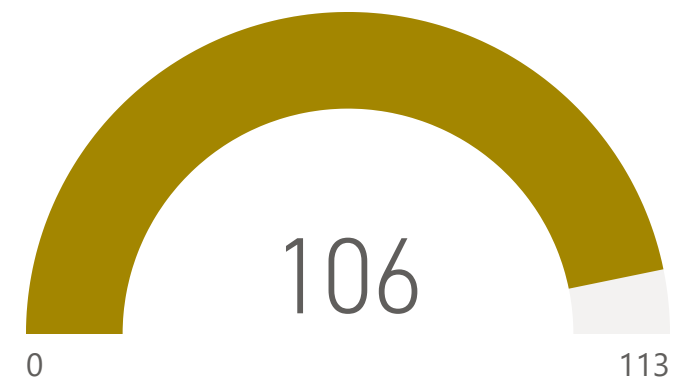
current month revenue vs revenue target



Monthly Orders



current month order vs order target





Beverages

Condiments

Confections

Dairy Products

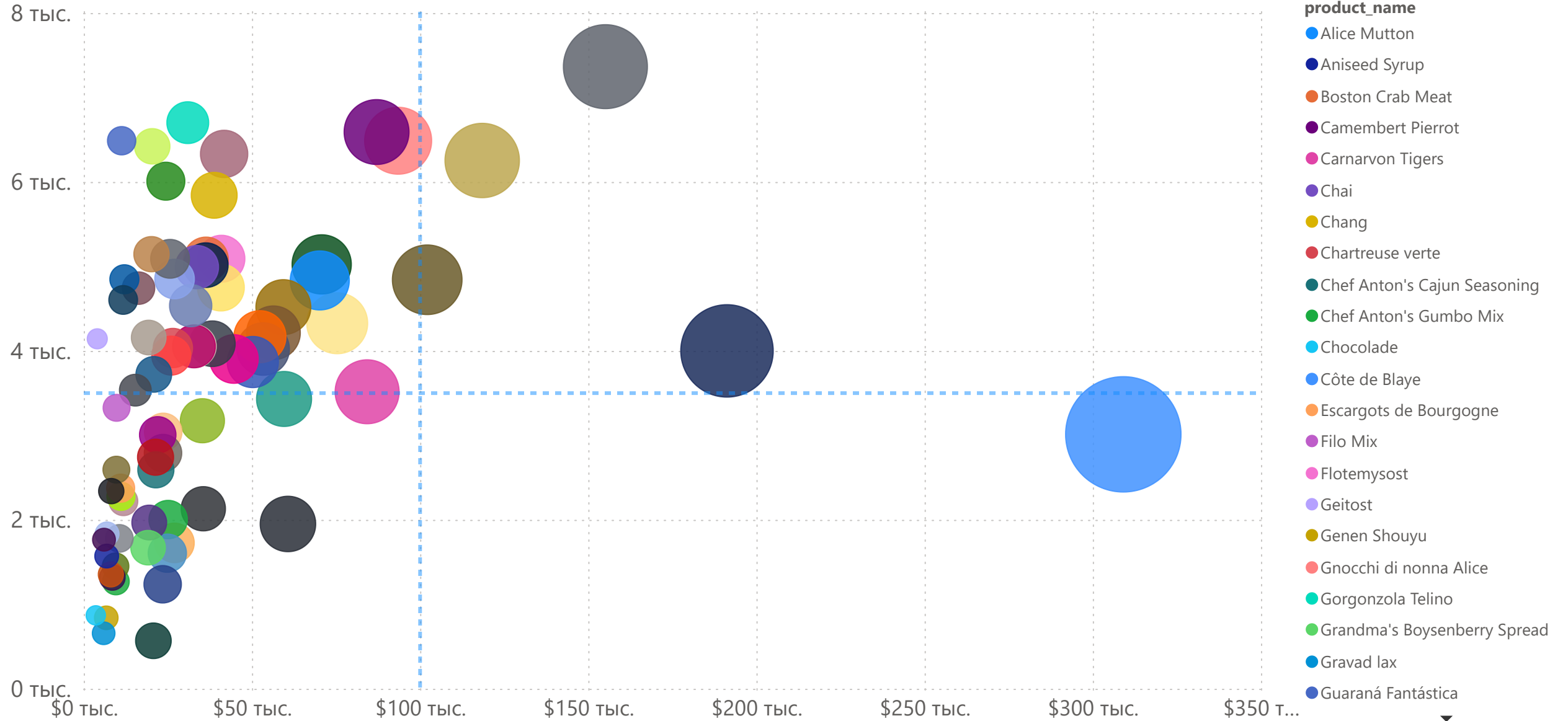
Grains/Cereals

Meat/Poultry

Produce

Seafood

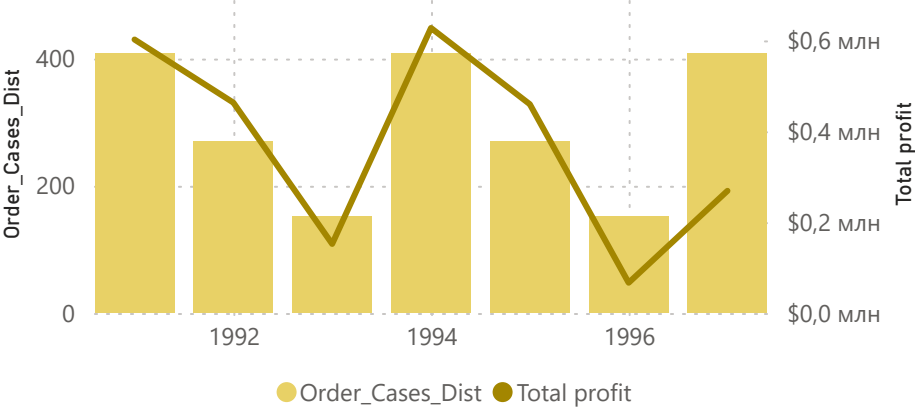
Total profit and quantity products by Products



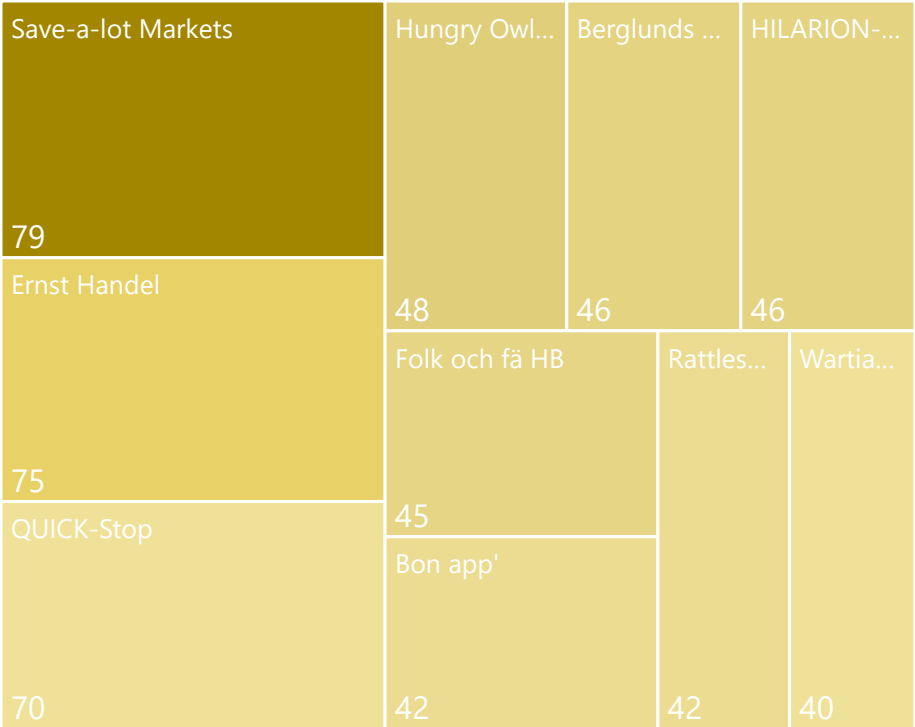


01.01.1991 31.12.1997

Order_Cases_Dist & Total profit by Year

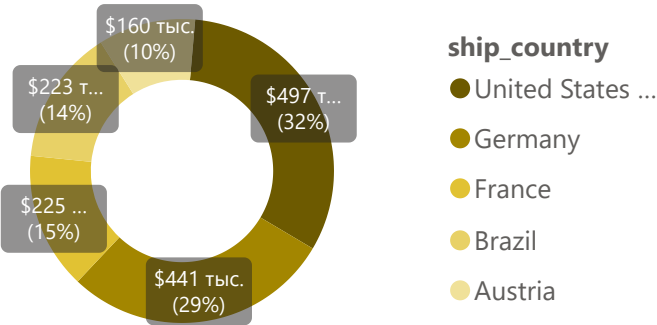


Order_Cases_Dist bycompany_name

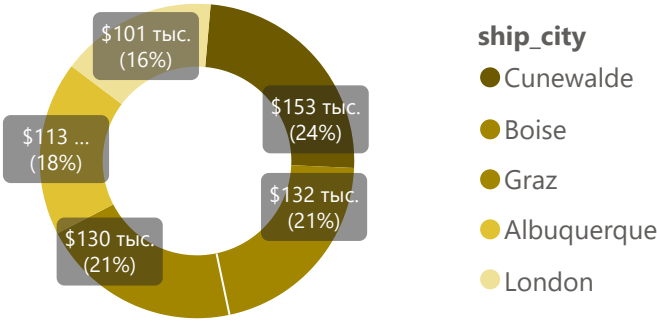


company_name	Order_Cases_Dist	Total profit
Wolski Zajazd	16	\$16 864,0
Wilman Kala	17	\$20 766,0
White Clover Markets	36	\$60 109,8
Wellington Importadora	22	\$22 556,7
Wartian Herkku	40	\$42 496,9
Vins et alcools Chevalier	12	\$5 641,9
Victuailles en stock	25	\$22 997,6
Vaffeljernet	28	\$28 489,3
Trail's Head Gourmet Provisioners	8	\$11 286,9
Tradição Hipermercados	14	\$18 308,0
Tortuga Restaurante	23	\$34 729,2
Toms Spezialitäten	16	\$7 766,3
The Cracker Box	8	\$15 759,9
The Big Cheese	10	\$17 169,4
Suprêmes délices	28	\$38 082,9
Split Rail Beer & Ale	20	\$19 307,7
Spécialités du monde	9	\$27 772,2
Simons bistro	19	\$20 900,7
Seven Seas Imports	23	\$32 334,9
Save-a-lot Markets	79	\$131 981,6
Santé Gourmet	14	\$26 576,3
Romero y tomillo	10	\$10 259,8
Richter Supermarkt	25	\$37 948,4
Ricardo Adocicados	27	\$28 570,9
Reggiani Caseifici	30	\$21 983,9
Rattlesnake Canyon Grocery	42	\$112 718,7
Rancho grande	12	\$25 319,2
QUICK-Stop	70	\$153 025,8
Queen Cozinha	33	\$42 708,3
Que Delícia	23	\$17 261,6
Princesa Isabel Vinhos	12	\$9 525,6
Piccolo und mehr	26	\$29 812,9
Pericles Comidas clásicas	14	\$14 690,9
Ottilies Käseladen	26	\$30 678,0
Bcero	2068	\$2 639 658,0

Top-5 Countries by Profit



Top-5 Cities by Profit



Top customer by profit

QUICK-Stop

Top customer by profit

\$153,03 тыс.

Top customer by profit

70



01.01.1991



31.12.1997



Beverages

Condiments

Confections

Dairy Products

Grains/Cereals

Meat/Poultry

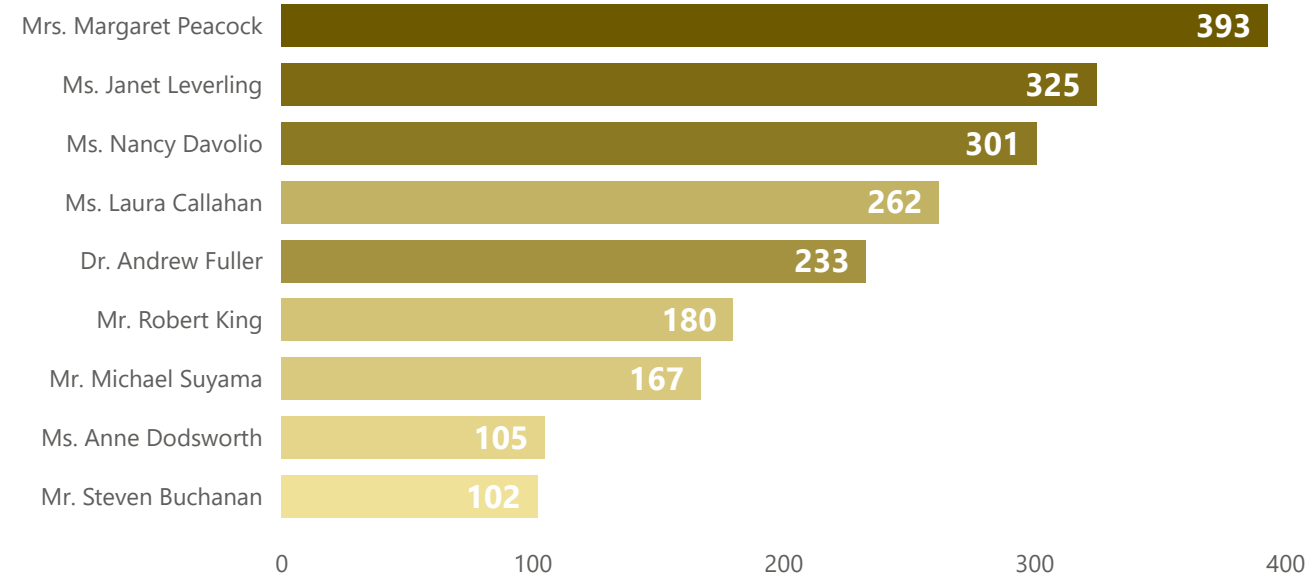
Produce



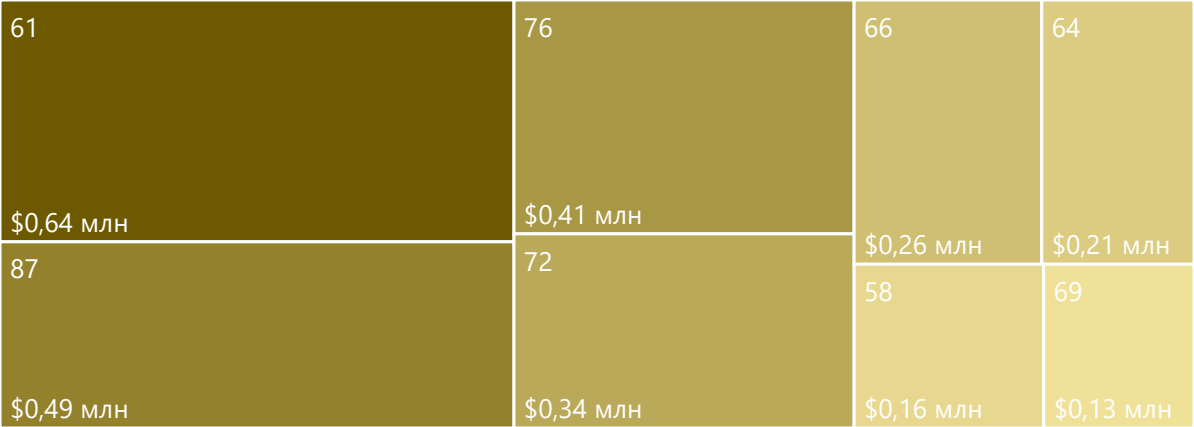
full_name	Order_Cases_Dist	Сумма quantity	Revenue	Total Cost	Total profit
Mrs. Margaret Peacock	393	46380	\$1 151 579,89	\$657 255,14	\$494 324,75
Ms. Janet Leverling	325	38386	\$1 002 952,72	\$552 768,71	\$450 184,02
Ms. Nancy Davolio	301	38075	\$914 382,35	\$503 539,38	\$410 842,97
Dr. Andrew Fuller	233	26997	\$743 491,85	\$402 379,23	\$341 112,62
Ms. Laura Callahan	262	27571	\$592 081,55	\$335 978,87	\$256 102,68
Mr. Robert King	180	19833	\$501 582,49	\$293 764,66	\$207 817,84
Mr. Michael Suyama	167	19307	\$430 789,38	\$239 023,28	\$191 766,10
Ms. Anne Dodsworth	105	11729	\$354 925,96	\$194 542,97	\$160 382,99
Mr. Steven Buchanan	102	13652	\$295 191,91	\$168 067,83	\$127 124,08
Bcero	2068	241930	\$5 986 978,09	\$3 347 320,04	\$2 639 658,05

Order_Cases_Dist byfull_name

Total profit \$0,13 млн \$0,49 млн



Total profit by Age



Total profit by Continent

